
# PENGENALAN KEPADA MEDAN ELEKTROMAGNET DAN KESIHATAN

Ng Kwan-Hoong, PhD, DABMP, AM Professor Department of Biomedical Imaging University of Malaya

A consultant expert of ICNIRP



SEMINAR KESEDARAN AWAM BERKAITAN MEDAN ELEKTROMAGNET (EMF) 27 JAN 2011, PUTRAJAYA



It is generally recognized that extremely low frequency electromagnetic fields ELF-EMF) are present in the environment as a result of the generation, transmission, distribution and use of electricity in modern society.

http://www.uh.edu/engines/nvcandwires.ipg



#### Living Dangerously Are everyday toxins making you sick?

Pat Thomas

When cancer strikes a greater than expected number of cases among people who work together or live within a certain geographic area, it is often difficult to find a common link, writes

#### ERIKA NIEDOWSKI.

SUNDAY 25 July 2004


MCRE than a hundred Long Island women living close to high-voltage power lines develop breast cancer. Sixteen children from a Nevada county are stricken with leukaemia. Fifteen employees of a Philadelphia chemical company are diagnosed with brain tumours.

Is it coincidence? Cause and effect? Too hard to tell? For scientists who study these so-called "clusters" of disease, the answers all too often are frustratingly vague.

"These situations are typically very challenging and unsatisfying to everyone involved," said Dr Michael J. Thun, head of epidemiologic research at the American Cancer Society.

"Because, first of all, the affected people are ill, so irrespective of what caused it, they're dealing with the disease. And, secondly, the head of circlefte contribute

### Cancer cluster links are often elusive



Hard to establish ... If a group of people living close to high-voltage power lines develop cancer, it doesn't necessarily mean that the power lines are the culprits.

dren with leukaemia in Woburn, Massachusetts. In the movie version of the book *Civil Action*. John Travolta played the crusading attorney who spent years trying to prove a link between the illnesses and contaminated well water. The case was settled out of court.

"It's really detective work," said Julie Buring, professor of epidemiology at the Harvard School of Public Health, who years ago investigated a handful of brain cancer cases that turned out to be linked to a chemical exposure. JIC

Cases are more likely to be part of a cluster, experts say, if they involve a single type of cancer, a rare type or one that isn't typically found in the age group in question. But, in science, hard and fast rules don't always apply.

"What I think helps keep the hypothesis open that there may be an association between work and cancer is what we call 'biologic plausibility." said Dr Melissa A. McDiarmid, director of the occupational health programme at the University of Mardand School of Medicine.

"Wearing spectacles frames with metallic parts can focus electromagnetic force from toasters, TVs, and bedside lamps into your eyes. This may cause retina damage."

October, 2003


#### Do sinners ave more fun? By Elizabeth Hurley


aire

#### marie claire HEALTH SPECIAL



Why do some areas have a much higher incidence of the disease? How much are electromagnetic fields, air pollution and products such as pesticides and plastics to blame? Stacie Stukin reports on the facts you need to know





What you want from men Men reveal The sexiest thing you can wear BREAST CANCER REPORT: ARE YOU AT RISK? Does my butt look big in this? Honest answers

25 Hair & makeup easy how-tos

FREE EYE SHADOW

(QUICK) SECRETS TO A SEXY BODY Women who only date rich/shorter/younger men...

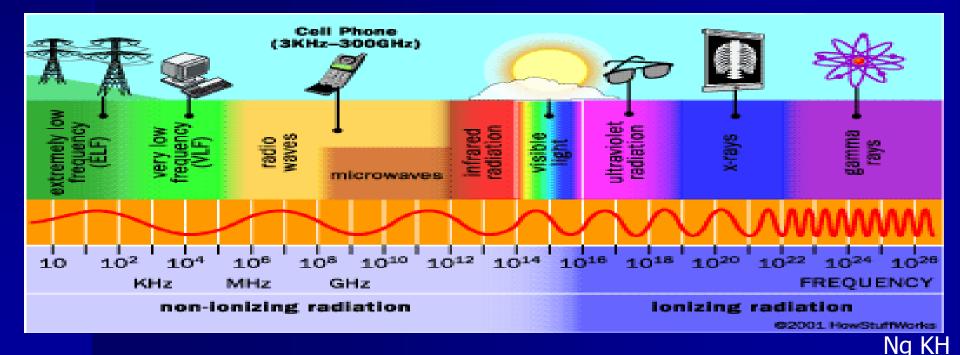


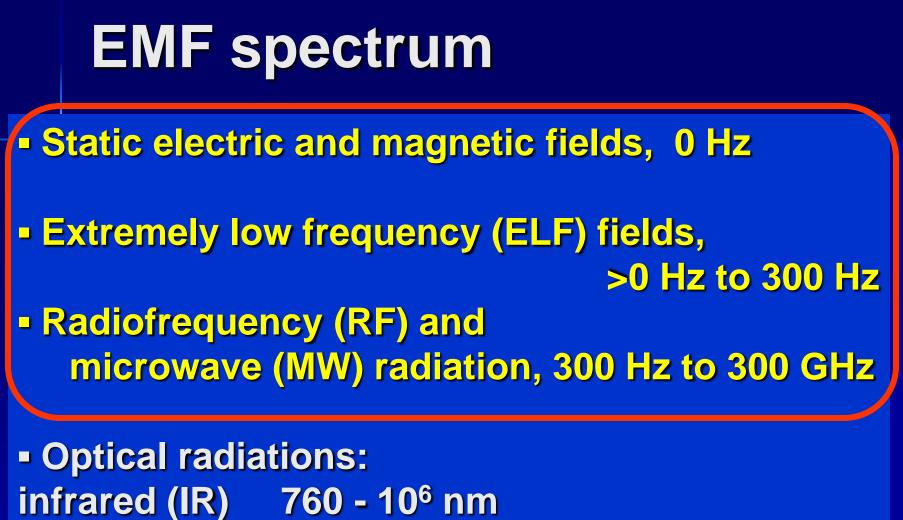
# **Electromagnetic Field (EMF)**

# Introduction

# What are extremely low frequency (ELF) fields?

The electromagnetic spectrum covers an enormous range of frequencies. Electric power (50 Hz in Malaysia) is in the extremely low frequency (ELF) range which includes frequencies below 300 Hz.





visible 400 - 760 nm ultraviolet (UV) 100 - 400 nm





# missions & Exposures iological Effects




# **Sources** Electromagnetic Fields



## **Sources** Electromagnetic Fields





LF

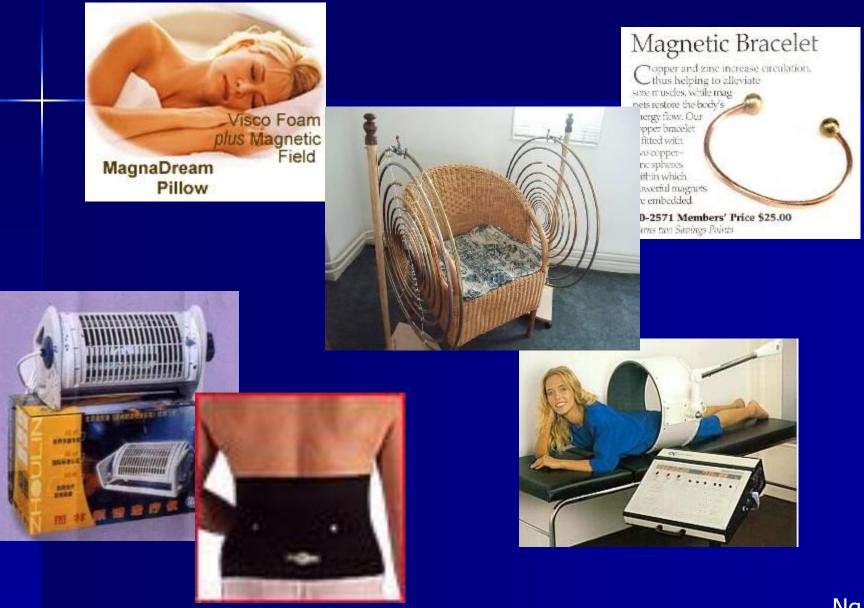




ELF

Static Ng KH

## **Unconventional** sources of NIR





# Emissions & Exposures Integrated and Effects



**Electric and Magnetic Fields Units** 

 Electric field strength: Volt per metre (Vm<sup>-1</sup>)

Magnetic field strength: Tesla (T)

Ng KH

Older unit:
 1 Tesla = 10,000 gauss
 (1 mgauss = 0.1 µT)





#### Fridge magnet 50,000 µT (50 Gauss)

Earth magnetic field 50 µT (0.5 Gauss)

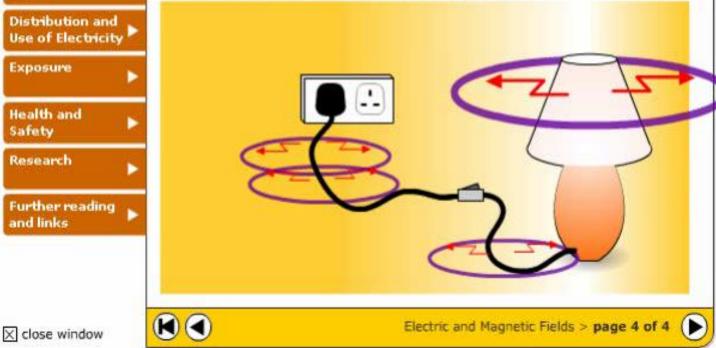
## **Alternating Electric and Magnetic Fields**

**EMFs** 




#### Alternating Electric and Magnetic Fields


Magnetic fields are created only when the electric current flows. Magnetic fields and electric fields then exist together. The greater the current the stronger the magnetic field. High voltages are used for the transmission and distribution of electricity whereas relatively low voltages are used in the home. The voltages are stable and remain the same but currents vary with power consumption.



#### **Courtesy of NRPB**

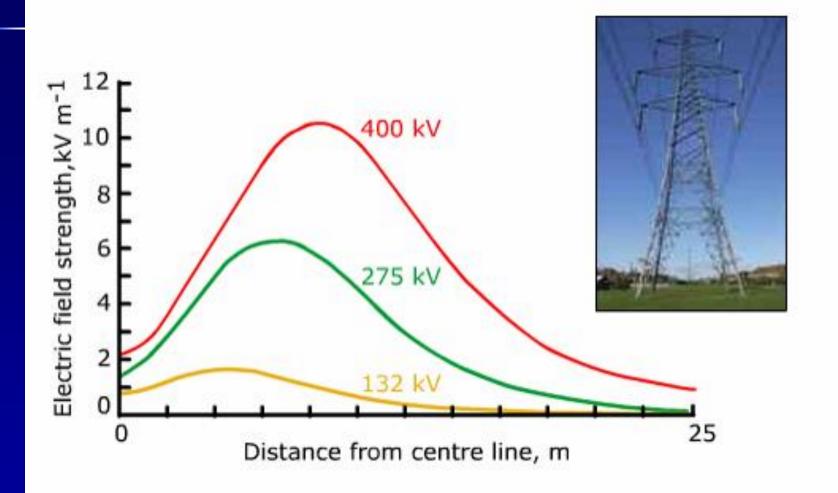
# Field lines produced by transmission lines






URL: ///www.emfs.info


## The Electric Field changes with distance from the centre line of the overhead power line











# We need exposure limits

Limits to exposures are set to avoid adverse effects on health arising from excessive exposures to EMFs.

The public needs to be protected.



### Guidelines for EMF Exposure International Commission on Non-Ionizing Radiation Protection (ICNIRP)

Exposure - 50/60 Hz	Electric Field	Magnetic Field
Occupational		
Whole working day	10 kV/m	500 µT( 5 G)
Short-term*	30 kV/m	5,000 µT( 50 G)
Limbs	-	25,000 µT (250 G)
General Public		
Up to 24 hours per day	5 kV/m	100 µT( 1 G)
Few hours per day	10 kV/m	1,000 µT( 10 G)

\*For electric fields of 10-30 kV/m, field strength (kV/m) multiplied by hours of exposure should not exceed 80 for the whole working day. Whole-body exposure to magnetic fields up to 2 hours per day should not exceed 5,000  $\mu$ T

Source: ICNIRP 1998



## International Guidelines on Exposure Limits

- International standards are based on scientific knowledge
- Limit values based on <u>conservative</u> reduction or safety factors from the threshold level for adverse health effects (÷10 for occupational limits)
- Reduction factor for the public is larger
  - (÷ 50) to allow for possibility of greater EMF sensitivity among different age groups such as children and elderly and exposure 24-7
- Allow for a lot of uncertainty



# Biological Effects Missions & Exposures



# What is **Biological Effect**

A biological effect occurs when a change can be measured in a biological system after the introduction of some type of stimuli.

ICNIRP Health Physics 74: 494-520, 1990

What is **Biological Effect** It could be: physiological, biochemical or behavioural changes induced in an organism, tissue or cell.

ICNIRP Health Physics 74: 494-520, 1990


# **Adverse Health Effect**

However, the observation of a biological effect, in and of itself, does not necessarily suggest the existence of a biological hazard.

A biological effect only becomes a safety hazard when it "causes detectable impairment of the health of the individual or of his or her offspring"

ICNIRP Health Physics 74: 494-520, 1990

# **Biological Effects**





#### Biological Effect :

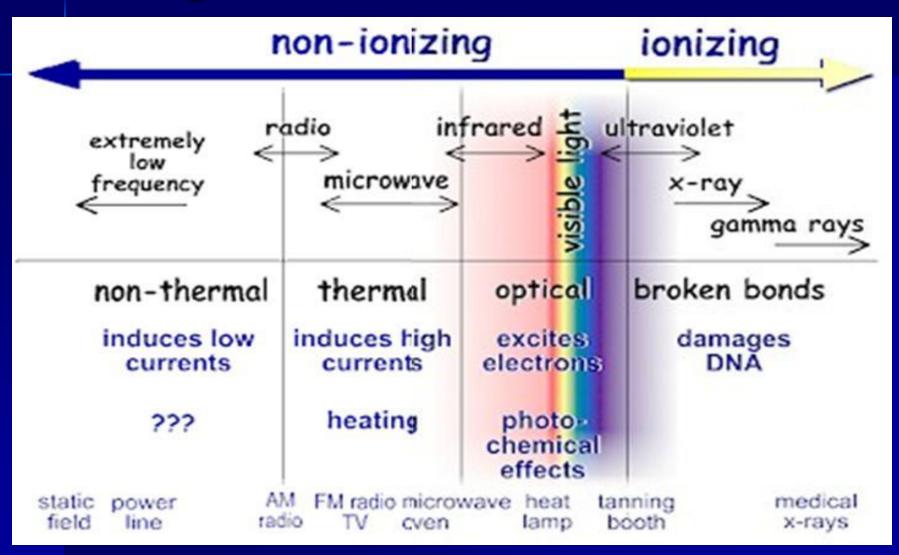
Contraction and dilation of pupil

Physiological Response to light



Adverse Health **Effect:** Cataract Caused by excessive exposure to UV

# **Biological Effects of NIR**



www.epa.gov/docs/rpdweb00/

## Very important to understand:

## Biological effect does not necessarily lead to health effect (Disease or injury)

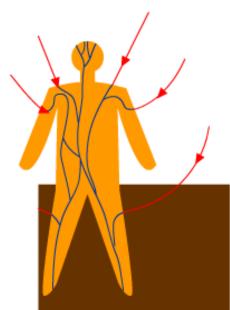


Sources Emissions & Exposures Biological Effects Interaction Mechanisms



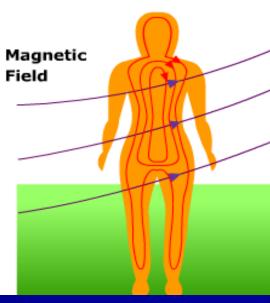
# **ELF electric fields**

- Induce an electric charge that varies continuously and regularly in time on the surface of exposed humans
- In turn, this constant flow of surface charge will give rise to oscillating internal electric fields and currents
- However, these effects depend on frequency and are very small for ELF range
- Typically, induced electric field are more than one million times weaker than the external field



# **ELF magnetic fields**

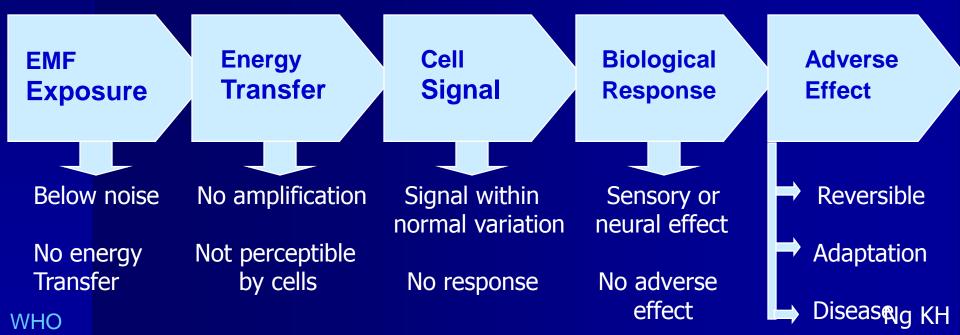
- Oscillating magnetic fields can also induce electric fields and currents, but mostly in the superficial tissues
- These effects are also dependent on frequency and are small for ELF
- In contrast, the transient magnetic fields that are produced during switching can induce strong electric fields and currents, but only for very short time periods



### **Theoretical Principles**

 For electric or magnetic fields to cause health effects they must first interact with biological molecules or structures and induce a change by transferring energy

 Then, this must generate a signal that can be sensed and Amplified by cells to produce a subsequent response of The organism... that may be harmful or not



How do scientists study possible health effects of EMF radiation on people?

Possible health effects of exposure to EMF radiation studied for over 50 years. Several different types of study have been carried out.

## Research

- Epidemiological studies, health of users vs. non-users - exposure rate among 'cases' vs. 'controls'
- Experimental biology, animal studies long term exposure
- Cell studies short term exposure, but aimed at uncovering a 'mechanism of interaction'
- Volunteer studies memory, reaction rates
- Dosimetry measurement of radiation

# **Epidemiology**

Epidemiological studies are longterm observational studies that look at the relationships between exposures to agents (such as chemicals and radiation) and health outcomes in the exposed group of people.








### **Association and Causation**

In epidemiology, a positive "association" between an exposure (such as EMF) and a disease is <u>not necessarily</u> proof that the exposure *caused* the disease.

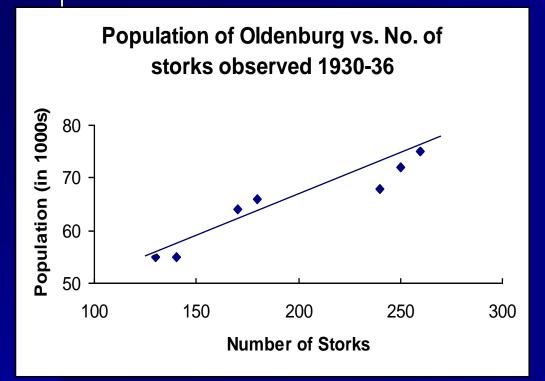
However, the more often the exposure and disease occur together, the stronger the association, and the stronger the suspicion that the exposure increases the risk of the disease.



Suppose we determine that an exposure is associated with disease.

How do we know if the observed association reflects a causal relationship?

### Strong association (statistical significance) but leads to fallacy





# **Animal Studies**

Short and long term animal studies have been carried out to investigate whether EMF affects risk of developing cancer, learning and other biological end points.



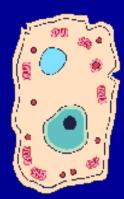


# **Cellular Studies**

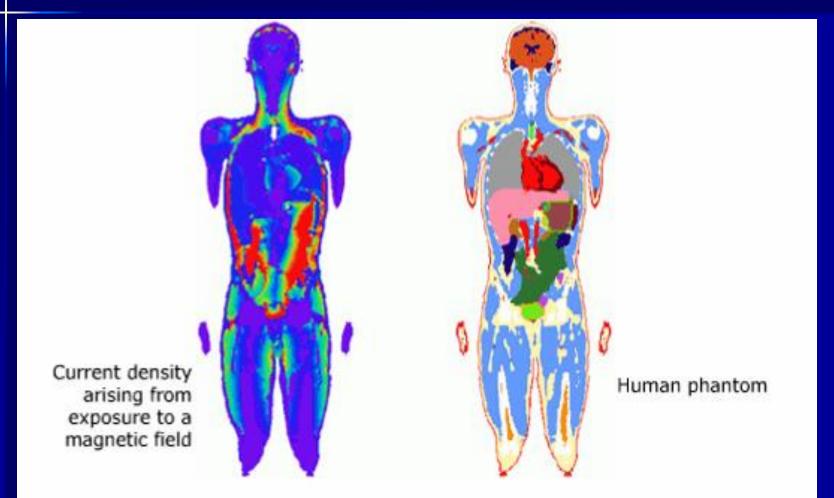
Cellular studies look at the effects of EMF on isolated cell or tissue culture.

Investigate whether EMF radiation might influence the progression of cancer, inhibit physiological function, or affect the way cells send signal to each other.





# **Theoretical Modelling**







# **Research on biological effects** of EMF Nervous systems Cardiovascular systems Endocrine and immune systems Reproduction and development Genetics Cancer Auditory perception Ocular effects

# What are the findings of recent reviews from some of these international organizations?





 Scientific evidence till today does not suggest adverse health hazards below guidelines/ exposure limits

Need for further research

### **Controversy on Power Lines and Leukemia** NRPB Statement by Sir Richard Doll 2001

It concludes that, "based on the many epidemiological studies of adults exposed to EMF at home or at work, there is no reason to believe that EMF exposure plays any role in adult leukaemia or brain cancer".

### **Controversy on Power Lines and Leukemia** NRPB Statement by Sir Richard Doll 2001

There is "some evidence that prolonged exposure to higher levels of power frequency magnetic fields is associated with a small risk of leukaemia in children ... the scientific evidence is inconclusive and is not strong enough to justify any firm conclusion that such fields cause leukaemia in children".



#### The Controversy Over Electromagnetic Fields and Possible Adverse Health Effects

#### Sources

There is a general perception amongst many in the community that there are health risks resulting from exposure to electromagnetic fields (EMF) from power lines. All alternative clearing the second power lines. All alternative clearing the se

tric and magnetic (sometimes, incc radiation). The e age (which can t which electricity magnetic field is to the amount of The direction of t magnetic field, d at 50 Hz).

These fields ema tricity to our hom ity in the home. I alleged link betw particular, and ar cer. These conce in the media in w are emphasized, involved.

Electric fields ca of magnetic field very expensive. I magnetic fields ti of their design, n field. The easies fields is to increa ticularly for fields

Power lines inclu large steel tower concrete or woor

Transmission linand strong magn weak electric fiel fields.

#### Health Effects?

Human studies have consistently shown that there is no evidence that prolonged exposure to weak electric fields (such as those found in the home or in most workplaces), results in adverse health of-



#### HEALTH EFFECTS AND EXPOSURE GUIDELINES RELATED TO EXTREMELY LOW FREQUENCY ELECTRIC AND MAGNETIC FIELDS -AN OVERVIEW

Prepared by

The ELF Working Group

of

The Federal-Provincial-Territorial Radiation Protection Committee - Canada

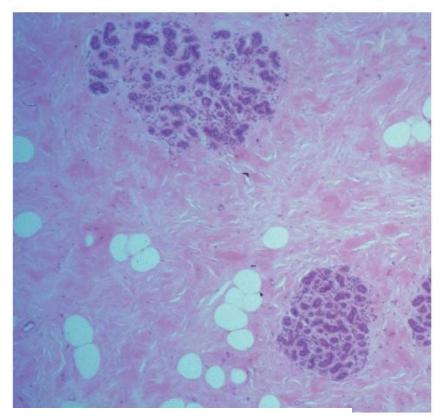
January 2005



Ng KH

### Power Frequency Electromagnetic Fields, Melatonin and the Risk of Breast Cancer

Report of an independent Advisory Group on Non-ionising Radiation

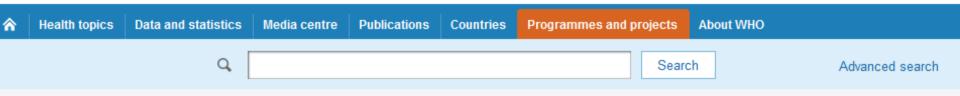


Documents of the Health Protection Agency Series B: Radiation, Chemical and Environmental Hazards February 2006

## http://www.who.int/peh-emf/en/

جربي 中文 | English | Français | Русский | Español





#### Electromagnetic fields (EMF)

-		_				
	ΝЛ	L	н	0	00	<u>-</u>
	IV I			υ		e

EMF Project

Research

Standards

Meetings

EMF publications & information resources

About electromagnetic fields

#### **Electromagnetic fields**



#### Quick links

- About us
- Publications
- 🛃 Contact us

Electromagnetic fields of all frequencies represent one of the most common and fastest growing environmental influences, about which anxiety and speculation are spreading. All populations are now exposed to varying degrees of EMF, and the levels will continue to increase as technology advances.

As part of its Charter to protect public health and in response to public concern, the World Health Organization (WHO) established the International EMF Project in 1996 to assess the scientific evidence of possible health effects of EMF in the frequency range from 0 to 300 GHz.

Participating countries & entities in EMF Project





# **WHO Recommendations**

All reviews conducted so far have indicated that exposures below the limits recommended in the ICNIRP (1998) EMF guidelines, covering 0-300 GHz, do not produce any known adverse health effect. More research is needed.



# **WHO Recommendations**

 Adopt mandatory health-based EMF exposure limits to protect public health

 Adopt, as needed, voluntary precautionary measures that reduce unnecessary EMF exposure to address public concern

WHO Fact Sheets 193, 205, 263