

	2008	2009	2010
Structure	3,556	5,067	7,249
Motor	1,053	1,155	2,759
Motor	1,053	1,155	2,759

Structure Fire in Malaysia Source: Operation Div. FRDM						
NO	PREMIS	2007	2008	2009	-22 July 2	
l	Factory	307	333	402		
2	Office	96	86	193		
3	Residential	1,863	1,908	2,885		
	Squatters	75	65	69		
4	Shop	396	498	627		
5	School	54	48	89		
6	Shopping Complex	10	11	31		
7	Store	221	192	264		
8	Place of Assembly	30	23	27		
9	Hospital / Clinic	6	9	31		
0	Hotel/Boarding	49	48	63		
3	Others	340	335	386		
	TOTAL	3,447	3,556	5,067		

What is Fire Investigation?

 Fire Investigation is the process of determining the cause, origin and circumstance of fire (Fire Services Act 1988).

NATIONAL

- Fire investigation is one of the most difficult of the forensic sciences to practice. Unlike most forensic disciplines, even the basic question of whether a crime has been committed is normally not obvious.
- During a fire investigation, an entire process must be undertaken just to determine if the case involves <u>arson</u> or not. The difficulty of determining whether arson has occurred arises because fire often destroys the key <u>evidence</u> of its origin.
- One of the challenging aspects of fire investigation is the <u>multi-disciplinary</u> (including construction, electricity, human behavior, vehicles etc).

Fire Investigation in Malaysia



- Fire Investigation in FRDM was form in 2003 with 144 officers . The officers have been attended course in Japan, USA, UK & Australia.
- In 2008, the role of fire Investigation become important, it form one division called Fire Investigation Div. with 460 Officers.
- Members of IAAI (International Arson Association Investigation).
- K-9 unit.
- 9 Fire Investigation Laboratories with 8 type analysis equipments.

Equipments at Fire Investigation Lab

- Polimer
 - Thermal Gravimetry Analyzer (TGA),
 - Thermomechanical Analyzer (TMA)
 - Differential Scanning Caloimetry (DSC),
- Organic Compound
 - High Performance liquid chromatography (HPLC),
 - Automatic Thermal Desorption Gas chromatography and Mass Spectometer (ATD-GCMS)
- Inorganic Compound
 - Fourier Transform Infra-Red Spectroscopy (FTIR),
 - Inductively Coupled Plasma Optical Emission Spectrometry (ICP-OES),
 - Ultra Violet Spectrophotometry (UV-VIS).



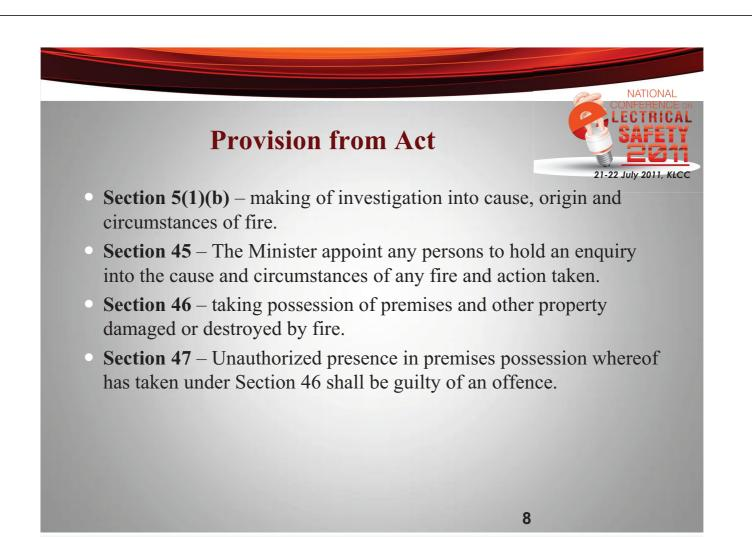


NATIONAL

The Purpose of Fire Investigation



- 1. To determine the cause, origin and circumstance of fire systematically and scientifically.
- 2. To prepare the investigation paper for Incendiary Fire.
- 3. To evaluate the effectiveness of operation tactic, fire prevention and enforcement of fire safety.
- 4. To determine the effectiveness of Fire Safety Installation at premises.
- 5. To purpose any standard of fire safety installation to Malaysia Standard.
- 6. To purpose effectiveness of fire safety campaign to public.
- 7. To advice the manufacture of electrical equipment or others manufacture about fire safety.



Provision from Act

NATIONAL

21-22 July 2011, KLCC

NATIONAL

21-22 July 2011, KLCC

9

- Section 38 Power of entry.
- Section 39 Restriction on disclosure of information.
- Section 40 Power to arrest without warrant person found committing an offence under section 47.
- Section 41 power of investigation.
- Section 42 power to require attendance of witnesses
- Section 43 Examination of witnesses.

Provision from Penal Code (Act 574)

 Section 435 – Mischief by fire or explosive with intent to cause <u>damage to</u> <u>amount RM50.00</u>. Whoever commits mischief by fire or any explosive substance, intending to cause, damage to any property to the amount of RM50.00 or upwards.

shall be punished with imprisonment for a term which may extend to 7 years and shall also be liable to fine.

Section 436 – Mischief by fire or explosive with <u>intent to destroy a house</u> etc.

Whoever commits mischief by fire or any explosive substance, intending to cause, or knowing it to be likely that he will thereby cause, the destruction of any building which is ordinary used as; a place of worship, or for the administration of justice, or for the transaction of public affairs, or for education, or art, or for public use, or Ornament, or as a human dwelling, or as a place for the custody of property.

shall be punished with imprisonment for a term which may extend to 20 years and shall also be liable to fine. **10**

Provision from Penal Code (Act 574)



NATIONAL

• Section 438 – Punishment for the mischief described in the last section when committed by fire or any explosive substance.

Whoever commits mischief by fire or any explosive substance, intending to cause, or knowing it to be likely that he will thereby cause, the destruction of any building which is ordinary used as:-

shall be punished with imprisonment for a term which may extend to 20 years and shall also be liable to fine.

Procedure Protocol

Using international

- ♦ Guide Fire and Explosion Investigation NFPA 921.
- Fire and Arson Scene
 Evidence: A Guide for
 Public Safety Personnel by
 U.S. Department of
 Justice.
- ♦ Professional guide
- ♦ Standard -Standard



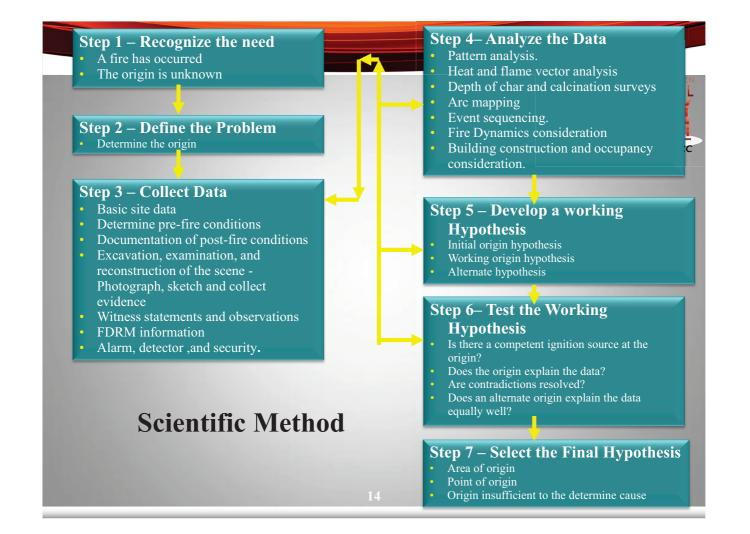
The scientific Method



<u>Scientific Method</u> is systematic pursuit of knowledge involving the recognition and formulation of a problem, the collection of data through observation and experiment, and the formulation and testing of a hypothesis (NFPA 921).

Systematic Approach is that of the scientific method, which is used in the physical science.







The Science and "ART" of Fire Investigation

The investigator must apply the concept of :

Scientific research is based on a methodology which firstly makes a full review of the scientific literature, then the research work is conducted in carefully controlled tests and then the results are scientifically scrutinized .

Art is about creativity and fire investigators are not at fire scene to ponder creativity but are there to physically find and interpret the evidence which will indicate the cause of the fire.

NATIONAL ONFERENCE O ECTRICAL

21-22 July 2011, KLCC

AFETY Dort

<section-header><section-header><section-header><section-header><section-header><section-header><section-header><section-header><section-header><list-item><list-item><list-item><section-header><section-header>

Point of Origin	 the exact physical location where a heat source and a fuel come in contact with each other and a fire begins.
Source of Ignition	
Cause of Fire	 The circumstance, conditions, or agencies that brings together a fuel, ignition source, and oxidizer (such as air and oxygen) resulting in a fire. Fire cause be classified as Accidental, Incendiary, or <lu>Natural.</lu>

ECTRICA Source of Ignition 21-22 July 2011, KLCC **Primary Ignitors** Others 1 Matches/Lighter 8 Glowing fire (smoking, mosquito coil etc) 2 Torches/Candles 9 Fire Cracker **Secondary Sources** 10 Lightning 3 Hot Object/Hot Surfaces 11 Spontaneous Combustion – self heating 4 Friction 12 Explosion 5 **Chemical Reaction** The Role of Service & Appliances in Starting **Fires**

NATIONAL

- 6 Gas Appliances
- 7 Electricity (Spark, Arc, Overload, over heating)

	NATIONAL CONFERENCE ON LECTRICAL SAFETY 2011, KLCC
Accidental	• An unplanned event that interrupts an activity and sometimes causes injury or damage or a chance occurrence arising from unknown causes; an <u>unexpected</u> happening due to <u>careless, ignorance, and the like</u>
Incendiary	• A fire that is <u>intentionally</u> ignited under circumstances in which the person knows that the fire should not be ignited.
Arson	 The crime of <u>maliciously</u> and intentionally, or <u>recklessly</u>, starting a fire.

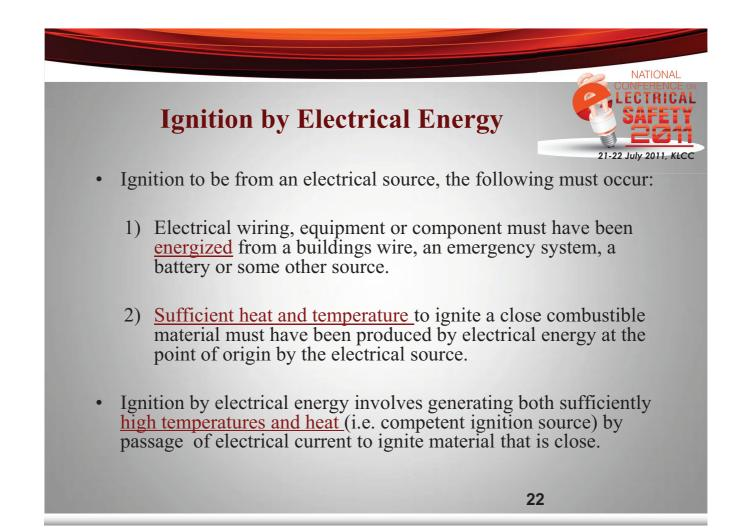
Electrical Fire !



21

ELECTRICAL FIRE: A fire directly caused by the <u>flow of</u> <u>electric current or by static electricity</u>, if it is not due to normal, purposive heating produced by an electrical device.

Latter types of fires should be categorized as 'accidental contact of combustibles with a <u>heat source</u>.'



Ignition by Electrical Energy

NATIONAL ONFERENCE ECTRIC

21-22 July 2011, KLCC

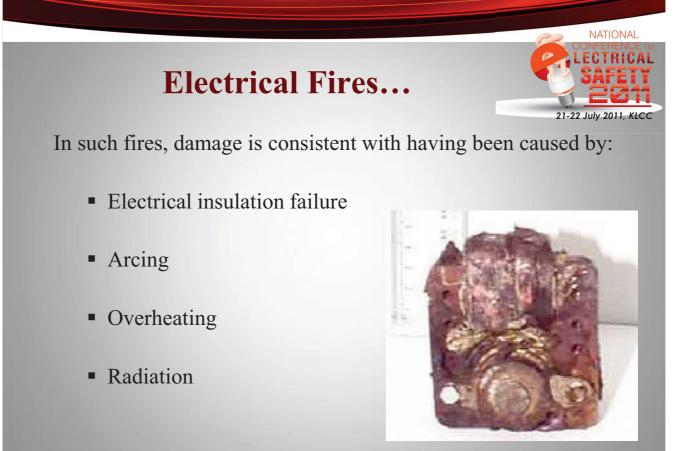
- 1. Resistance Heating
 - a) Heat-Producing Devices
 - b) Poor Connection
- 2. Overcurrent and Overload
- 3. Arcs
 - a) High-Voltage Arcs
 - b) Static Electricity
 - c) Parting Arcs
 - d) Arcing Across a Carbonized Path
- 4. Sparks
- 5. High-Resistance Faults.

	Definition 21-22 July 2011,
Arc	A high-temperature <u>luminous electric discharge</u> across a gap or through a medium such as charred insulation.
Electric Spark	A small, <u>incandescent particle created</u> by some arcs.
Short Circuit	An <u>abnormal connection</u> of low resistance between normal circuit conductors where the <u>resistance is</u> <u>normally much greater</u> ; this is an overcurrent situation but it is not an overload.
Overcurrent	Any current in <u>excess of the rated current</u> of equipment or the ampacity of a conductor; it may result from an overload, short circuit, or ground fault.
a state of the second se	24

Definition	21-22 July 2011
Operation of equipment in excess of no	
rating or of conductor in excess of rate	d ampacity that

Overload

	rating or of <u>conductor in excess of rated ampacity</u> that when it persists for a sufficient length of time would cause damage or dangerous overheating.
Bend	A rounded globule of re-solidified metal at the end of the remains of an electrical conductor that was caused by arcing and is characterized by a sharp line of demarcation between the melted and unmelted conductor surfaces.
Spark	A moving particle of solid material that emits radiant energy due either to its temperature or the process of combustion on its surface.



25

NATIONAL

21-22 July 2011, KLCC

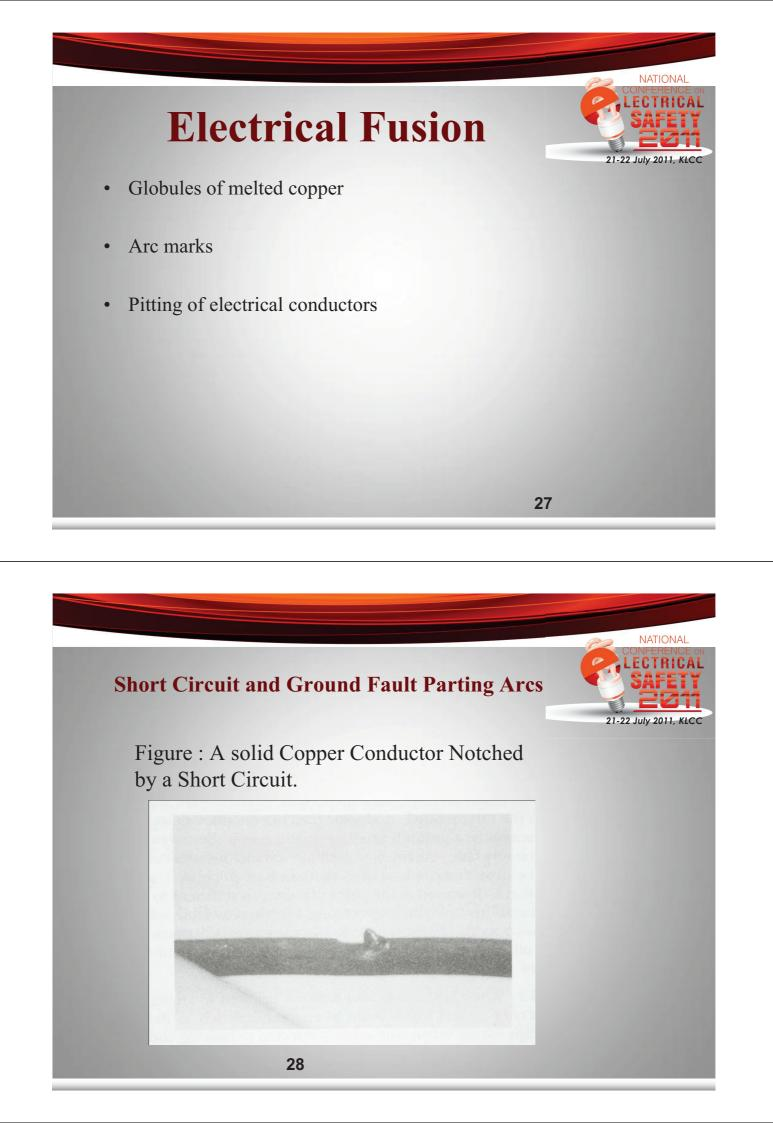





Fig : Stranded Copper Lamp Cord That Was Severed by a Short Circuit



Fig (a) : Copper Conductors Severed by Arcing Through the Charred Insulation





NATIONAL DNFERENCE

21-22 July 2011, KLCC

Fig (b) : Copper Conductors Severed by Arcing Through the Charred Insulation with a Large Bead Welding the two Conductors together

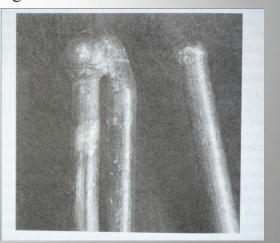




Fig (c) : Stranded Copper Conductors Severed by Arcing Through the Charred Insulation with the Strands Terminated in Beads.



Fig (d) Arc Damage to 18 AWG Cord by Arcing Through the Charred Insulation.






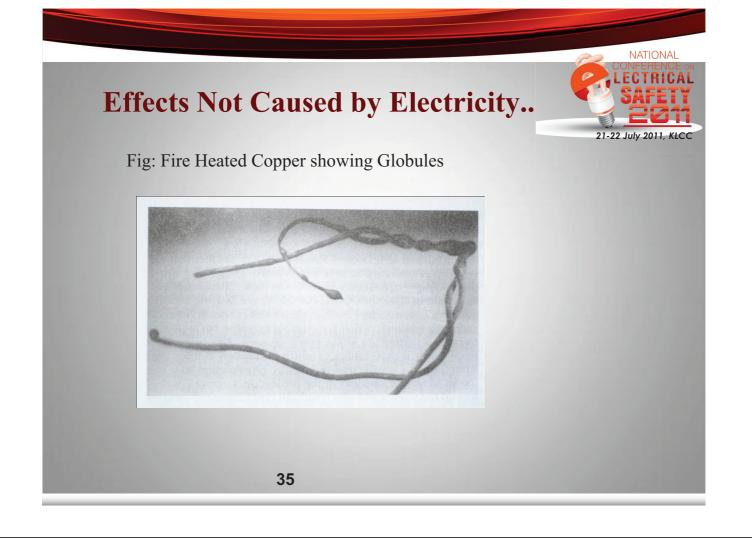
Fig (e) :) Spot Arc Damage to 14 AWG Conductor Caused by Arcing Through the Charred Insulator



Fig (f) Arc Damage to 18 AWG Cord by Arcing Through the Charred Insulation.





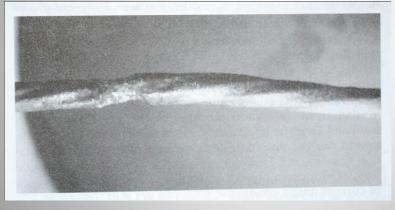


NATIONAL

21-22 July 2011, KLCC



Fig: Stranded Copper Conductor in Which Melting by Fire Caused the Strands to be Fused Together



Bead (Energized)





A rounded globule of resolidified metal at the end of the remains of an electrical conductor that was caused by arcing and is characterized by a sharp line of demarcation between the melted and unmelted conductor surfaces.

NATIONAL DNFERENCE

21-22 July 2011, KLCC

• A mate notch in the case of parallel conductors.

ĸ	
9	

Investigation of Structure Fire						
NO	PREMIS	AIS 2009		20 1	10	
			%		%	
1	Factory	320	10.6%	324	8.6%	
2	Office	110	3.6%	119	3.2%	
3	Residential	1,712	56.7%	2,296	61.0%	
4	Shop	377	12.5%	459	12.2%	
5	School	86	2.9%	100	2.7%	
6	Shopping Complex	19	0.6%	15	0.4%	
7	Store	116	3.8%	119	3.2%	
8	Place of Assembly	24	0.8%	35	0.9%	
9	Hospital / Clinic	24	0.8%	10	0.3%	
10	Hotel	50	1.7%	38	1.0%	
11	Petrol Station	3	0.1%	44	1.2%	
12	Special structure	62	2.1%	51	1.4%	
13	Others	113	3.8%	156	4.1%	
	TOTAL	3,016		3,766		

Source: Fire Investigation Div. FRDM							
NO	SOURCE OF IGNITION	2009					',
			%		%		
1	Lightning	53	1.8	54	1.4		
2	Spontaneous Combustion – self heating	23	0.8	24	0.6		
3	Electrical wiring	1,027	34.1	1,307	34.7		
4	Electrical Appliance	314	10.4	417	11.1		
5	Friction	15	0.5	28	0.7		
6	Open Flame	766	25.4	1,011	26.8		
7	Glowing fire	148	4.9	231	6.1		
8	Explosion	10	0.3	17	0.5		
9	Chemical Reaction	16	0.5	14	0.4		
10	Hot Surface	73	2.4	65	1.7		
11	Others	241	8	260	6.9		
12	Undetermined	330	10.9	338	9.0		
	TOTAL	3,016		3,766		39	

Cause of Electricity for Structure Fire

Source: Fire Investigation Div. FRDM

21-22 July 2011, K						
NO	PREMIS	TOTAL	2009		20	10
1	Factory	320	82	8.0%	94	7.2%
2	Office	110	67	6.5%	59	
3	Residential	1,712	536	52.2%	780	59.8%
4	Shop	377	136	13.2%	183	14.0%
5	School	86	33	3.2%	38	
6	Shopping Complex	19	9	0.9%	5	
7	Store	116	40	3.9%	38	
8	Place of Assembly	24	12	1.2%	11	
9	Hospital / Clinic	24	12	1.2%	8	
10	Hotel	50	17	1.7%	10	
11	Petrol Station	3	0	0.0%	18	
12	Special structure	62	38	3.7%	11	
13	Others	113	45	4.4%	52	
TOTAL 3,016 1,027					1,307	

NATIONAL

Cause of Fire for Structure Fire

Source: Fire Investigation Div. FRDM

No	Cause of Fire	2009	2010
1	Natural	76	78
2	Accidental	2,340	3,052
3	Incendiary	271	298
4	Undetermined	330	338
	TOTAL	3,017	3,766

Conclusion

- The highest Source of Ignition is electrical-34%.
- Electric Appliance and elements shall design according to standard.
- Minimize Fire Load and good housekeeping which is good source of ignition.
- Installation and maintenance of electrical wiring must be enforcement by Authority, it cannot be "self regulate".

