

# ENERGY EFFICIENCY AND ENERGY SAVING FOR BUSINESS

# CONTENTS



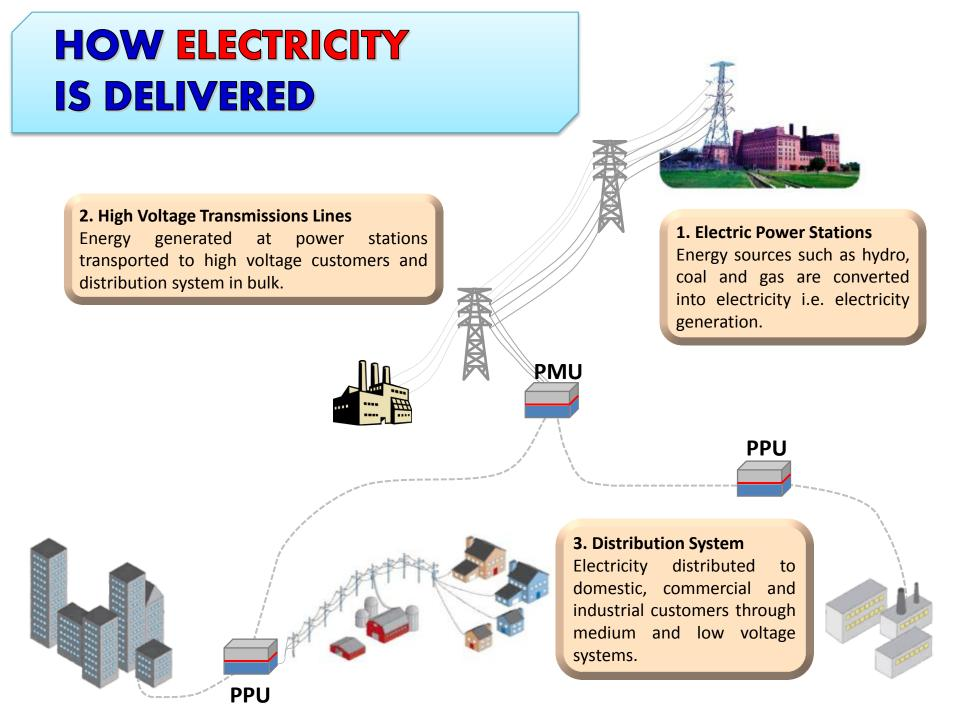


#### **Saving Opportunities**

- Commercially
- Technically



### HOW ELECTRICITY DELIVERED





# WHY SAVE ELECTRICITY

# **Why Save Electricity**







# WHY SAVE ELECTRICITY

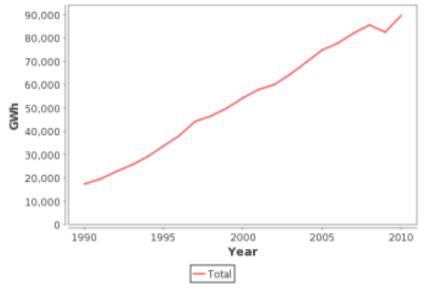


### Energy Scenario & Environmental Impact

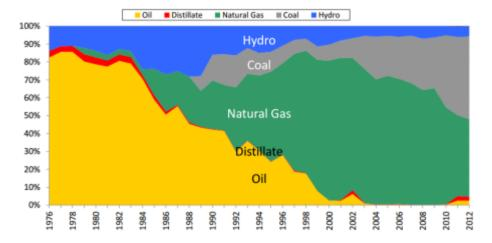
# **Energy Scenario**

#### **Electricity Supply in Semenanjung Malaysia**

### Electricity generation by type of energy resources in Semenanjung Malaysia



Source: Malaysia Energy Information Hub - http://meih.st.gov.my/



Source: Brief Outlook On Malaysian Electricity Supply Industry, http://www.csee.net.cn/data/zt\_aorc\_cigre2013/ppt/ps4.pdf

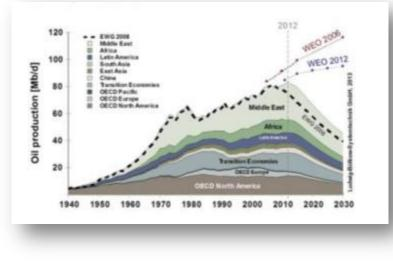
- Malaysia's energy supply increased significantly over last 20 years.
- Malaysia's electricity generation is primarily using depleting fossil fuel resources.

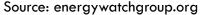
# The problems with fossil fuels

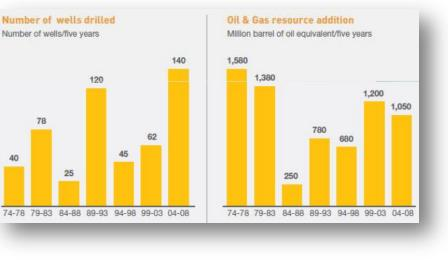




# **Limited Supply of Fossil Fuel**







Source: Petronas

- Fossil fuel sources is depleting and we have passed the peak oil era.
- Cost of extraction of resources from the earth is higher than previously.
- Total accumulated sources are reduced although oil exploration activities have been increased.
- More oil exploration but less quantity of oil & gas extracted from each well.

# Impact of fossil fuel in electricity generation on the environment

Green

**House Effect** 

Malaysia's electricity generation is heavily dependent on depleting fossil fuel which emits  $CO_2$  that contributes to global warming due to green house effect.

Emissions

Energy Consumption Improving **energy efficiency** is the key factor in controlling/reducing Green House Effect and sustaining the depleting energy resources for our future generation.

Global

Warming

# WHY SAVE ELECTRICITY



#### National Policy & Law-Related

# Malaysia's Commitment During COP 15



"I would also like to announce here in Copenhagen that Malaysia is adopting an indicator of a voluntary reduction of up to **40%** in terms of **emissions intensity of GDP** by the year **2020** compared to 2005 levels. This indicates conditional on receiving the transfer of technology and finance of adequate and corresponds to what is required in order to achieve this indicator"

**Prime Minister** 

- A reduction of 40% in carbon emission will have to be achieved through:
  - Energy Efficiency
  - Energy Conservation
  - Renewable Energy

# Efficient Management Of Electrical Energy Regulations 2008

- A regulation under Electricity Supply Act (1990) effective 15 December 2008.
- Any installation which receive electrical energy from a licensee or supply authority with a total electrical energy consumption equal to / or exceeding 3,000,000 kWh as measured at one metering point or more over any period not exceeding 6 consecutive months.
  - To implement Electrical Energy Management & appoint Registered Electrical Energy Manager (paragraph 6)

# WHY SAVE ELECTRICITY



#### Economy

### **Economic Benefits**

By implementing energy efficiency, your energy consumption can be reduced. Thus the following benefits can be achieved:

**REDUCE ENERGY BILL** 

REDUCE OPERATIONAL COST

INCREASE PROFIT

GOVERNMENT INCENTIVES (e.g. MIDA)

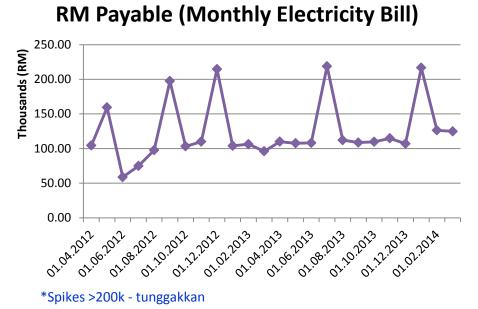


# **ELECTRICAL ENERGY STATUS**

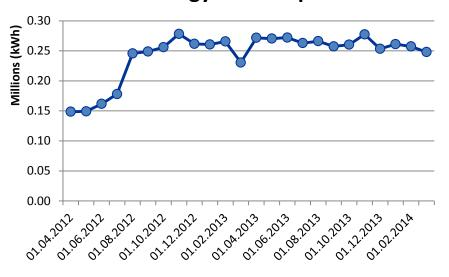
# **MONITOR YOUR BILL**

Bill nr Read Date	XXX69641 01/03/2014
RM Payable	124,894.50
KWH	247,975
KW	727
KVARh	88,358
Power factor	

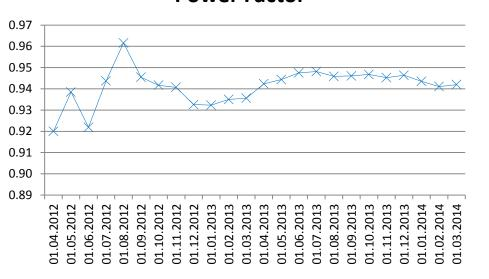
0.94



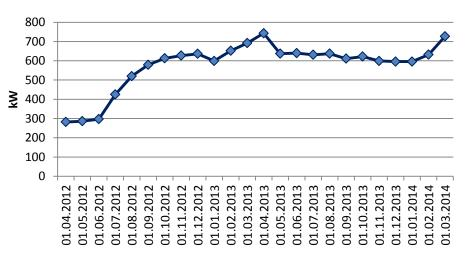
#### **Total Energy Consumption**



Power Factor

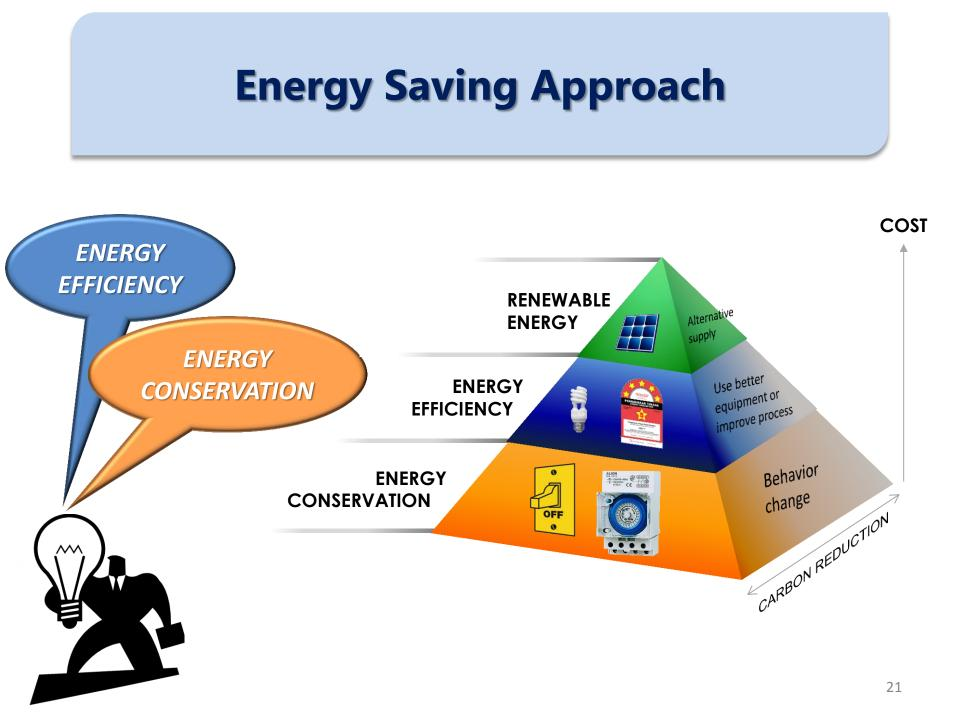









# BACKGROUND ON ENERGY EFFICIENCY



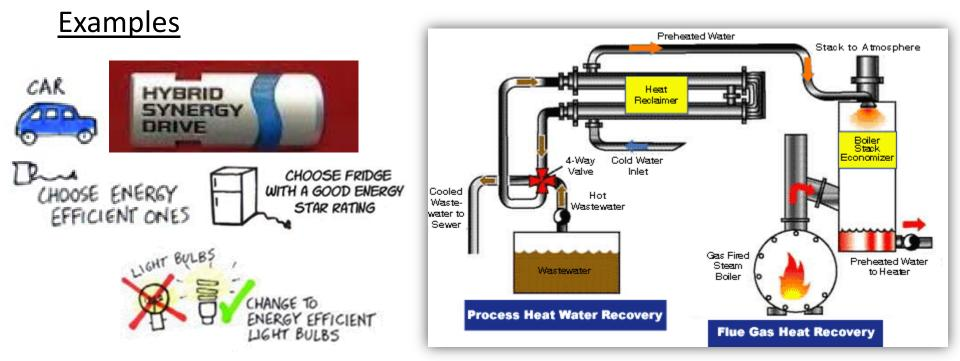
# **ENERGY CONSERVATION**

- Behaviour and life style change.
- Rational use of energy.

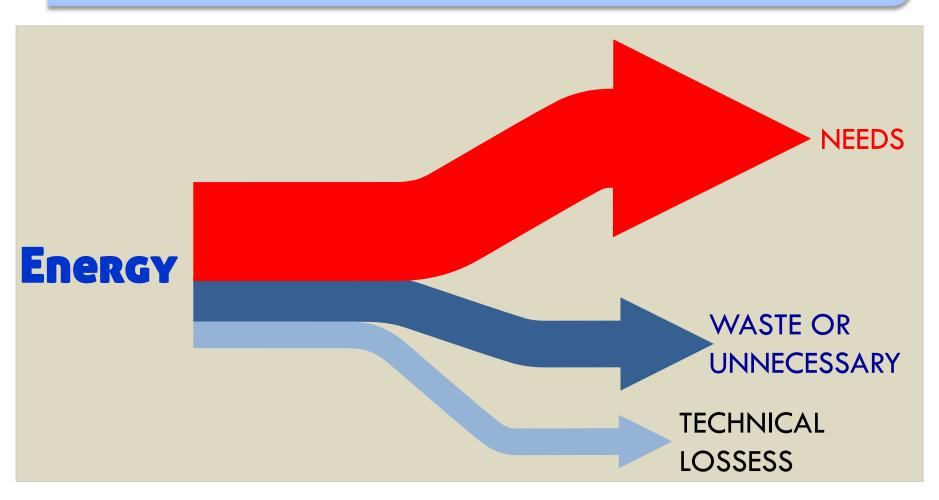


# **ENERGY EFFICIENCY**

- Reduction in the energy used for a given service (cooling, lighting, etc.)
- Usually associated with technological changes i.e. equipment or processes.



### **How Energy Used**



Energy savings can be achieved by reviewing and optimizing NEEDS and reducing WASTE & LOSSESS

# **ENERGY SAVING OPPORTUNITIES**



# ENERGY SAVING OPPORTUNITIES





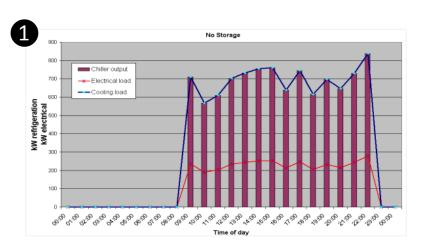
# **Tariff Switching**

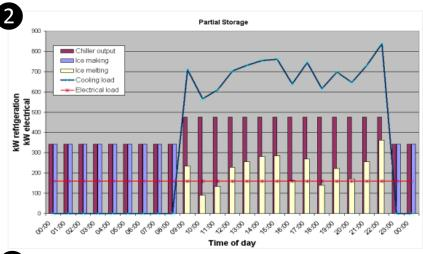
- Switch to lower tariff.
  - e.g. From C1 to C2

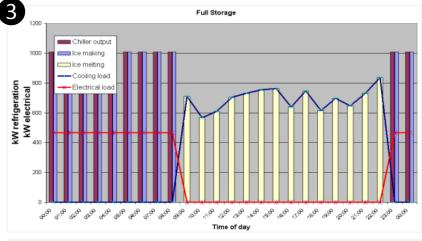
1	Tariff C1 - Medium Voltage General Commercial Tariff	
	For each kilowatt of maximum demand per month	30.3 RM/KW
	For all kWh	36.5 sen/kWh
	The minimum monthly charge is RM600.00	
2	Tariff C2 - Medium Voltage Peak/Off-Peak Commercial Tariff	
	For each kilowatt of maximum demand per month during the peak period	45.1 RM/kW
	For all kWh during the peak period	36.5 sen/kWh
	For all kWh during the off-peak period	22.4 sen/kWh
	The minimum monthly charge is RM600.00	

# **Maximum Demand Management**

- Reschedule energy intensive & 2 non-critical activities from peak to off-peak period to reduce maximum demand charges
  - E.g. use thermal storage system : Operate the A/C chillers during Off-Peak period to produce CHW in storage and use / discharge it during the Peak period.



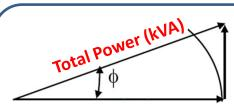




Service: Energy consumption monitoring

# **Power Factor Correction**

- Eliminate Power factor penalty
  - penalties on
    customers with low
    PF
    - Below 0.85 (LV & MV)
    - Below 0.9 (HV)

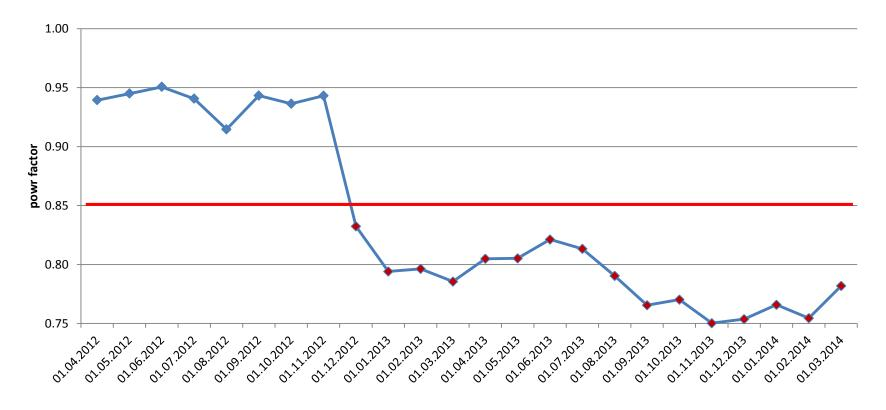


**Reactive Power (kVAR):** Sets up magnetic fields

Active Power (kW): Produces useful works



### **Power Factor**



	PF	PF Charge
Petaling Jaya	0.75	817.78

#### How TNB can help you be more energy efficient

• Through our subsidiary company, TNBES, we can offer a wide range of energy efficiency related services.



#### **Power Factor Correction**



• Capacity

: 20kVAR – 45kVAR

: RM3,400 - RM4,100

- Cost estimation
- Payback period
- Warranty :
- : < 12 months : 1 year

# ENERGY SAVING OPPORTUNITIES





# #1: Measure energy use

#### Malaysian government building electricity usage by appliance category Others Plug load 15 Lighting 24 44 Cooling

Source: http://etp.pemandu.gov.my/upload/etp\_handbook\_ chapter\_6\_oil\_gas\_and\_energy.pdf

- Can be determined through thorough energy audit.
- Energy audit results enable customers to determine suitable energy saving strategy and action plan.



# How Your Equipment Affect Your Energy Bill Components



\*Number of equipment and their capacity will be measured / calculated in energy audit. Energy Consumption = kWh

Maximum Demand (MD) = kW

<u>kW (kilowatt)</u> Size & number of

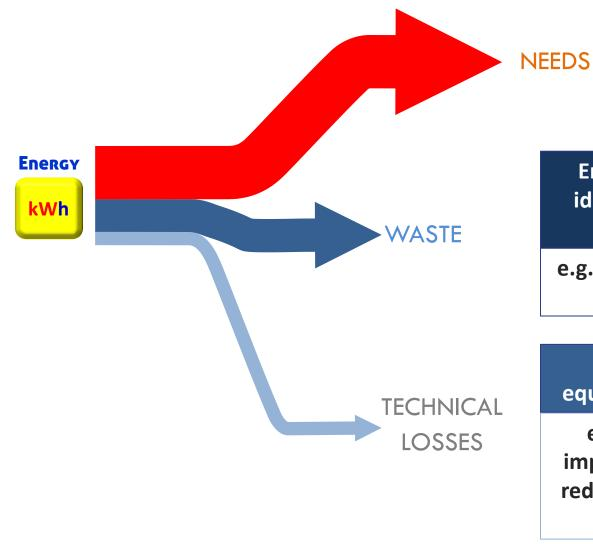
equipment installed

- Larger equipment capacity & number of equipment = more energy consumed.
- More equipment operate at the same time =, higher MD.

#### <u>h (hour)</u> Duration of operation

Longer operation time (switched on) = more energy consumed.

# **Outcome of Energy Audit**



Energy Audit enable customers to identify which area is using energy more than necessary.

e.g. Potential area for de-lamping due to over lit.

In energy audit, efficiency of equipment and systems are assessed

e.g. Motors loading are too low, improve cooling system efficiency by reducing the number of chilled water pumps.

#### How TNB can help you be more energy efficient

• Through our subsidiary company, TNBES, we can offer a wide range of energy efficiency related services.





#### **TNBES Track Record (Energy Audit)**



Wisma Daiman, Johor Bahru



Plaza Angsana, Johor Bahru



Isana, Century Square 1 & 2, ahru Enterprise Building (EB) 1, 2 & 3, Ericsson, Cyberjaya



TNB Head Quarters Bangsar, Kuala Lumpur







Hotel Best

Western.

KK



NASIONAL

MOE – SM Teknik Kajang







Wisma SEDCO, KK

Wisma SESB, KK

2 SESB KK

#### How TNB can help you be more energy efficient

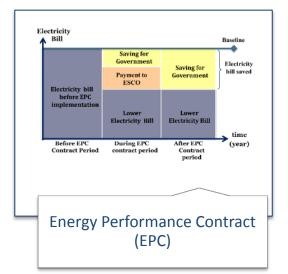
• Through our subsidiary company, TNBES, we can offer a wide range of energy efficiency related services.

#### **EE Project Implementation**





ACMV, Pump System Optimization, Lighting System, Energy Monitoring System



#### **TNBES Track Record**



Solar Hybrid RPS Kemar, Gerik



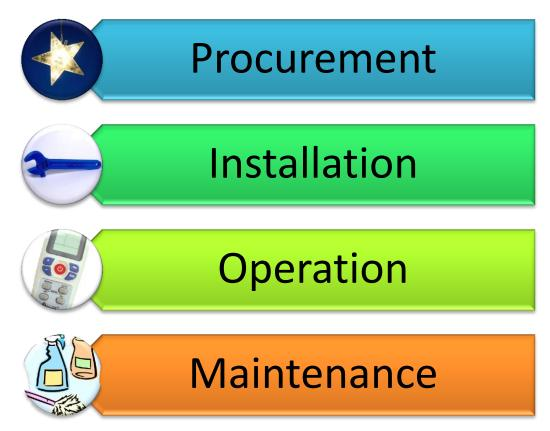
Solar Hybrid Johor



Solar PV @ Car Park, TNB Head Quarters Bangsar, Kuala Lumpur

### **#2: Consider Total Life Cycle**

To get the best energy saving results, energy efficiency & energy conservation should be observed throughout the equipment lifecycle:



## **#2: Equipment Lifecycle**





#### **Energy Efficient Equipments**

- Energy efficiency label was introduced in 2006.
- Under purview of Energy Commission (ST)
- In collaboration with SIRIM.





#### Endorsement Label used by Suruhanjaya Tenaga (Energy Commission)












### **#2: Equipment Lifecycle**



## Alternatives

- Use alternative option whenever possible.
  - E.g. Day light.







## **Conserve Energy**

- Reduce consumption wherever or whenever possible.
- Reduction in duration of using of electrical equipment:
  - Labelling: "Please switch off the lights"
  - Turn off lights and airconditioning in the rooms not in use.
  - Install timer
  - Install sensor at less traffic area





Switch Timer



#### **Standby Mode = Vampire Power**

- Do not leave equipment on standby mode unless necessary.
- Turn off the switch or unplug appliances.

Yearly cost (Tariff = C1):

- (1W/1000W) × 24hours × 365days × RM0.312
  = RM 2.73
- 10W = **RM 27.33**
- 50W = **RM 136.66**
- 100W = **RM 273.31**
- 1,000W = **RM 2,733.12**



2.2 W



22- 80 W



<u>Sleep Mode</u> CPU: 10 W CRT Monitor: 10W LCD: 2-4W



Sleep Mode 40-300W

## **#2: Equipment Lifecycle**





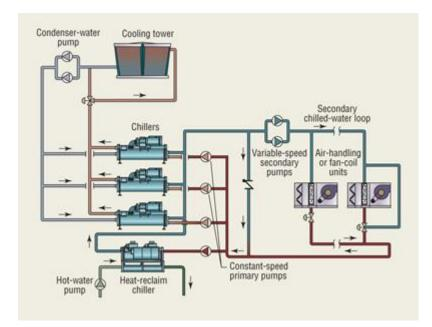
# Maintenance

- Proper maintenance is vital in ensuring equipment's efficiency and prolonging their life.
  - Clean dusts on lamps.
  - Dusts on lamps and reflectors reduce brightness and its efficiency.

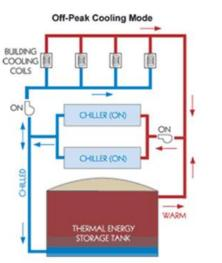


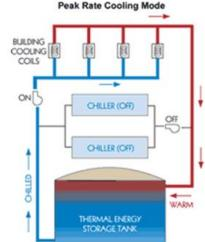


### **#3: Improve Existing Processes**



Recover heat from cooling system for hot water.





Use chilled water tank. e.g. used at Greentech Malaysia



Building Management System.

## #4: Protecting from The Elements






External Gains

Control heat gain from the sun to reduce energy for cooling.

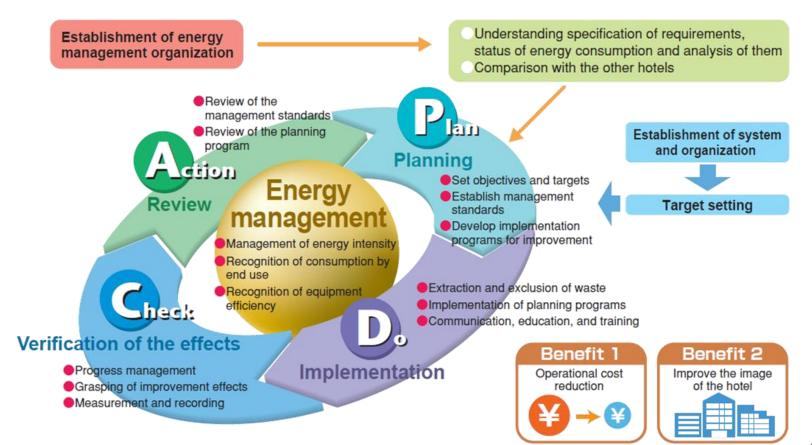
Improve insulation to reduce indirect solar heat gain.



Stop air infiltration to maintain room temperature. 48

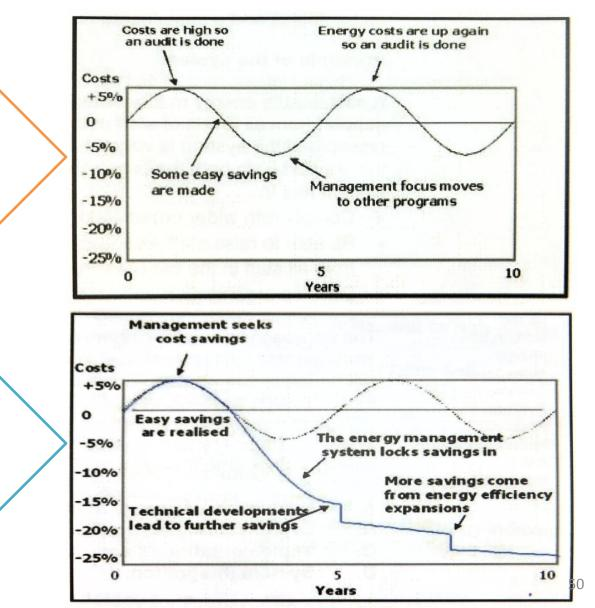
# **#5: Sustainable Approach**

Implement Energy management system



#### "WITHOUT SUSTAINABLE ENERGY MANAGEMENT SYSTEM, THE ORGANISATION WILL NOT BE ABLE TO CONTROL AND MAINTAIN THE SAVING RESULT"

Energy cost cycle of the energy conservation programme <u>without</u> sustainable energy management system



Energy cost cycle of the energy conservation programme <u>with</u> sustainable energy management system

# **EMS IMPLEMENTATION STAGES**

#### **STAGES**

#### **ACTIVITIES/OUTCOME**





TNB Energy Services

**SOLUTION PROVIDER** 

# **Solution Provider**

- Energy Services Company
  - Audit, Advisory, Project Implementation
  - TNB Energy Services Sdn Bhd
  - Visit <u>http://www.tnbes.com.my</u>





