

SIRIM QAS International Sdn Bhd

TESTING AND CERTIFICATION ON ELECTRICAL CABLE TESTING

28th Aug 2018



Presentation Outline

- 1. Introduction
- 2. Our roles & services
- 3. Procedure & standard requirement for electrical cable testing
- 4. Product Certification Scheme



A BRIEF INTRO

About Us



Established in 1996 as SIRIM Berhad's whollyowned subsidiary



Conformity assessment services since 1970s



Staff strength : 760



Malaysian based, internationally recognised



Local and international clients

Malaysia's Leading Certification, Inspection and Testing Body





Our Services

CERTIFICATION

- Management System Certification
- Product Certification
- Personnel Certification

TESTING

 Product compliance testing to standards, regulatory requirements and specifications

INSPECTION

- Engineering
 Inspection
- Inspection on behalf of other CBs
- Other 3rd party inspections

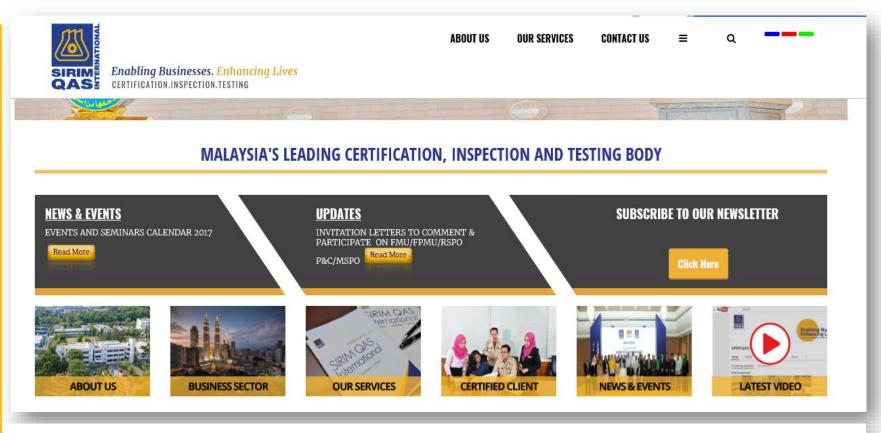






FOR DETAILS.....

http://www.sirim-qas.com.my/



Connect with SIRIM QAS international to get the latest development on industry topics, news and events. Join us via our official social media platforms as below:

- EFacebook: https://www.facebook.com/SIRIMQASInternational
- Witter: <u>https://twitter.com/SIRIMQASIntl</u>
- Wou Tube: <u>https://www.youtube.com/SIRIMQASInternational</u>
- University in the interval of the interval



Safety test & product safety

1) Safety Tests

to verify safety level of the appliances either meeting the relevant Standard or specification

to evaluate either the appliances would cause any danger to users and surrounding





Cable Testing: Procedure & standard requirement



Type of cables

- Low voltage cables up to 1 kV
- Medium voltage cables up to 33 kV
- Submarine cable up to 175 kV
- PVC insulated, XLPE insulated, paper impregnated
- Aluminium conductor for transmission line
- Communication cables and fiber optic





- Automotive cables
- Housing cable
- Flexible cable for appliance







Flexible cable 8



General

 There are a few types of cables used in Malaysia using different standards

| Type of cables | Standards | Area of usage |
|--------------------------------------|------------------------------------|--|
| Flexible cords up to 500V | MS 2112-5, BS 6500, IEC 60227-5 | Portable socket-outlet, household appliances, audio-video products |
| Housing cables up to 750V | MS 2112-1 to MS 2112-6, BS 6004 | Fixed wiring and lighting |
| PVC insulated 600V to 1 kV | MS 2100 to MS 2111, BS 6346 | Low voltage electricity supply |
| XLPE insulated from 1 kV to 3 kV | IEC 60502-1 | Low voltage electricity supply |
| XLPE insulated from 6 kV to 30 kV | IEC 60502-2 | Medium voltage electricity supply |



| Type of cables | Standards | Area of usage |
|----------------------|--|---|
| XLPE insulated cable | IEC 60840 | Underground transmission line 30 kV to 150 kV |
| Fire rated cables | IEC 60331, IEC 60332, BS 6387, IEC 61034, IEC 754 | Oil and gas industry, high rise buildings |
| Bare conductor | BS 215, ASTM D 233 | Overhead transmission line |
| Low frequency cables | IEC 60189, SKMM | Data and communication cables |
| Fiber optic cables | IEC 60794 | Data and communication cables |
| Automotive cable | JIS or mfr spec | Cables used in automobile |



Test Standards

| Type of cables | MS Standards for PVC cables |
|--|---|
| Electric Cable and Wire: Polyvinyl Chloride(PVC) insulated cables of | MS 2112-1:2009 Part 1:General Requirements |
| rated voltages up to and including 450/750 V | MS 2112-2:2009 Part 2:Test Method |
| | MS 2112-3:2009 Part 3:Non-Sheathed Cables for Fixed Wiring |
| | MS 2112-4:2009 Part 4:Sheathed Cables for Fixed Wiring |
| | MS 2112-5:2009 Part 5:Flexible Cables |
| | MS 2112-6:2009 Part 6:Cables for Lift & Flexible Connections |



GENERAL TEST REQUIREMENT FOR CABLE

Cables testing

In general – to ensure that they are safe and that they fit for purpose.

Basically, test requirements for cable can be divided in to a few categories; Some requirements apply only for specific type of cables

1. Electrical tests

- a) Conductor resistance
- b) Voltage test on insulation & sheath
- c) Long term stability

2. Mechanical (physical) test

- a) Tensile test
- b) Low temperature properties bending / impact
- c) Resistance to heat heat shock

3. Fire test

- a) Resistance to fire
- b) Conductor and armour wire plating thickness
- c) Smoke emission

4. Chemical test

- a) Halogen gas determination
- b) Flame retardance / propagation
- c) Smoke emission

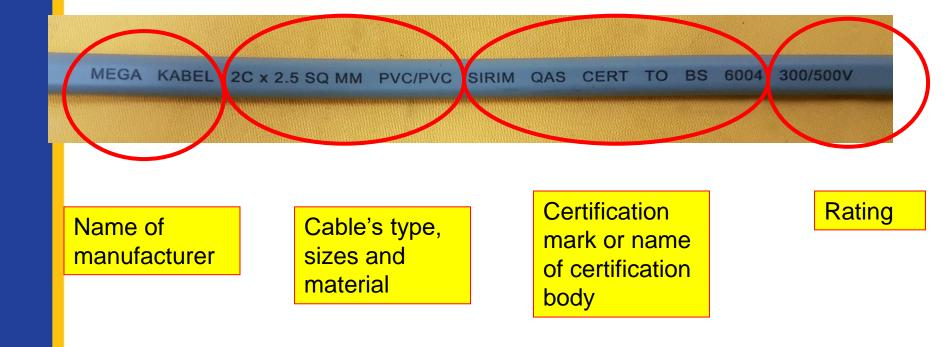


1. ELECTRICAL TESTS

- a) Resistance of conductors
- b) High Voltage at 1000V / 1500V / 2500V
- c) Insulation Resistance at 70°C



Certification marking & substandard cable





Sub-Standard Cables

- Cables which are not designed, constructed, test approved, installed or used in accordance their prescribed safety standards and specifications.
- Identity /Characteristics of a substandard cable;
 - 1. Undersized
 - a) conductor construction not in accordance to prescribed standards on dimensions such as;
 - » size & number of wires,
 - » thickness
 - » Length
 - b) conductor does not meet the <u>minimum cross-sectional</u> area as determined by its specific resistance.
 - c) reduced size of copper resistance

2. Mixed content

Instead of pure copper – 'they' use mixed content or other metal



Sub-Standard Cables

- 3. **Reduced in insulation properties**
 - a) insulation & protective layers construction not in accordance to prescribed standards on size, thickness or dimensions
 - b) Insulation & protective layers type does not meet the required mechanical properties for long term ageing and environmental tests
- 4. No identification / certification marking

Completed cables are not identified by markings as stipulated by the standards.



Example of sub-standard cable




MARKING on Cable

- Marking vs No marking
 - No manufacturer's name/trademark
 - No cable markings such as size, electrical parameters
- Marked with label / certification marked vs No label / not certified
 - Certified / Approval body not identified
- Fake labels vs proper label
 - Counterfeit



Example of sub-standard cable



Non-compliant PVC Flexible Cable

- Undersized conductor low conductivity 1mm² instead of 1.5mm²
- Cable sheath fall apart in low temperature bend test
- No compliant with standard marked on sheath
- For fire retardant
 - Not fire resistance –PVC insulation &PVC sheath fails within 2 minutes instead of 30 minutes as required by standard



How to identify a sub-standard cable

- Check and verify MARKINGS on Cable

 shall be as per standard requirement
- 2) Check and verify APPROVAL / CERTIFICATION Mark/Label
- 3) Measure conductor resistance (need to have a proper meter)
- 4) Measure size(s)
 - conductor
 - each strand (and no of strands)
- 5) Check and verify copper content
 - normally by conductor resistance
 - weight the sample
 - Sometimes –by weighing the sample, with some experience, we can identify if the samples / weight of sample due to copper content or sheath of insulation



How can SIRIM assist?

SIRIM will always playing it's roles in providing assistance to industry & regulator in fighting issue of sub standard cable

How can we do that?-

- a) through compliance testing
- b) through our product certification scheme
- c) through SIRIM's market surveillance activities
- by carrying out verification testing on samples picked up from market - through enforcement & market surveillance –by Suruhanjaya Tenaga
- e) by providing a support to ST & MCMA initiatives to raise the issue of sub-standard cable to the widest audience possible



Problems / Challenges

- The ability to buy cable from anywhere in the world means there remains a need for better market surveillance as some imported cable of which are not in compliance with standard requirement
- Contractors have little interest in standards while some distributors encourage the manufacturer of `undersized cable'
- Inferior cable product is sold unmarked making it untraceable and misuse of trade marks is common place
- No follow-up market surveillance (though is essential) to ensure future compliance.



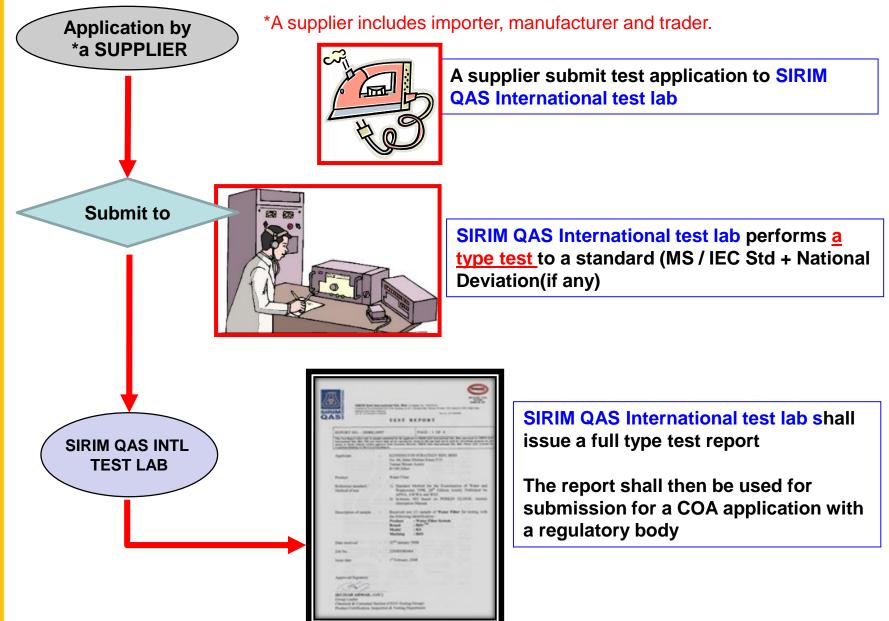
Moving forward

CONCLUSION

- We all want safer cables and this can only be achieved with;
 - acceptance of the problem,
 - better monitoring and enforcement at every level of the supply chain



APPLICATION PROCESS





PRODUCT CERTIFICATION SCHEME



Type 5 Product Certification Scheme

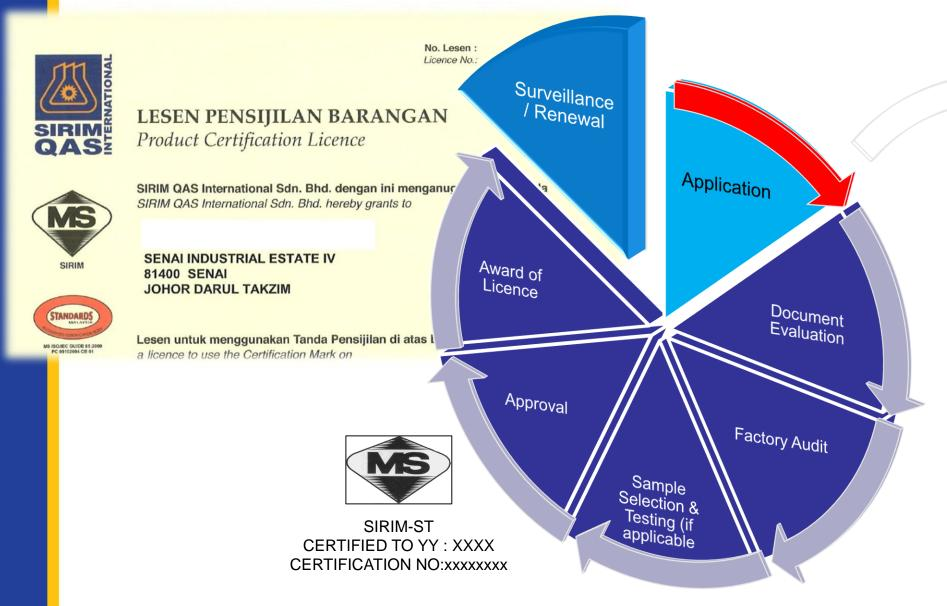
The International Organisation for Standardisation (ISO) and the International Electrotechnical Committee (IEC) have set out a number of different routes to conformity assessment in their document ISO/IEC 17067.

| Elements of Product Certification System | Prod | uct C | erti | fica | tior | Sy: | stems |
|---|------|-------|------|------|------|-----|-------|
| | 1a | 1b | 2 | 3 | 4 | 5 | 6 |
| 1) Selection (sampling) as applicable | Х | Х | Х | Х | Х | Х | |
| 2) Determination of Characteristics as applicable by | Х | Х | Х | Х | Х | Х | Х |
| testing (ISO/IEC 17025) | | | | | | | |
| inspection (ISO/IEC 17020) | | | | | | | |
| design appraisal | | | | | | | |
| assessment of services | | | | | | | |
| 3) Review (evaluation) | Х | Х | Х | Х | Х | Х | Х |
| 4) Decision on Certification | Х | Х | Х | Х | Х | Х | Х |
| Granting, maintaining, extending, suspending, withdrawing certification | | | | | | | |
| 5) Licensing (attestation) | | X | X | Х | Х | Х | Х |
| Granting, maintaining, extending, suspending, withdrawing the right to use certificates or marks | | | | | | | |
| 6) Surveillance, as applicable | | | | | | | |
| a) testing or inspection of samples from the open | | | Х | | Х | Х | |
| market | | | | | Х | Х | |
| b) testing or inspection of samples from the factory | | | | Х | Х | Х | |
| c) quality system audits combined with random tests or | | | | | | | |
| inspections | | | | | Х | Х | Х |
| d) assessment of the production process or service | | | | | | | |



Product Certification Process

General Certification Process (Type 5)





Test Standards

1) Regulated cables by ST

| 34 | WIRE / CABLE/ CORD (non- armoured) | non- • is designed for use at low voltage ; | Polyvinyl chloride (PVC) Insulated flexible cord and cable | MS 2112-5:2009 | BS EN 50525-2- 11:2011 or IEC 60227-5:2011 |
|----|--|---|---|--------------------------------|---|
| | 0.5mm² to 35mm² consists of two or three elastomer or PVC insulated cores of multistrand construction; has a cross-sectional area of each conductor from 0.5mm² not exceeding 35mm² | elastomer or PVC insulated cores of multistrand construction ; • has a cross-sectional | Rubber insulated cord and flexible cables | MS 140:1987 or MS 2127-4 | BS EN 50525-2-11- 2011 IEC 60245-1:2008 IEC 60245-4:2011 |
| | | PVC-insulated cable (non-armoured) for elec- tric power and supply: - non-sheathed | MS 2112-3:2009 | IEC 60227-3:1997 | |
| | | | PVC-insulated cable (non-armoured) for elec- tric power and supply: - sheathed | MS 2112-4:2009 | IEC 60227-4:1997 |

2) Other cables

Test standards follow related product standards or other acceptable standards.



Application and Documents Evaluation

- Questionnaire Form (ePCS/FOR/01-1)
- Application Form (ePCS/FOR/01-2)
- Declaration of Approval from relevant authority (ePCS/FOR/01-3)*
- Declaration of Obtaining SIRIM Licence for the Purpose of Relevant Authority Approval (ePCS/FOR/01-3.1)*
- Declaration of Trade Mark (ePCS/FOR/01-4)
- Authorization Letter of Trademark/Brand Name (ePCS/FOR/01-4.1)*
- Authorization Letter of Test Report (ePCS/FOR/01-4.2)*
- Declaration from Manufacturer (ePCS/FOR/01-5)*

Note: * - whenever applicable

http://www.sirim-qas.com.my/

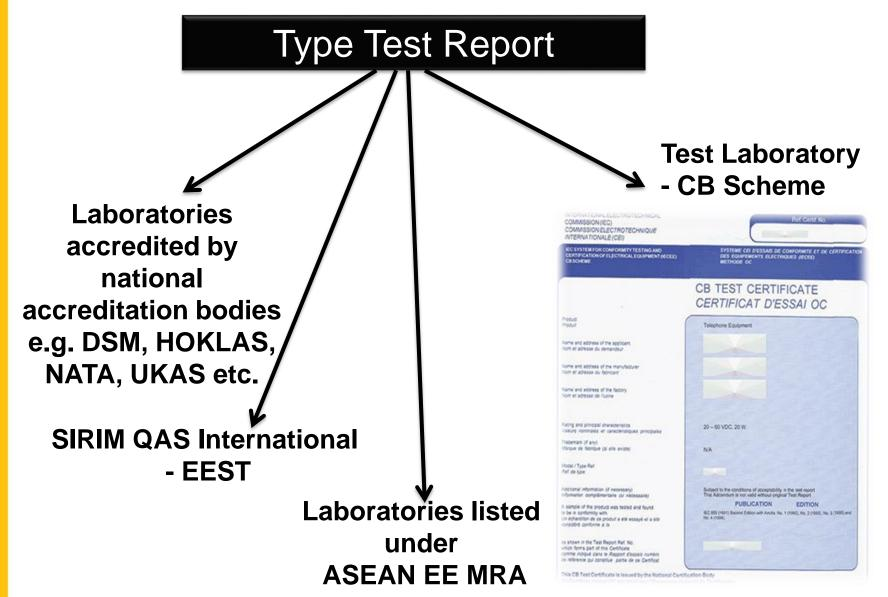


29

Product Certification Process

New Application

Application and Documents Evaluation





Product Certification Process

New Application

Product and Quality System Evaluation





Product Certification Process

New Application


Product Evaluation

Critical Components and Raw Materials

Basic cable components





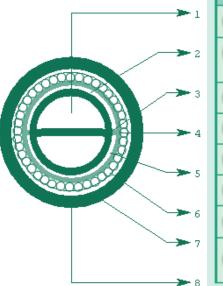




Product Evaluation

Critical Components and Raw Materials





| No. | Description | Material |
|-----|-----------------|---|
| 0 | Conductor | Plain Annealed Copper |
| 0 | Insulation | Polyvinyl Chloride/Cross-linked Polyethylene |
| 3 | Filler | Polypropylene Yarn |
| 4 | Separator | Polypropylene Woven Tape |
| 6 | Inner Sheath | Black Polyvinyl Chloride |
| 6 | Armouring | Single Layer Galvanized Steel Round Wire |
| 0 | Wrapping | Binder Tape |
| 8 | Outer Sheath | Black PVC (ST2) |



Factory Audit In-coming Inspection

All major raw materials /components that have direct influence on product properties / safety shall be subjected to in-coming inspection prior to acceptance and/or production. Manufacturer shall identify inspection / testing to be carried out on each raw material / component and compare the result to the material's / components specification / test reports for acceptance.

In-process Inspection

Manufacturer shall have sufficient control on the intermediate process to ensure that the intended quality of product is achieved. The manufacturer shall identify test to be carried out at various in-process stages and compare the result to the control specifications.

Final Inspection

Manufacturer shall carry out all tests specified under routine tests. These tests are normally carried out on the finished product after assembly but the manufacturer may perform the tests at any appropriate stage during the production, provided that subsequent manufacturing processes do not affect the results.

Following tests are minimum tests to be conducted to cover the safety aspect of the product. The frequency of testing is 100%. It is the manufacturer's responsibility to decide if additional routine tests are necessary.

a) Spark Test (as per BS 5099)



Routine test

The following are minimum tests that shall be conducted to cover safety aspect of the product. Testing conducted and witnessed during surveillance.

| Test | Test method | Result |
|---|--|-----------------------------|
| Functional (100% at production) | Spark tester | No breakdown |
| Sampling for QA testing at lab (sampling) | i) Conductor resistance test ii) High voltage test (Immersed in water) iii) Constructional and dimensional check | As per standard requirement |



Product Certification Process

New Application

QAS

Preparation of Certification Report

Certification Report

Product Certification Scheme

This Certifloation Report shall not be amended, changed, varied or modified in any manner whatsoever by the licences or otherwise. If the Certifloation Report is to be furnished to any third party or to the public, each such Certifloation Report shall be furnished in full and its entirely. This Certifloation Report shall be read in conjunction with the Product Certifloation Agreement.

| File No | : P5-009377 |
|---------------------|---|
| Report No | : RPT009295 |
| Edition | : · · · · · · · · · · · · · · · · · · · |
| Issued By | : · · · · · · · · · · · · · · · · · · · |
| Date Issued | : |
| Applicant | : |
| Factory | : |
| | PLOT 6, JALAN JELAWAT BATU KAWABAN PERUBAHAAN BEBERANG JAYA 13700, PRAI PULAU PINANG, MALAYSIA |
| Product | : PVC-INSULATED CABLES (BHEATHED) FOR FIXED WIRING |
| Certification Basis | : Standard (s): • MS 2112-4 : 2009 ELECTRIC CABLE AND WIRE - POLYVINYL CHLORIDE (PVC) INSULATED CABLES OF RATED VOLTAGES UP TO |

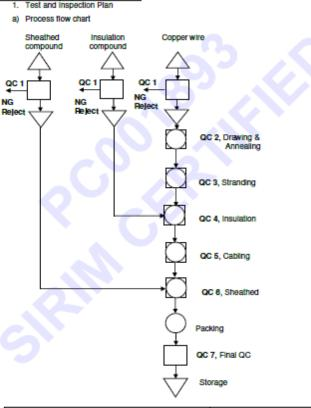
CHLORIDE (PVC) INBULATED CABLES OF RATED VOLTAGES UP TO AND INCLUDING 450/750 V - PART 4: SHEATHED CABLES FOR FIXED WIRING Product Certification Requirements in accordance to the Product

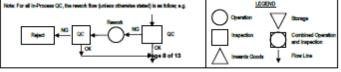
Certification Agreement Work Instruction : NIL

Verified By : Approved By : MUHAMAD KAMAL BABRAN BASORI BIN HJ SELAMAT 06/08/2015 14/08/2015 Report No : RPT009286 Date locued : 18/08/2016 locued By : NORIZA BINTI MOHAMED SUFIAN

Part G : Quality System Evaluation









Example of Product description:

Product name:

PVC-Insulated Cables (Sheathed) for Fixed Wiring.

Brand:

As declared by applicant in ePCS/FOR/01-4. If the brand does not belong to the applicant, authorization letter from the owner of the brand has to be obtained.

Model:

As declared by applicant in ePCS/FOR/01-1 and ePCS/FOR/01-2.

Type:

e.g : MS VV 10

Rating:

Voltage : 300/500 V

Size:

e.g : (1.0, 1.5, 2.5, 4, 6, 10, 16, 25, 35) mm2

Marking and Labelling:

MS mark and label for regulated sizes (1.0, 1.5, 2.5, 4, 6, 10, 16, 25, 35) mm2



Product Certification Process

New Application

Certification Panel Approval



pipedrive





Approval and Award of Licence



No. Lesen : Licence No.:

LESEN PENSIJILAN BARANGAN *Product Certification Licence*

SIRIM QAS International Sdn. Bhd. dengan ini menganugerahkan kepada SIRIM QAS International Sdn. Bhd. hereby grants to



SENAI INDUSTRIAL ESTATE IV 81400 SENAI JOHOR DARUL TAKZIM

Lesen untuk menggunakan Tanda Pensijilan di atas barangan a licence to use the Certification Mark on



SIRIM ST CERTIFIED TO YY : XXXX CERTIFICATION NO:xxxxxxx



Product Certification Process

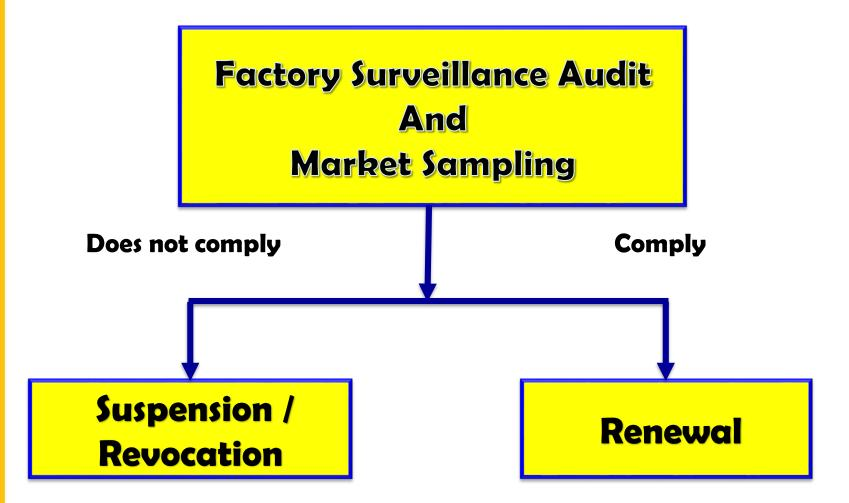
Certification Maintenance

Yearly surveillance audit and licence renewal





Surveillance and Renewal





Contact Information

Mr. M. Zamri Bin Mustaffa Head Electrical and Electronic Testing Section 1 Tel : +603-55446251 Fax : + 603-55446272 email: <u>zamri@sirim.my</u> Mrs. Ariza bt Mohd. Yusof Head Electrical & Electronic Certification & Insection Section (ECIS) Tel : +603-55446418 Fax : + 603-55446272 email: arizamy@sirim.my

Mr. Mohamad Asnan bin Ahmad Group Leader Wiring Accessories Group Electrical and Electronic Testing Section 1 Tel : +603-55446256 Fax : + 603-55446272 email: <u>asnan@sirim.my</u> Ms Norzaila Jalaludin Testing Executive Cable Testing Lab Electrical and Electronic Testing Section 1 Tel : +603-55446167 Fax : + 603-55446272 email: <u>zaila@sirim.my</u>



THANK YOU FOR YOUR KIND ATTENTION

www.sirim-qas.com.my