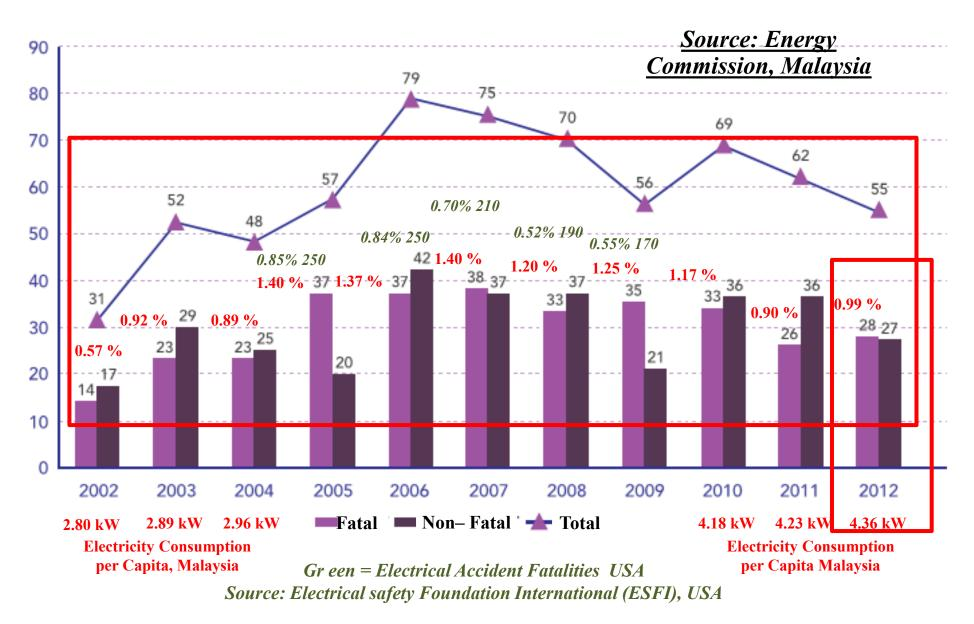
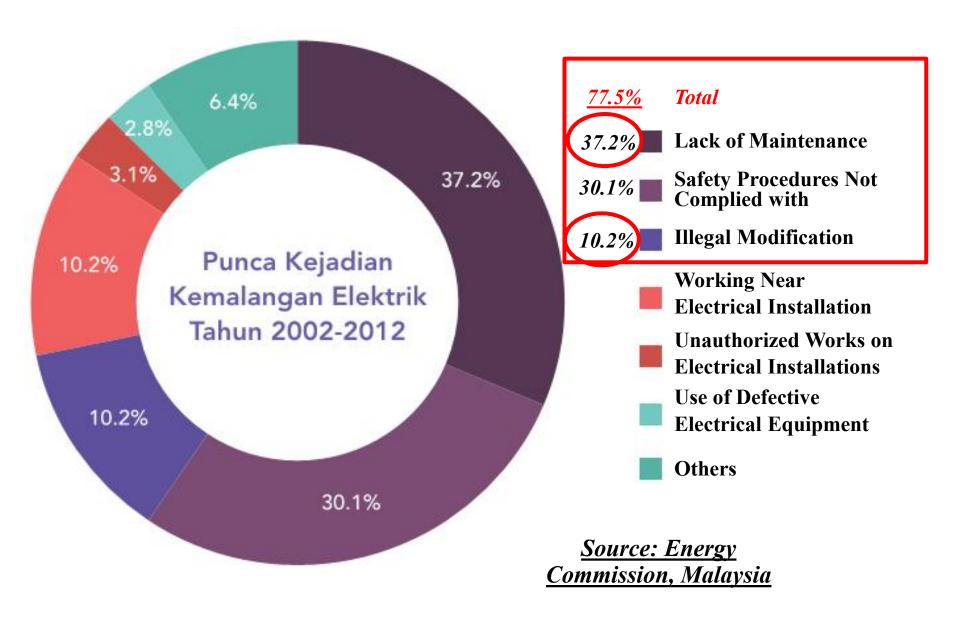
Be Energy Smart - Safety Starts with You " NATIONAL **Enhancing Compliance To MS IEC 60364 – Standards for Residential Wiring** Ir. K.T. Lim (Lim Kim Ten) **The Institution of Engineers, Malaysia** (9th November 2015: 3:00 pm to 3:45 pm) DATE NOVEMBER 2015 VENUE DEWAN TUN HUSSEIN ONN, LEVEL 2,

> PUTRA WORLD TRADE CENTRE, KUALA LUMPUR, MALAYSIA

Electrical Accidents in Malaysia



Causes of Electrical Accidents

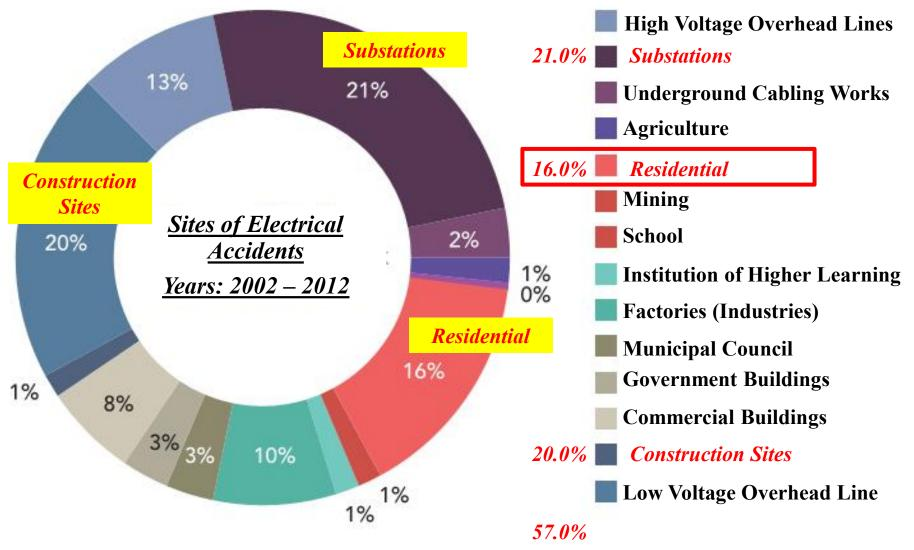


EC - National Conference on Electrical Safety 2015- 9 Nov 15



Locations Electrical Accidents Occur

Source: Energy Commission, Malaysia

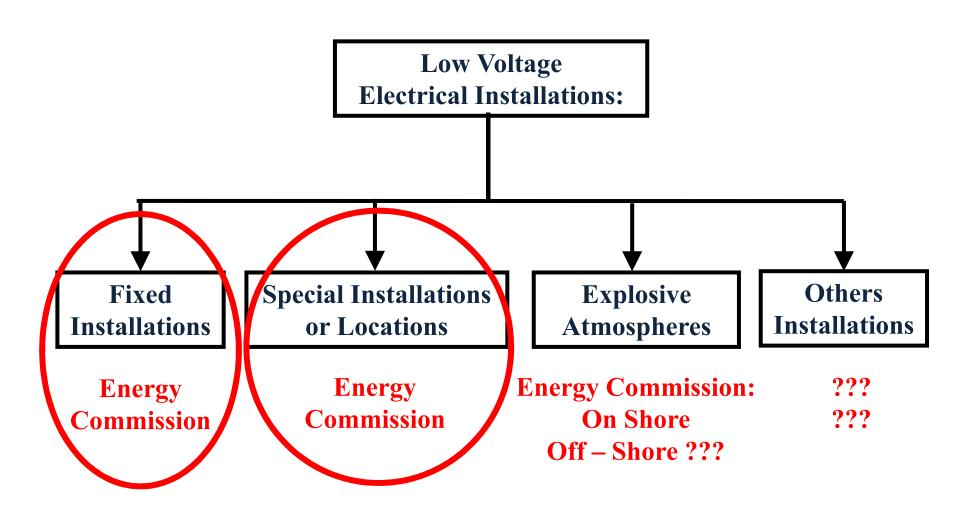


EC - National Conference on Electrical Safety 2015-9 Nov 15

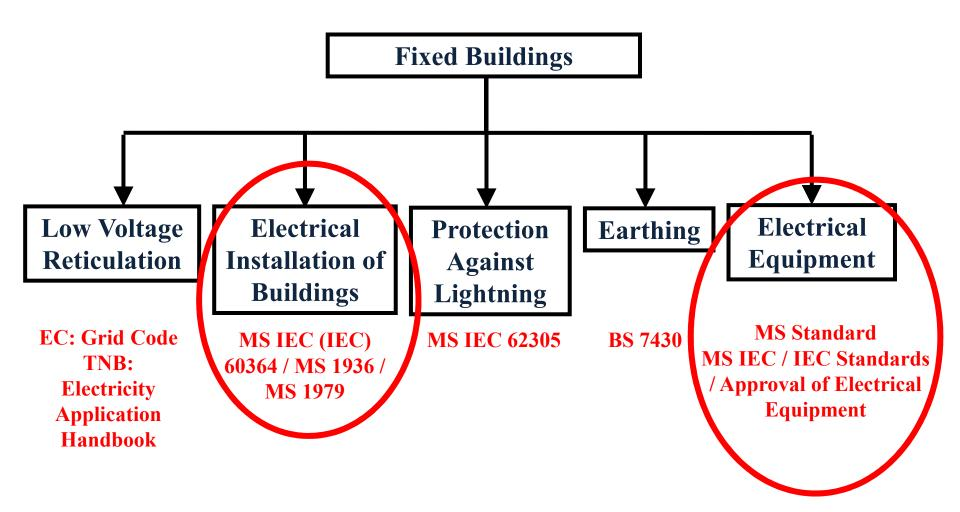
Main LV Electrical Systems of Fixed Buildings

Electricity supply reticulation 1. **Electrical installations of buildings: MS 1979** 2. **Protection against Lightning** 3. Lightning *Earthing* 4. Equipment 5. Installations & Equipment **Reti**culation **Earthing**

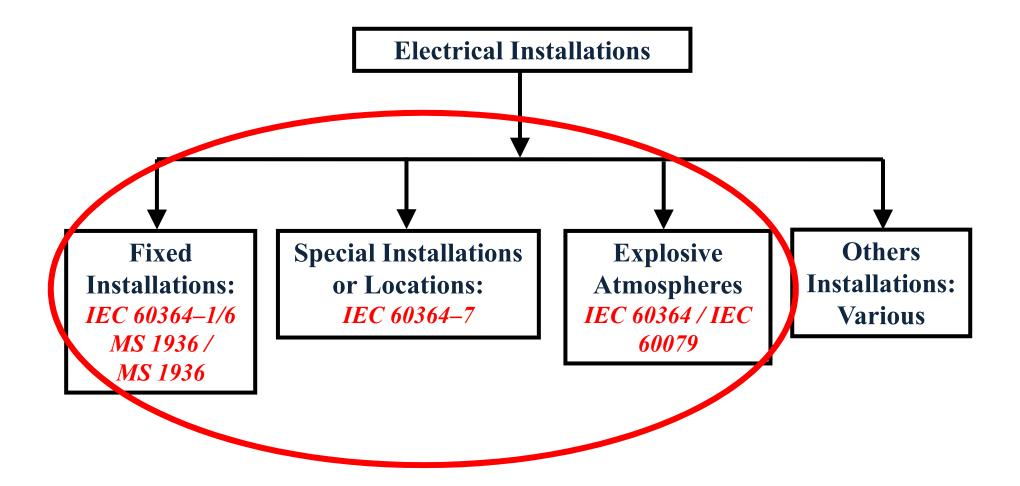
Regulatory Bodies



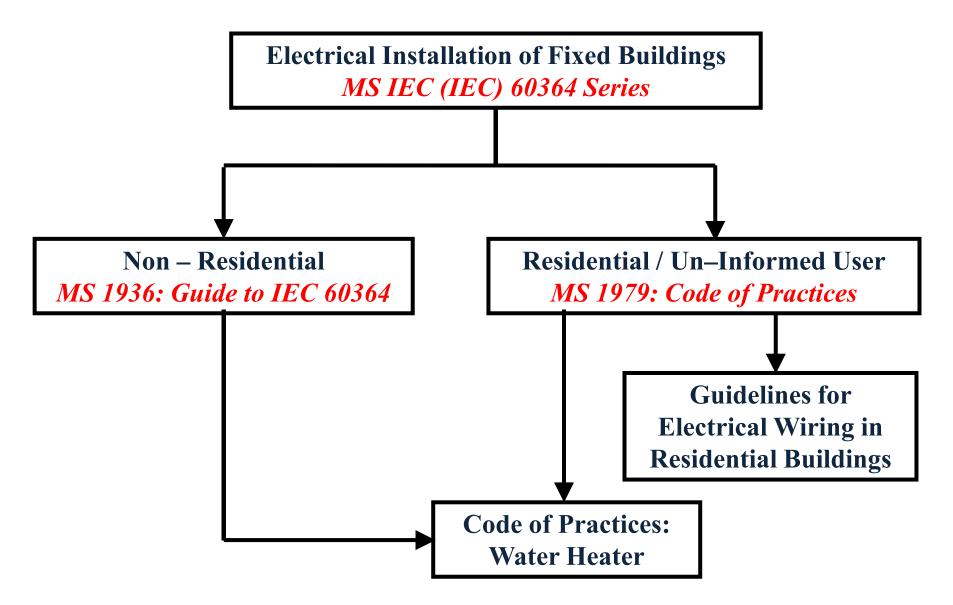
Standards



Categorization of Electrical Installations



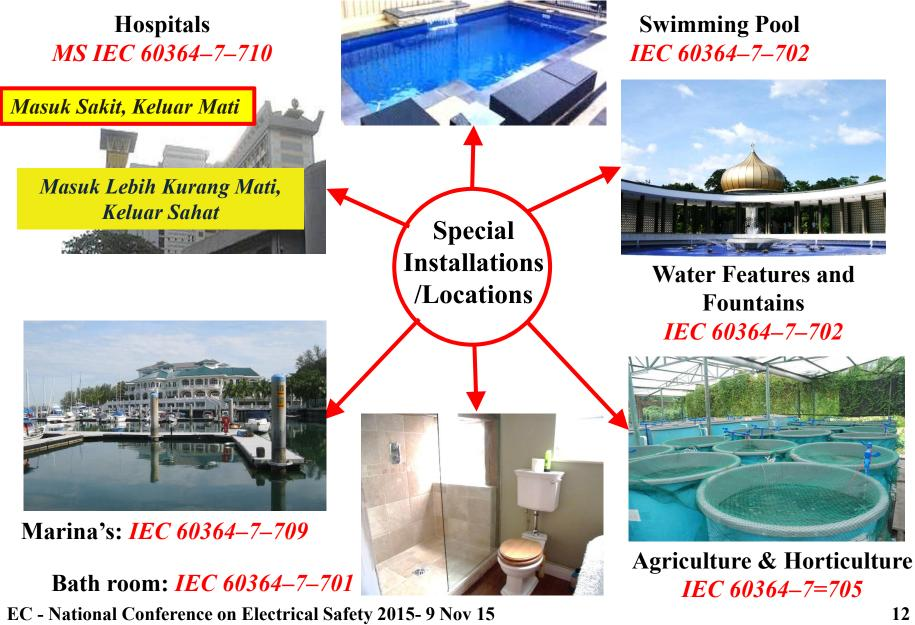
Electrical Installations of Fixed Buildings



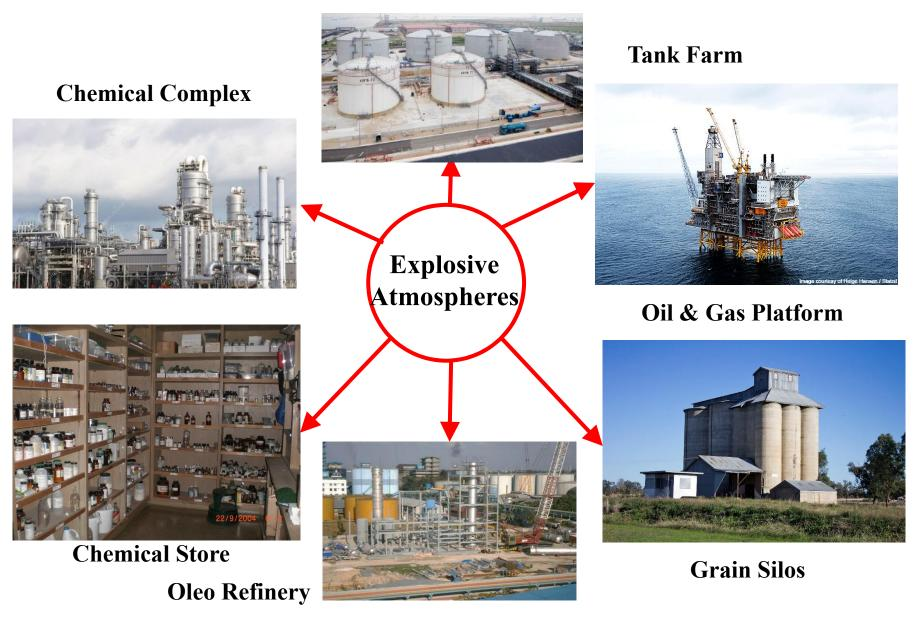
Fixed Buildings: MS IEC 60364 / MS 1936/79



Special Installations or Locations: IEC 60364–7



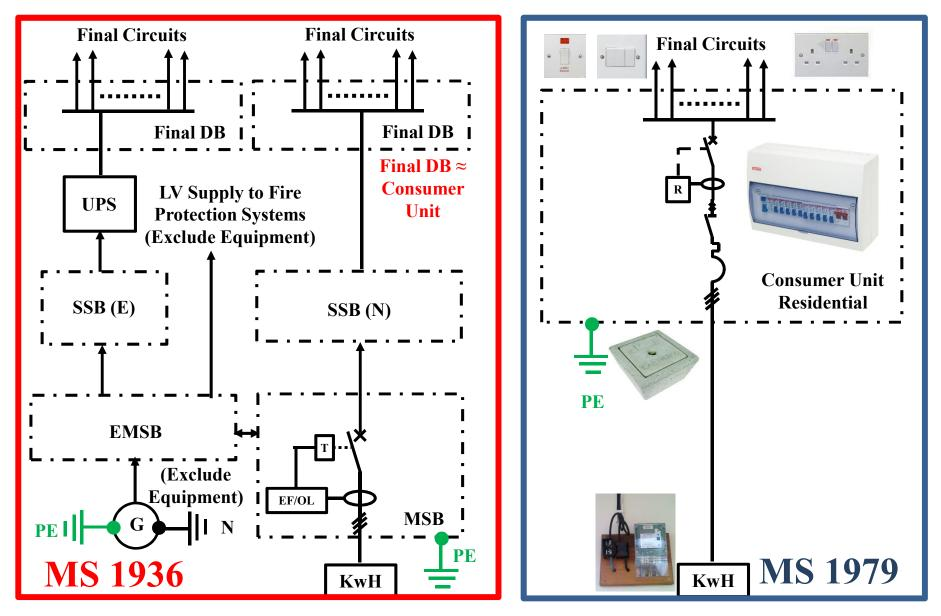
Explosive Atmospheres: IEC 60364 / IEC 60079



Others Installations



Scope of MS 1936 and MS 1979



EC - National Conference on Electrical Safety 2015- 9 Nov 15

Residential Buildings: MS IEC 60364 / MS 1979



Residential Buildings: MS IEC 60364 / MS 1979

Residential

Buildings

Residential Solar PV: *IEC 60364-7-712*

Guard House: *MS IEC 60364*



Fountain: *IEC 60364–7–702* Electric Vehicle Charging: *IEC 60354–7–722*

EC - National Conference on Electrical Safety 2015- 9 Nov 15

Water Heater: *Code of Practice*



Bathroom: IEC 60364-7-701



Fish Tank: *IEC 60364–7–702*

17



MALAYSIAN STANDARD

MS 1979:2007



MALAYSIAN STANDARD

MS 1979:2011 (BM)

ELECTRICAL INSTALLATIONS OF BUILDINGS - CODE OF PRACTICE

Rm.20–00

ICS: 91.140.50, 29.020 Descriptors: practices, electrical installations, buildings, residential houses, dwellings

© Copyright 2007

DEPARTMENT OF STANDARDS MALAYSIA

PEMASANGAN ELEKTRIK DALAM BANGUNAN - KOD AMALAN

Rm.20–00

ICS: 91.140.50; 29.020 Perihal: amalan, pemasangan elektrik, bangunan, rumah kediaman, tempat tinggal

© Hak cipta 2011

DEPARTMENT OF STANDARDS MALAYSIA



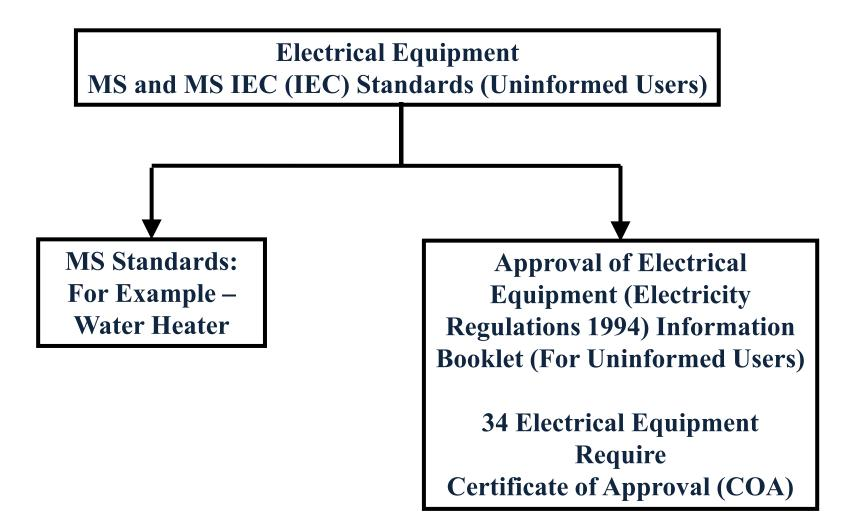
GUIDELINES FOR ELECTRICAL WIRING IN RESIDENTIAL BUILDINGS

Free Download: Energy Commission

2008 EDITION www.st.gov.my

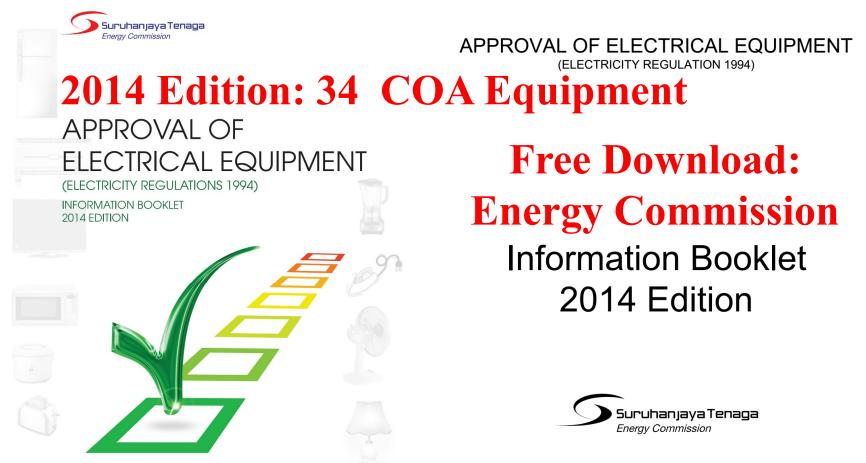
Electrical Equipment: Standards and

Information Booklet



Approval of Electrical Equipment

(Target: Un-informed Users)



Energy Commission, Malaysia Established Under Energy Commission Act 2001 [Act 610]

Energy Commission, Malaysia Established Under Energy Commission Act 2001 (Act 610)

Approval of Electrical Equipment: Cable / Wire

WIRE / CABLE/ CORD (non- armoured) 0.5mm ² to	flexible ; non- 'is designed for use at low voltage ; 'to 'consists of two or three elastomer or PVC insulated cores of multistrand construction ; has a cross-sectional area of each conductor	Polyvinyl chloride (PVC) Insulated flexible cord and cable	MS 2112-5:2009	BS EN 50525-2- 11:2011 or IEC 60227-5:2011
35mm ²		Rubber insulated cord and flexible cables	MS 140:1987 or MS 2127-4	BS EN 50525-2-11- 2011 IEC 60245-1:2008 IEC 60245-4:2011
		PVC-insulated cable (non-armoured) for elec- tric power and supply: - non-sheathed	MS 2112-3:2009	IEC 60227-3:1997
		PVC-insulated cable (non-armoured) for elec- tric power and supply: - sheathed	MS 2112-4:2009	IEC 60227-4:1997

Approval of Electrical Equipment: Cable / Wire

PEKELILING SURUHANJAYA TENAGA NO. RUJUKAN BIL. 03/2012 PENGGUNAAN KABEL KUASA ST/IP/PK/JKKE/ BERSAIZ 1.5MM² JENIS KUPRUM BAGI TUJUAN PENDAWAIAN LITAR LAMPU

TUJUAN

🔵 Suruhanjaya Tenaga

Pekeliling ini adalah bertujuan untuk menjelaskan kepada semua konsultan, kontraktor elektrik, orang kompeten, pengilang dan pengimport kabel, dan semua pihak lain yang terlibat dalam mereka bentuk dan memasang sistem pendawaian pepasangan elektrik, mengenai keperluan penggunaan kabel kuasa bersaiz sekurang-kurangnya 1.5 mm² jenis kuprum (Copper) bagi sistem pendawaian litar lampu di bangunan.

LATARBELAKANG

 Kaedah pemasangan sistem pendawaian bagi litar lampu bersaiz 1.5 mm² jenis kuprum telah ditetapkan dalam Garis Panduan Pendawaian Elektrik di Bangunan Kediaman yang telah dikeluarkan oleh Suruhanjaya Tenaga (ST). Garis panduan tersebut telah dibangunkan selaras dengan kehendak-kehendak Standard Malaysia;

- *i.* MS IEC 60364 Electrical Installations of Buildings
- *ii. MS 1936:2006, Electrical Installations of Buildings- Guide to MS IEC 60364 dan*

iii. MS 1979:2007 - Electrical Installations of Buildings- Code of Practice. Garis panduan ini juga telah pun dimandatorikan melalui pekeliling ST Bil. 2/2008 bertarikh 1 Julai 2008.

3. Bagaimana pun ST mendapati bahawa masih wujud penggunaan kabel kuasa bersaiz kurang dari 1.5 mm² bagi tujuan pendawaian litar lampu di bangunan-bangunan. Sehubungan itu, ST juga mendapati terdapat pengilang
 SuruhanjayaTenaga
 PEKELILING SURUHANJAYA TENAGA BIL. 03/2012
 NO. RUJUKAN

 PENGGUNAAN KABEL KUASA
 ST/IP/PK/JKKE/

 BERSAIZ 1.5MM² JENIS KUPRUM BAGI TUJUAN PENDAWAIAN LITAR LAMPU
 St/IP/PK/JKKE/

kabel tempatan yang masih mengeluarkan kabel-kabel bersaiz 1.25 mm² jenis kuprum bagi tujuan pendawaian tetap.

TINDAKAN YANG PERLU DIAMBIL

 Konsultan, kontraktor elektrik, orang kompeten dan semua pihak lain yang terlibat hendaklah memastikan kabel pendawaian bersaiz sekurang-kurangnya
 5 mm² jenis kuprum sahaja digunakan bagi pendawaian tetap litar lampu.

5. Sumber maklumat dan pengenalan berikut boleh digunakan untuk mengenalpasti sama ada kabel yang digunakan adalah mematuhi standard ditetapkan;

- i. maklumat mengenai kabel di label pada bungkusan kabel;
- ii. tanda *emboss* pada kabel yang mencatitkan saiz, standard dan makmal ujian kabel berkenaan yang diiktiraf; dan
- iii. pemeriksaan fizikal secara terus ke atas keratan rentas kabel yang menunjukkan bilangan lembar pengalir (*cable strands*), jenis pengalir dan penebatnya.
- iv. Standard bagi kabel yang digunakan untuk tujuan pendawaian tetap ialah MS 2112:2009.

6. Penggunaan kabel kuasa bersaiz sekurang-kurangnya 1.5 mm² jenis kuprum bagi tujuan pendawaian litar lampu adalah bagi mengelak daripada berlakunya kepanasan lampau, susutan voltan atau kecacatan pada penebat kabel.

1

2

Approval of Electrical Equipment: Cable / Wire

5uruhanjaya Tenaga	PEKELILING SURUHANJAYA TENAGA BIL. 03/2012	NO. RUJUKAN
	PENGGUNAAN KABEL KUASA BERSAIZ 1.5MM ² JENIS KUPRUM BAGI TUJUAN PENDAWAIAN LITAR LAMPU	ST/IP/PK/JKKE/ Pk.03/2012

7. Sistem pendawaian litar lampu menggunakan kabel bersaiz sekurangkurangnya 1.5 mm² jenis kuprum tersebut perlu dipasang secara berterusan (dari komponen fius (MCB) di papan agihan hinggalah ke poin lampu) tanpa sebarang sambungan.

TINDAKAN PENGUATKUASAAN

8. Semua konsultan, kontraktor elektrik, orang kompeten, pengilang dan pengimport kabel, dan semua pihak yang terlibat dalam mereka bentuk dan memasang sistem pendawaian pepasangan elektrik adalah diingatkan supaya sentiasa mematuhi Pekeliling ST Bil. 2/2008 dan pekeliling ini. Tindakan tegas boleh diambil terhadap mana-mana pihak yang gagal mematuhinya.

Sekian, terima kasih.

(**Datuk Ir. Ahmad Fauzi bin Hasan**) Ketua Pegawai Eksekutif Suruhanjaya Tenaga

Tarikh: 6 Ogos 2012

s.k Pengarah Jabatan Penguatkuasaan & Penyelarasan Kawasan

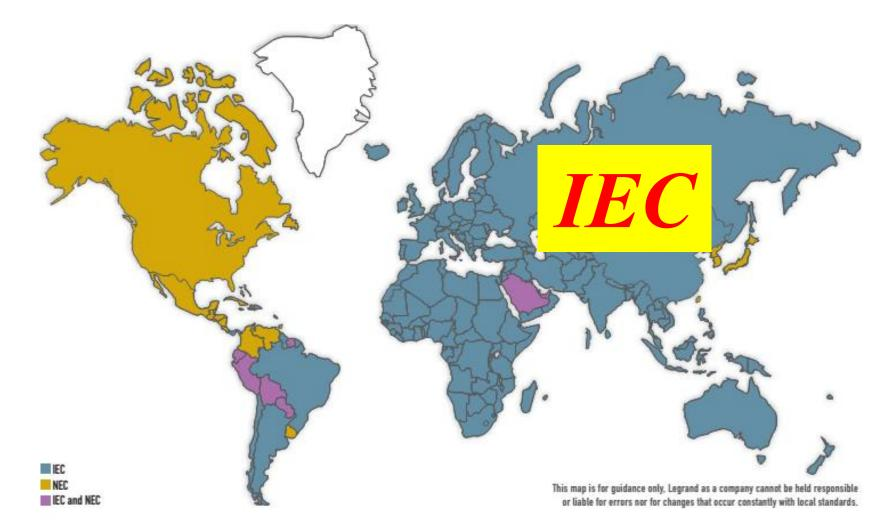
> Semua Ketua Pejabat ST Kawasan, Suruhanjaya Tenaga

3

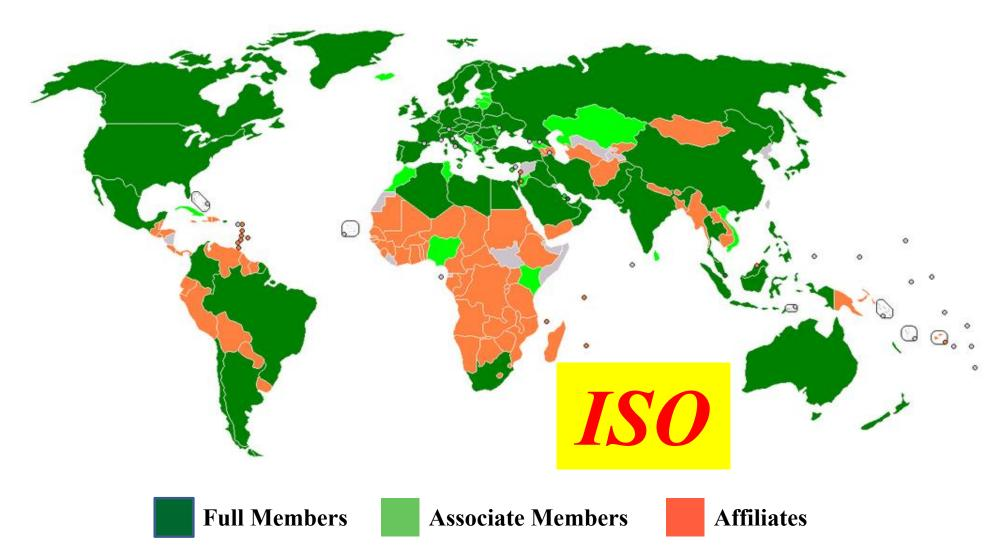
Case Study 1:

Adoption of International Standards

International Standards Harmonization: LV Electrical Installations of Buildings



IEC Standards Users



Adoption of International Standards

and Best Practices

- Malaysia adopts IEC & ISO standards as reference standards
- Adoption, national deviations, guides and code of practices
 - Documented in MS standards
- Example
 - MS IEC 60364: Electrical Installations of Buildings –
 Adoption of IEC 60364 with national deviations
 - MS 1936: Electrical Installations of Buildings: Guide to MS IEC 60364: Non–residential buildings
 - MS 2979: Electrical Installations of Buildings: Code of Practice: Residential buildings
 - Code of practice for water heater

Other International & National Standards

- IEE Wiring Regulations and BS 7671: Requirements of Electrical Installations
 - Unique electrical standards for Malaysia
 - IEE Wiring regulations and BS 7671 can be used prior to year 2008 for new buildings
 - Sarawak still uses IEE Wiring Regulations and BS 7671
- Elements of standards commonly used in Malaysia today
 - IEE Wiring Regulations and BS 7671;
 - National Electrical Code (NEC);
 - JIS (Japan), GB (China), EN (European Union)

Residential Building Standards Timeline

Time Line	(Malaya), Peninsular, FT's & Sabah	The State of Sarawak		
Up to year	IEE Wiring Reg. 1 st – 15 th Ed.	IEE Wiring Reg.1 st – 15 th Ed		
1991	BS 6651 / BS 7430	BS 6651 / BS 7430 .		
Year 1991	IEE Wiring Reg. 1 st – 16 th Ed.(16 th Ed., issued in 1991) BS 6651 / BS 7430			
Year 1992	IEE Wiring Reg. 16 th Ed.: Harmonized with IEC 60364 and became with BS 7671:1992 <i>BS 6651 / BS 7430</i>			
Year 1991 –	IEE Wiring Reg. / BS 7671	BS 7671 BS 6651 /		
Year 2003	BS 6651 / BS EN 62305 (1999) / BS 74	430 BS EN 62305 / BS 7430		
Year 2004 –	BS 7671 / IEC 60364 / MS 1979 (2007)	BS 7671 BS 6651 /		
Year 2007	BS 6651 or MS IEC 62305:2007/ BS	7430 BS EN 62305 / BS 7430		
Year 2008 –	IEC 60364 / MS 1979 BS 6651 /	BS 7671		
Now	MS IEC 62305 (1 Sep 11) / BS 7430	BS EN 62305 / BS 7430		

Case Study: 2 Low Voltage (LV) Electricity Act and Regulations, and Electrical Safety Standards

Act and Regulations: Electrical

Electricity Regulations 1994

P.U.(A) 38/94

ELECTRICITY SUPPLY ACT 1990 [ACT 447] P.U.(A) 38/94 ELECTRICITY REGULATIONS 1994 Incorporating latest amendments - 431/ 2003

ARRANGEMENT OF REGULATIONS

PREAMBLE PART I

Preliminary

1.Citation and commencement. 2.Interpretation.

PART II: INSTALLATION

Registration of Installation

Application for registration of installation.
 Fee for registration of installation.
 S. Inspection and test of installation.
 Fee for inspection and test for installation.
 Fee gister.
 C. cancellation of Certificate of Registration of installation.

Licence for Installation

8. Licence for a public installation.
 9. Licence for a private installation
 10. Fee for a public or private installation.

Supervision and Test of Installation

Approval for commencement of wiring
 Supervision and completion of installation.
 Supervision and completion certificate and The Certificate
 Materian Equipment and where of Insultation
 Apparatus, conductor, accessory, etc.



15. Senerator, motor, unarsourner, etc. 15. Mrane Switchborg Synthesis Commission 19. Arrangement of switchborg in general.

20. Working on a switchboard.21. Switchboard operating at high or extra high voltage.

Underground Supply Line

22. Underground mains and connections.
 23. Joint, connection or termination.

Portable Apparatus

Portable apparatus in general.
 Portable apparatus on a dredge or floating structure.

Installation of Electric Sign

26. Electric sign.
 27. Fireman's switch, notice and transformer.
 28. Steps to be taken by owner or management.



LAWS OF MALAYSIA

REPRINT

Act 447

ELECTRICITY SUPPLY ACT 1990

Incorporating all amendments up to 1 January 2006

Free Download: Energy Commission

PUBLISHED BY THE COMMISSIONER OF LAW REVISION, MALAYSIA UNDER THE AUTHIORITY OF THE REVISION OF LAWS ACT 1968 IN COLLABORATION WITH PERCETAKAN NASIONAL MALAYSIA BHD 2006



Electrical Safety Standards: Generic

- 1. *MS IEC 60335*: Household and similar electrical appliances;
- 2. *MS IEC 60065:* Audio, video and similar electronic apparatus;
- *3. MS IEC 61010:* Equipment for measurement, control and laboratory use;
- 4. *MS IEC 60950:* Information and communication technology equipment;
- 5. *MS IEC 60601:* Medical electrical equipment;
- 6. *MS IEC 60204*: Safety of Machinery
- 7. MS IEC 61508: Functional safety of electrical / electronic / programmable electronic safety related systems
- > IEC 62368 replacing IEC 60065; and IEC 60950
 - No MS IEC adoption yet

Electrical Safety Standards: Specific

- MS 556: Specification for electrical safety code on private electric generator;
- *MS* 949: Code of practice for safety in welding and cutting;
- MS 966: Playground equipment: Part 2: General safety requirements;
- MS 1597: Part 2–73:2003 Household and similar electrical appliances–Safety–Part: 2–73: Particular Requirements for fixed immersion heaters (1st Edition);
- MS 1992: Electronic equipment for use in power installations;

▶ Etc.,

Case Study: 3 Risk Management (Analysis)

Moving Electrical Equipment: Motors

2/3 Consumed by Electric Motors



1 Hp motor can kill a person

Act & Regulations: Safety and Health



LAWS OF MALAYSIA

ACT 139 FACTORIES AND MACHINERY ACT 1967 (REVISED - 1974) Incorporating latest amendment - Act A1268 of the year 2006

1967 (Act No. 64 of 1967)

First: 1977

Second: 2000 Third: 2006

20 June, 1974

1 July 1974

1 February 1970 [P.U.(B) 5/1970]

1974 (Act 139 w.e.f. 1 July 1974)

First enacted : Date of coming into operation : Reprinted :

Revised up to : Date of publication in the Gazette of Revised Edition : Date of coming into operation of Revised Edition:

ARRANGEMENT OF SECTIONS

Long Title

PART I - PRELIMINARY

Free Download: DOSH Malaysia

Section 7C.Service of list of things seized. Section 7D. Appointment, powers and duties of a licensed person. Section 7E. Revocation of licence. Section 7F. Granting of new licence upon revocation. Section 8. Obstruction an offence. Section 9. Confidentiality of information.

PART II - SAFETY, HEALTH AND WELFARE

Section 10. Provisions relating to safety, etc. Section 11. Persons exposed to explosive, inflammable, etc., substances. Section 12. Lifting of weights.



LAWS OF MALAYSIA

ACT 514 OCCUPATIONAL SAFETY AND HEALTH ACT 1994

Date of Royal Assent: Date of publication in the Gazette: Date of coming into operation: 15 February 1994 24 February 1994 25 February 1994

ARRANGEMENT OF SECTIONS

Long Title & Preamble

PART I - PRELIMINARY

Section 1. Short title and application. Section 2. Prevailing laws. Section 3. Interpretation. Section 4. Objects of the Act.

PART Section Section

PART



Sectio

Section 9. Membership of the Council.

Section 10. Second Schedule to apply.

Section 11. Powers and functions of the Council.

Section 12. Appointment of secretary to the Council.

Section 13. Committees.

Section 14. Annual report.

PART IV - GENERAL DUTIES OF EMPLOYERS AND SELF-EMPLOYED PERSONS

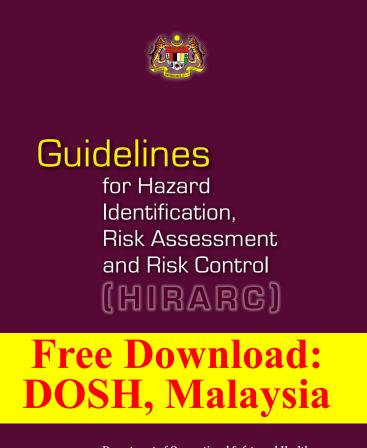
Section 15. General duties of employers and self-employed persons to their employees. Section 16. Duty to formulate safety and health policy. Section 17. General duties of employers and self-employed persons to persons other than their

employees. Section 18. Duties of an occupier of a place of work to persons other than his employees.

EC - National Conference on Electrical Safety 2015-9 Nov 15

37

DOSH Guidelines & COP: Safety and Health



Department of Occupational Safety and Health Ministry of Human Resources Malaysia

2008

JKKP DP 127/789/4-47 ISBN 978-983-2014-62-1 INDUSTRY CODE OF PRACTICE FOR SAFE WORKING IN A CONFINED SPACE 2010

Free Download: DOSH Malaysia

DEPARTMENT OF OCCUPATIONAL SAFETY AND HEALTH MINISTRY OF HUMAN RESOURCES, MALAYSIA

JKKP DP(S) 127/379/3-1

EC - National Conference on Electrical Safety 2015-9 Nov 15

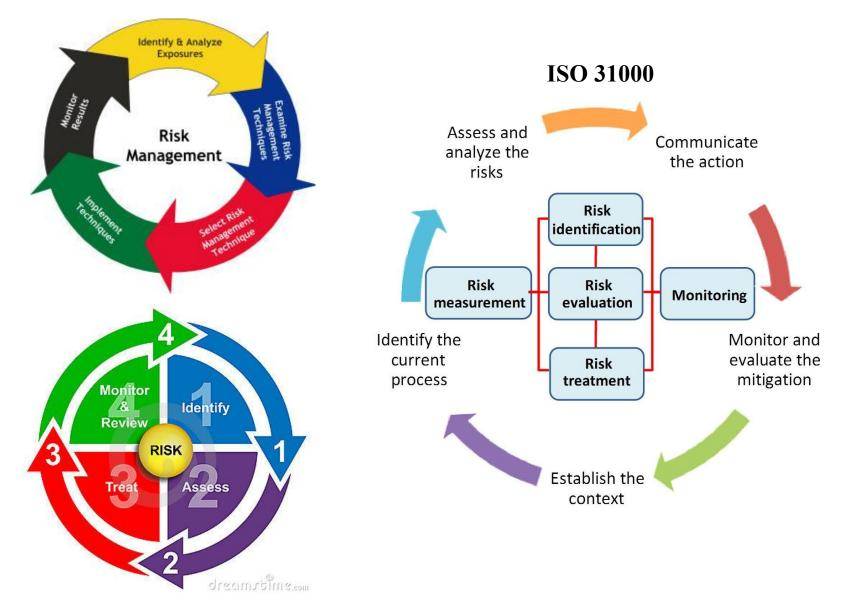
ISO 31000 standard recognized as national risk management standard, worldwide





EC - National Conference on Electrical Safety 2015-9 Nov 15

DOSH, Malaysia, Others



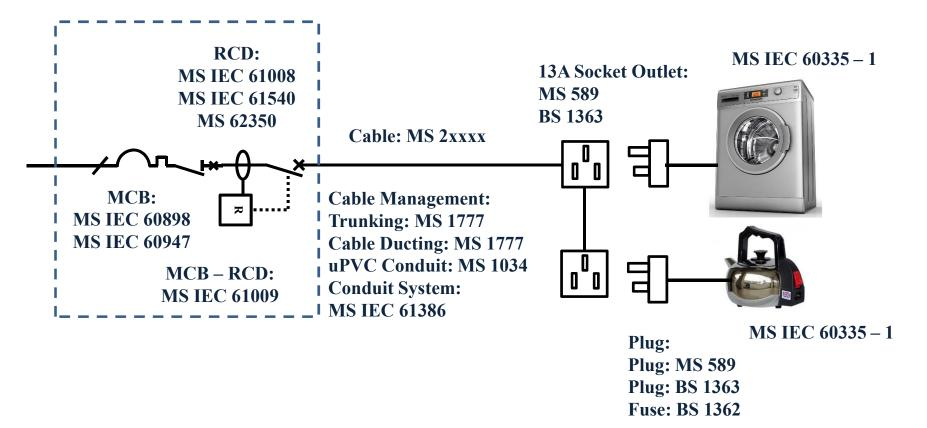
EC - National Conference on Electrical Safety 2015- 9 Nov 15



Case Study: 4 Compliance with Standards and Requirements of Standards

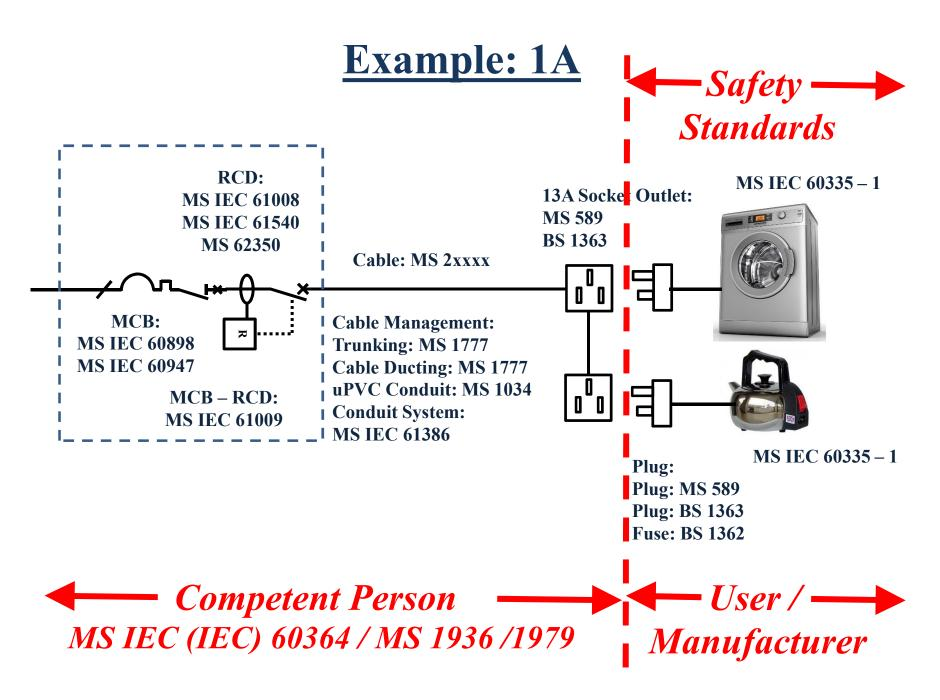
EC - National Conference on Electrical Safety 2015- 9 Nov 15

Example: 1






Comply with Acts and Regulations Comply with Standards



Example 2: Hospital: Pendant/Bedhead Trunking



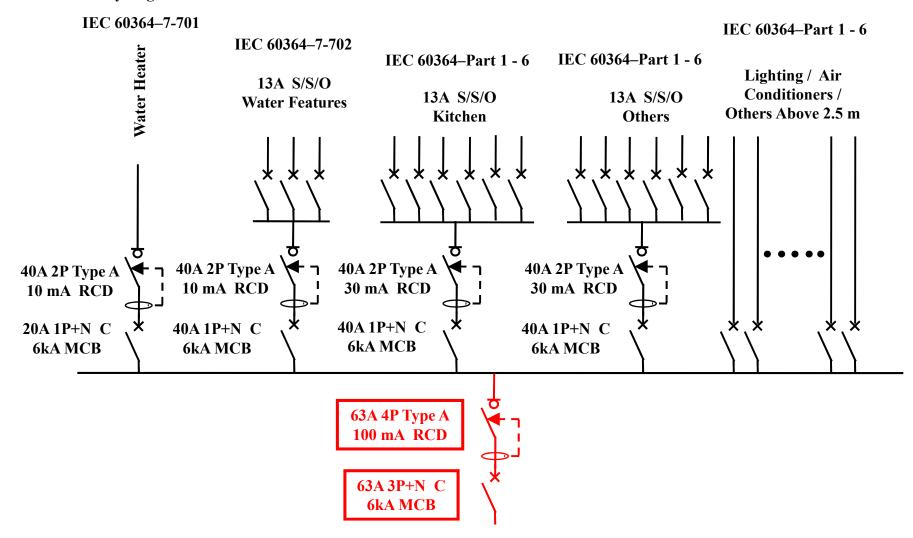
Case Study 5: **Protection Against** Electric Shock and Fire

at

Final Distribution Board / Consumer Unit By Residual Current Device (RCD)

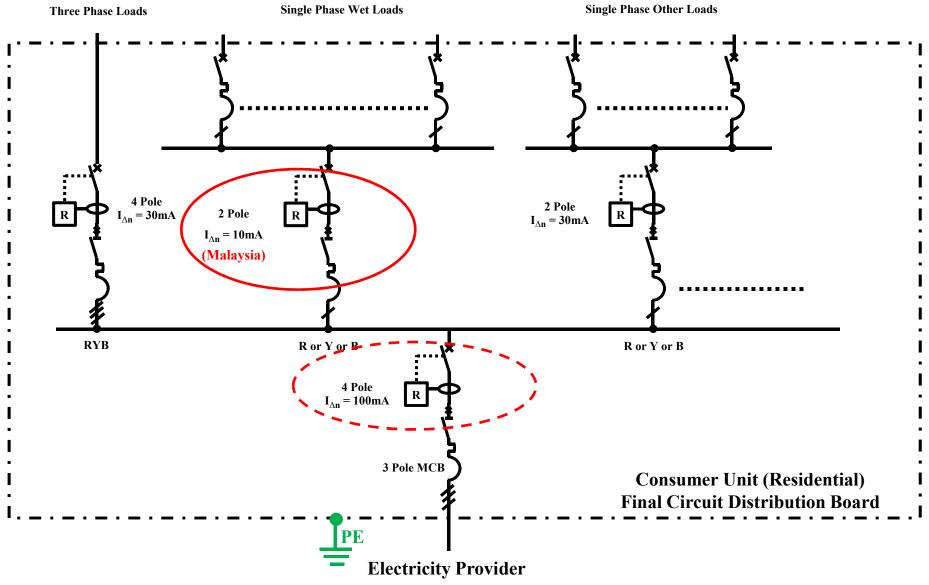
Example: 1

Electricity Regulations 1994



EC - National Conference on Electrical Safety 2015-9 Nov 15

Example: 2



EC - National Conference on Electrical Safety 2015- 9 Nov 15

Notes: MS IEC (IEC) 60364 RCD for Electric Shock Protection Shall have Sensitivity of 30 mA or less

Notes:

Electricity Regulations 1994 RCD for Equipment such as Water Heater and Portable Equipment *Shall have Sensitivity of 10 mA or less*

<u>Notes:</u> Leakage Currents ≥ 260 mA ≈ 300 mA can cause <u>Fire</u>

Notes:

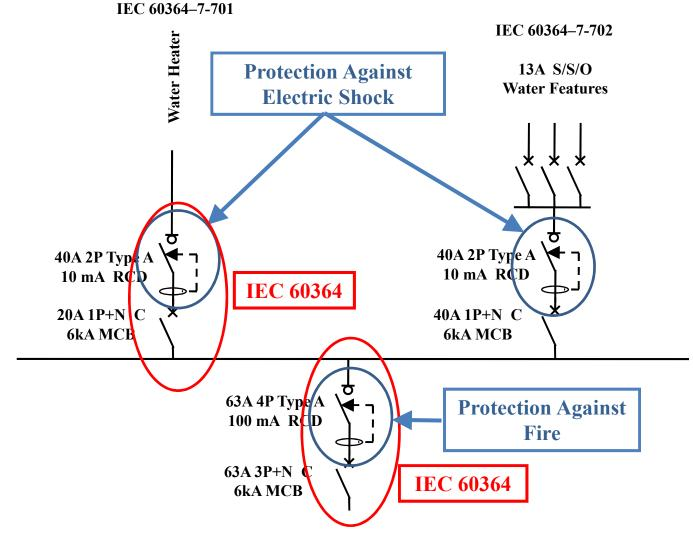
Electricity Regulations 1994 RCD for Fire Protection Shall have Sensitivity of 100 mA or less

Notes:

"Safe" AC Voltage $\leq 50 V_{rms}$ at 50/60 Hz "Safe" DC Voltage $\leq 120 V_{dc} \pm 10\%$ Ripple For Normal (Fixed) Installations only

Electric Shock & Fire Protection

Electricity Regulations 1994



EC - National Conference on Electrical Safety 2015- 9 Nov 15

RCD Standards

- **1. IEC 61008:** Residual current circuit breaker without integral overcurrent protection for household and similar uses (RCCBs)
- 2. IEC 61009: Residual current operated circuit-breakers with integral overcurrent protection for household and similar uses (RCBOs) – Part 1: General rules
- 3. IEC 61540: Electrical accessories Portable residual current devices without integral overcurrent protection for household and similar uses (PRCDs)
- 4. *IEC 61543: Residual current–operated protective devices* (*RCDs*) for household and similar uses – Electromagnetic compatibility

RCD Standards

- 4. IEC 62423: Type B residual current operated circuit breakers without integral overcurrent protection for household and similar uses (Type B RCCBs and Type B RCBOs)
- 5. IEC 62350: Guidance for the correct use of RCDS for household and similar uses
- 6. IEC 60364: Electrical installations of buildings

Open Source References

Free Download



The RCD Handbook

September 2010

BEAMA Guide to the Selection and Application of Residual Current Devices




Schneider Electric Balloy / Non Flored Bod

Deama

Cahier technique no. 114

Residual current devices in LV



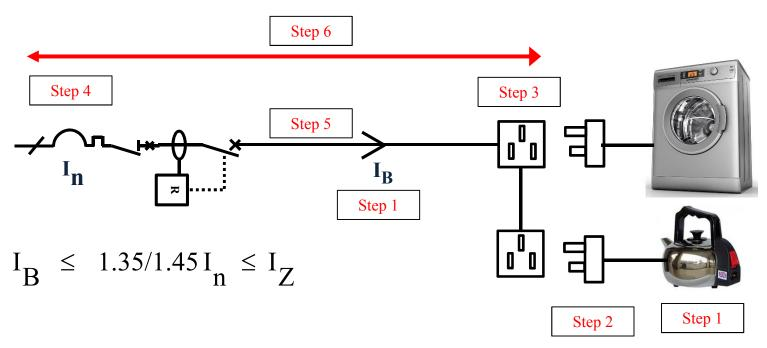


EC - National Conference on Electrical Safety 2015-9 Nov 15

Case Study 6: Protection Against Overcurrent For Final Circuits Sizing of Conductors

Protection and Sizing of Conductors

- > Phase conductors (MS 1936 & MS 1979)
 - To size with coordination with circuit breakers
- > Neutral conductors (MS 1936 & MS 1979)
 - Similar to phase conductor
- Protective earthing conductors
 - By calculation; (MS 1936)
 - By selection (MS 1936 & MS 1979)
 - $\square 1.5 \text{ mm2} \le S \le 16 \text{ mm2} \Longrightarrow Phase \text{ conductor}$
 - \Box 25 mm2 < S 35 mm2 => 16 mm2
 - \Box S > 35 mm2 => S/2 mm2
- Equipotential earthing conductors (MS 1936 & MS 1979)
 - By selection



\succ Step 1: Determine the characteristics of load & Calculate I_B

- V, kVA, power factor, inrush current;
- Maximum demand and diversity factor: Refer to Tables A & B of Electricity Regulations 1994
- \circ Calculate I_B: The current for which the circuit is designed

- Step 2: Sizing protective BS 1362 fuse
 - o 1, 2, 3, 5, 7, 10, 13A
- Step 3: Selecting power outlets



- 13A socket outlets (Usually de-rated to 10A load);
- CEE sockets, MCB, MCCB termination box; etc.,

- Step 4: Selecting CB: Example MCB
 - Step 4A: Select the nominal current of the CB

$$I_B \leq I_n$$

 I_n = Nominal current of the CB, 6/10/16/20/30/40/50/63 A I_B = Current for which the circuit is designed, full load current

- Step 4B: Select the type of MCB
 - Type B: Inrush $< 3 \times I_n$
 - Type C: Inrush $< 5 \times I_n$
 - Type D: Inrush $< 8 \times I_n$

- Step 5: Selecting the cable
 - Step 5A: Determine the continuous current of the $\frac{cable}{1.35/1.45 I_n} \leq I_z$

 I_n = Nominal current of the CB I_Z = Max. continuous current – carrying capacity of cable

- Step 5: Selecting the cable (Continue)
 - Step 5B: Determine the nominal current of the cable

$$I_{Z-nominal} \ge \frac{I_{Z}}{C_a \times C_g \times \dots}$$

• $C_a = Correction factor for ambient temperature;$

 $\bullet C_g = Correction factor for grouping; etc.,$

Table 5. Required space factor for cable management system			
Cable Management System	Minimum Space Factor (%)		
Conduit	40		
Trunking	45		
Others	Per Professional Electrical Design Engineer's Instruction		

Space factor is defined as follows:

Sumof cross section areas of cables (include insulation)

Internalcross section areas of conduits/trunkings

EC - National Conference on Electrical Safety 2015- 9 Nov 15

Step 6: Voltage drop calculation

%	5 %			
%	8 %			
NOTES:				
1. The voltage drop within final circuit shall not exceed that of 1 %.				
2. Where the wiring systems of the installation are longer than 100 m, the voltage drop above may be increased by 0.005 % per meter of the wiring system beyond 100 m without this increase being greater than 0.5 %.				
3. The voltage drop is determined from the demand of the current. By using equipment load current, applying diversity factors where applicable, or from the value of the design current (IB) of the circuit.				
	age dro s increa			

Table 8. Allowable voltage drop

EC - National Conference on Electrical Safety 2015- 9 Nov 15

Conductors in Parallel

> Not permitted

Protection Against Short – Circuit Current

- Short circuit is a limiting conditions of overload where
 - \circ The fault current is relatively high at kA;
 - The short circuit protective CB shall clear the short circuit fault within a short time
- Overload CB can protect against short circuit fault provided it has a breaking capacity > perspective short – circuit current of the protected circuit
- Coordination of overload and short circuit protection shall ensure the let through energy of the short circuit device does not exceed that which can be safely withstood by the overload devices

Sizing PE and EB Cables

Table 11. Minimum cross-sectional areas of earthing conductors buried in the soil

Type of earthing conductors	Mechanically protected	Mechanically unprotected
Protected against corrosion	2.5 mm ² Cu	16 mm ² Cu
	10 mm ² Fe	16 mm ² Fe
Not protected against	t 25 mm ² Cu	
corrosion	50 mm ²	Fe 📎

Sizing PE Cables

Table 13. Minimum cross-sectional area of protective conductors

Cross-sectional area of	Minimum cross-sectional area of the corresponding protective conductor (mm ²)				
line conductor S (mm ²)	If the protective conductor is of the same material as the line conductor	If the protective conductor is not of the same material as the line conductor			
S ≤ 16	s	$\frac{k_1}{k_2} \times S$			
16 < S ≤ 35	16	$\frac{k_1}{k_2} \times 16$			
$S > x \frac{S}{2}$	<u>s</u> 2	Real Providence of the second			
 where k₁ is the value of k for the line conductor, selected from table A.54.1 of IEC 60364-5-54 or from the tables in IEC 60364-4-43, according to the materials of the conductor and insulation. k₂ is the value of k for the protective conductor, selected from Tables A.54.2 to A.54.6 of IEC 60364-5-54 as applicable. 					

EC - National Conference on Electrical Safety 2015- 9 Nov 15

Sizing EB (Supplementary) Cables

Table 12. Minimum CSA of Supplementary Equipotential Bonding Conductor (mm²)

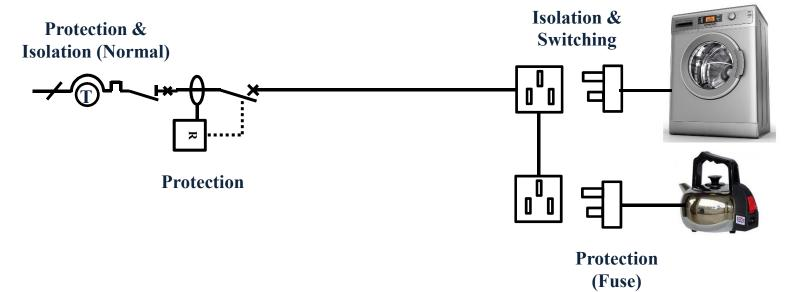
Connecting	Sheathed or Mechanically Protected	Not Mechanically Protected
Two (2) Exposed– conductive– parts	> ½ of the smaller protective conductor connecting to the exposed–conductive–part	<u>></u> 4 mm²
Exposed–conductive–part to extraneous–conductive– part	> ½ of the smaller protective conductor connecting to the exposed–conductive–part	<u>≥</u> 4 mm²
Two (2) extraneous-parts	<u>></u> 2.5 mm ²	<u>≥</u> 4 mm²

Case Study 7:

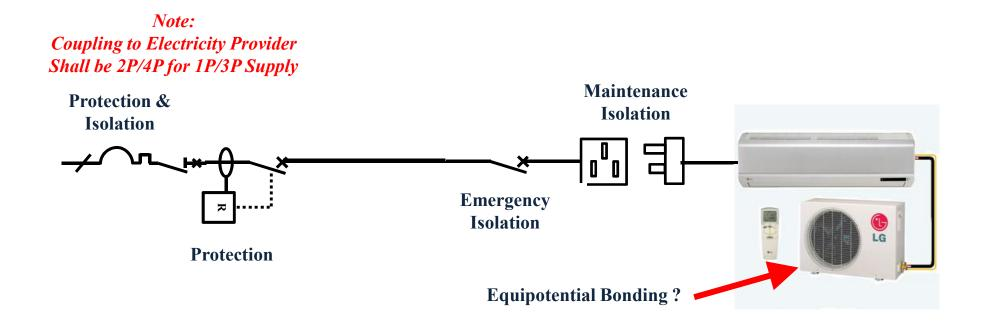
Isolation, Switching and Control

Isolation, Switching and Control

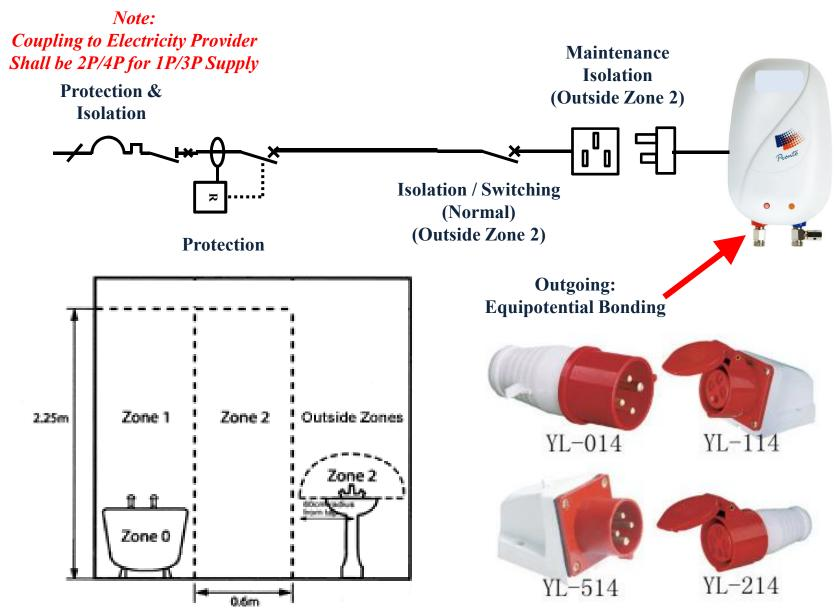
Note: Coupling to Electricity Provider Shall be 2P/4P for 1P/3P Supply



Isolation, Switching and Control



Isolation, Switching and Control



EC - National Conference on Electrical Safety 2015- 9 Nov 15

Isolation, Switching and Control



Public Awareness and Training, Workshops and Seminars *Target Audience Focus*

Energy Commission







EC - National Conference on Electrical Safety 2015- 9 Nov 15

Energy Commission – UMPEDAC

REGISTRATION FORM

I would like to attend the ONE (I) day Workshop on Inspection and Testing of Low Voltage Electrical Installation in Compliance to IEC 60364/BS 7671 Chapter 6 on 7th December 2015 at Auditorium, Suruhanjaya Tenaga, Putrajaya.

Name & Designation:
Organization:
Correspondence Address:
Tel:
Email:
Crossed Cheque No. & Bank:

FEE & PAYMENT METHOD

•Fees: RM450.00 (inclusive of GST) per participant.

•The fees include course materials and meals only.

•All payment can be made via Crossed Cheque payable to "GLOBAL INSIGNIA SDN. BHD." at UMPEDAC, Level 4, Wisma R&D, Jalan Pantai Baharu, University of Malaya, 59990 Kuala Lumpur.

•Payments can also be made by Bank Transfer to account CIMB Bank Berhad 80-0129617-9 and submit the proof of payment to Pn. Attisa at attisa@um.edu.my

•Complete participation forms and full payments must be made before 16th November 2015.

•Kindly contact 03-22463251 (Pn. Liyana) for more information.

ORGANIZER



UM Power Energy Dedicated Advanced Centre (UMPEDAC) was established in 2000 as a research laboratory in University of Malaya to specialize in power and energy related

fields. Founded by Prof Dr Nasrudin Bin Abd Rahim, UMPEDAC has grown rapidly over the years. From 2009, UMPEDAC has been consistently recognized as a Higher Institution Centre of Excellence (HICoE) by the Malaysian Ministry of Higher Education. UMPEDAC is also the first HICoE in Engineering Cluster. The core businesses of UMPEDAC include conducting high impact research (covering fundamental research, development of lab-scale prototype and commercializing the final product), offering consultancy services to the power and energy industry, organizing technical courses and trainings in engineering skills, conducting Postgraduate Programs (PhD, MPhil, and taught courses), and also offering Specialist Research Facilities in Solar Energy. This course will be organized by UMPEDAC through its spin-off company, Global Insignia Sdn. Bhd.

CO-ORGANIZER

Suruhanjaya Tenaga The Energy Commission is a statutory body established under the Energy Energy Comn Commission Act 2001. The Energy Commission is responsible to regulate the energy sector, in particular the electricity supply and piped gas supply industries. The Energy Commission ensures that the supply of electricity and piped gas to consumers is secure, reliable, safe and at reasonable prices.

SUPPORTING ORGANIZATION



International Copper Association Southeast Asia Copper Alliance

Headquartered in New York, and with over 35 offices around the world, the International Copper Association (ICA) is a not-forprofit organization dedicated to promoting the correct application and efficient usage of copper, mostly used for its high electrical conductivity. ICA is also a knowledge partner for the upgrading of standards and skills of professionals in industry.





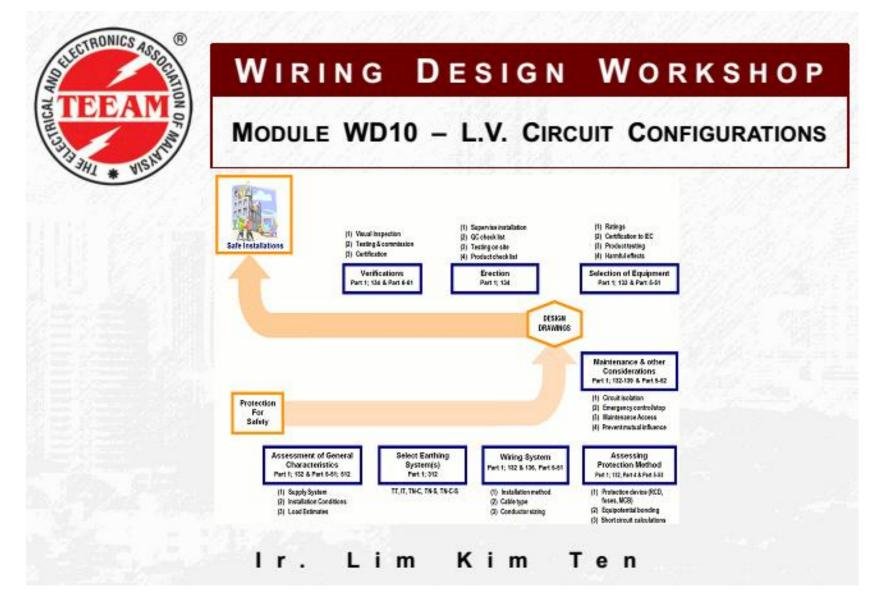
Venue: Auditorium, Suruhanjaya Tenaga, Putrajaya Date: 7th December 2015

SIRIM: Public Comments

SHAH ALAM CONVENTION CENTRE			Tentative Program 16 JUNE 2015	
Introduction	NY 1	Time	Activity	
MS 1936:2007 ELECTRICAL INSTALLATIONS OF BUILDING – GUIDE TO MS IEC 60364 and MS 1979: 2007 ELECTRICAL INSTALLATIONS OF BUILDINGS - CODE OF PRACTICE were first published in 2007 and have been cross-referred to in the Technical instruction 1/2008 for electrical installations on buildings, issued by the Energy Commis-	IN THE PROCESS TO GET CCD AND CDP/ PDP POINTS	0830 • 0900	Arrival and Registration	
sion (ST). Since their year of publication, MS 1936, MS 1979 and their mother-source MS IEC 60364 have been used as the mandatory standards for electrical installations on buildings in Malaysia. Any design and/or electrical (wing) installation done by a designer/practitioner referring to other documents than those cross referred to in the	Z	0900 - 0915	Opening remarks by YBhg. Datuk Fadilah Baharin Director General, Standards Malaysia	
a designer/practitioner referring to other documents than tridse cross referred to in the ST Technical Instruction 1/2008 could be proven to be unlawful, should it come under the sorutiny of any form of legal or professional practice.		0915 - 0945	Overview on the Development/Review of MS 1979 MS 1936; by Ir Rocky H.T. Wong (Chairman of TEEAM's SWO)	
More than 5 years have lapsed and it is now time to review the two Malaysian Standards. The Technical Committee (TC) on Electrical Installation, Protection and Insulation	Target groups			
Practice, intends to solicit designers'/practitioners'/stakeholders'/professionals' and parties involved in electrical installations on building in Malaysia. All views are welcomed as it has been recognized that various technical and engineering standards are the result of converged censuses among practitioners/stakeholders and the public.	ContractorsEngineers	0945 - 1045	Presentation on MS 1979 by Ir Yau Chau Fong an Ir Lee Cheng Pay	
TC on Electrical Installation, Protection and Insulation Practice which developed the MS	Wiremen Chargemen	1045 -	Morning Tea	
referred to in this event was established within the Malaysian Standards Development System under the purview of Standards Malaysia, a government agency under the	Electricians	1100		
Ministry of Science, Technology and Innovation (MOSTI). TC on Electrical Installation, Protection and Insulation Practice which developed this Malaysian Standard was	 Manufacturers 	1100 -	Continue with presentation on MS 1979 and Q & J	
managed by The Electrical and Electronics Association of Malaysia (TEEAM) in its	 Developers 	1145	session	
capacity as an authorised Standards-Writing Organisation.	 Academia Government agencies 	1145 -	Presentation on MS 1936 by Ir Lim Kim Ten, Dr O	
Registration	Local authorities	1230	Hang Seng and Ir Lee Yuan How	
FREE OF CHARGE		1230 -	Lunch Break	
		1400		
Contact Us		1400 -	Continue with Presentation on MS 1936 and Q & session	
Telephone:	(TTTT ULL	1530	session	
03-5544 6127 (Rohayah) 03-5544 5114 (Asikhin) Fax: 03-5544 6114		1530 -	Wrap-up of session by Ir Rocky H.T. Wong	
Email:	A CHARGEN	1600		
rohayah@sirim.my /asikhin@sirim.my		3	Tea Break/Networking Session & End	

EC - National Conference on Electrical Safety 2015- 9 Nov 15

TEEAM



EC - National Conference on Electrical Safety 2015- 9 Nov 15

The Institution of Engineers, Malaysia (IEM)



THE INSTITUTION OF ENGINEERS, MALAYSIA

Bangunan Ingenieur, Lots 60/62, Jalan 52/4, PetiSurat 223 (Jalan Sultan), 46720 Petaling Jaya, Selangor Darul Ehsan Tel : 03-79684001/2 Fax : 03-79577678 E-mail : <u>roselein@iem.org.my</u> IEM Homepage: <u>http://www.myiem.org.my</u>

1 DAY COURSE ON "RCDs"

Organised by: Electrical Engineering Technical Division BEM APPROVED CPD/PDP HOURS: 6.5 IEM15/HQ/384/C

Date: 13th November 2015 (Friday)

Time: 9.00am to 5.30pm

Venue: CS & TUS Lecture Hall, 2nd Floor, Wisma IEM, PJ

SYNOPSIS

This course will focus on all the relevant IEC/MS standards on RCDs (such like MS IEC 61008 RCCB and MS IEC 61009 RCBO) in design, technology, selection and installation.



SPEAKER'S BIODATA

Mr. Dahari Mat Siran is currently the Marketing Manager of Hager Engineering, an international electrical company based in Germany and France. He graduated with Degree in Electrical Engineering from Monash University,

Melbourne, Australia in 1991. He has started his carrier with Schneider Scott & English (Schneider Electric) as a Technical Engineer for 5 years. He has more than 20 years' experience in electrical industry, with good knowledge of sales and marketing function, experienced presenter and trainer. He is familiar with LV electrical protection system, electrical control, wiring accessories and building automation system, especially the European Installation Bus (EIB/KNX). He is also involved intensively in the Working Group and Technical Committee for developing Malaysian Standard (MS) for LV electrical installation, distribution and switching. He also the Chairman for Electrical Safety and Quality Committee, TEEAM.

Ir. Yau Chau Fong Chairman, Electrical Engineering Technical Division

Cancellation Policy

IEM reserves the right to postpone, reschedule, allocate or cancel the course. Full refund if cancellation is received in writing more than 7 days before start date of the event. No cancellation will be accepted prior to the date of the event. However, replacement or substitute may be made at any time with prior notification and substitute will be charged according to membership status.

Reply slip (Fax to : 03-7957 7678) **1 DAY COURSE ON " SECURITY SYSTEM"** Chairman, Electrical Engineering Technical Division, IEM I/We wish to enroll the following person(s) to the Seminar on **13th Nov 2015 (Friday)**

	PROGRAMME
09:00- 10:30am	1) Standards a. All relevant IEC/MS standards b. ST/SIRIM/JKR requirement 2) RCD range a. All types of RCDs
10:30- 10:45am	BREAKFAST
10.45- 12:30pm	1) RCCB & RCBO a. Definition and introduction b. Usage 2) Selection guide a. Important parameters of RCCB & RCBO b. Labeling and Marking
12:30 – 1:00pm	LUNCH
1:00 – 3.30pm	Type and class a. Types: AC, A, B & F b. Class: G & S
3:30 -3.45pm	TEA BREAK
3:45 – 5.30pm	Drawing and Symbols 7. Common errors in circuit design 8. Tripping and the solutions 9. Testing methods 10. Conclusion

M Graduate	RM 250.00	RM 300.00
Vember	(Online)	(Normal)
IEM Corporate	RM 400.00	RM 450.00
Member	(online)	(normal)
Non IEM Member	RM 550.00	RM 600.00
	(online)	(normal)

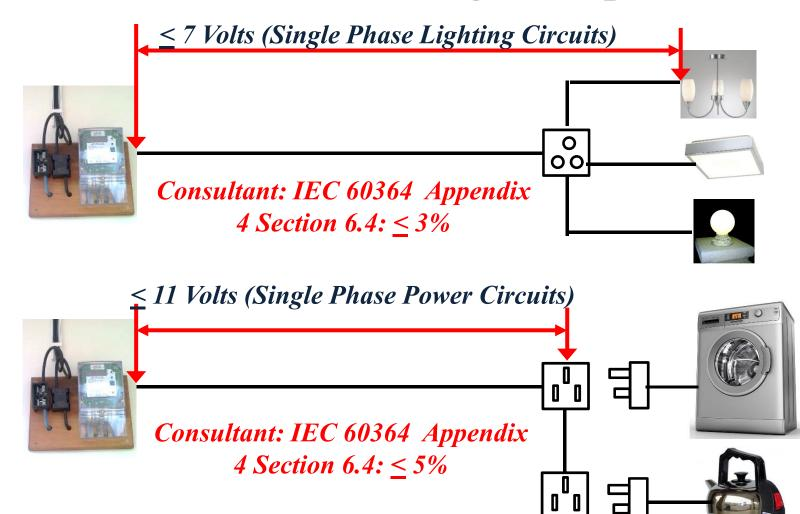
PERSONAL DATA PROTECTION ACT

I have read and understood the IEM's Personal Data Protection Notice published on IEM's website at http://www.myiem.org.my" and I agree to IEM's use and processing of my personal data as set out in the said notice.

EC - National Conference on Electrical Safety 2015- 9 Nov 15

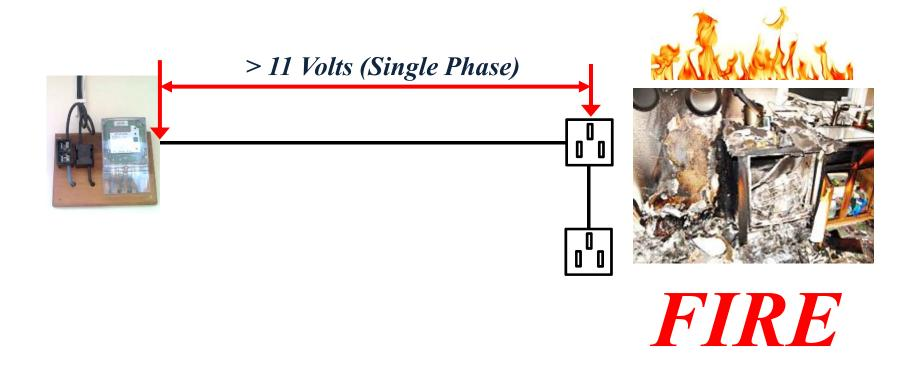
Audience Focus:

Permitted Voltages Drops



Audience Focus:

Permitted Voltages Drops



YOU are responsible For *your Safety*

"Survival" Voltage:

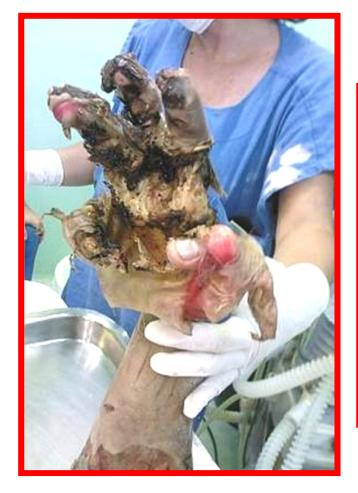
Guinness Book of World Records

- *Harry F. Mcgrew (Huntington Canyon, Utah, USA*
 - Direct contact with a <u>340,000 volt</u> transmission line and survived
- Brian Latasa (Griffith Park, Los Angeles, USA)
 - Received a <u>230,000 volt</u> shock and survived



"Survival" Voltage:


Guinness Book of World Records





"Survival" Voltage:

Guinness Book of World Records



EC - National Conference on Electrical Safety 2015- 9 Nov 15

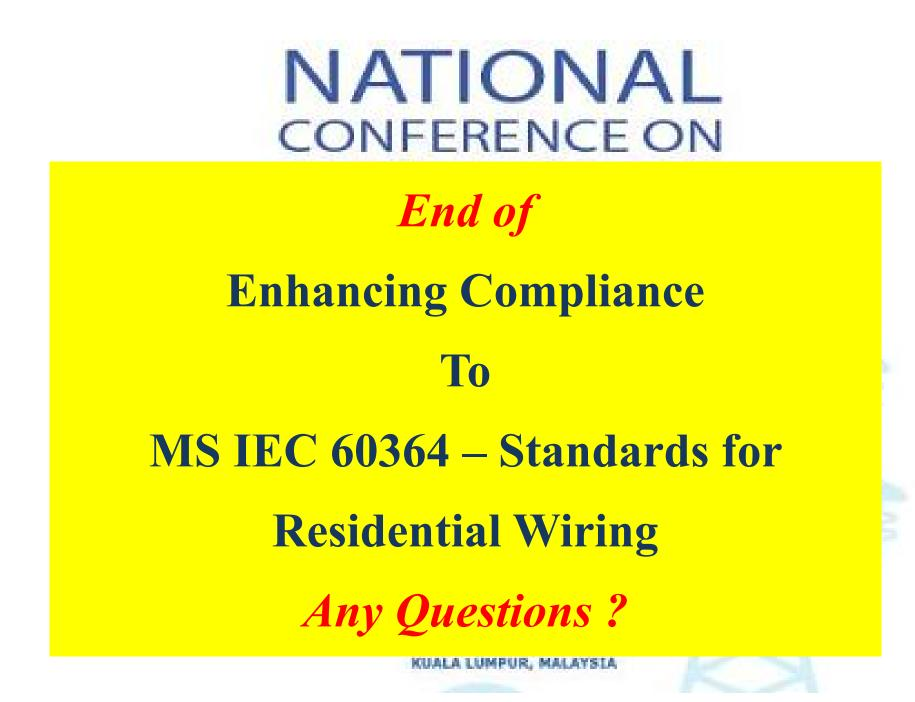
Your Safety Depends on You:

Your Choice









EC - National Conference on Electrical Safety 2015-9 Nov 15