# **Household Expenditure on Energy**

monum

14444 minutes

#### **Chirawat Poonsab**





## Content

Background

Coverage

Data Collection



Sample Design





#### Background

- National Statistical Office (NSO) first conducted the Household Energy Consumption Survey in 1984
- The questionnaire was attached to the Labor Force Survey and continually conducted for 2 years
- In 1986, the survey items were a part of expenditure questionnaire of the Household Socio-Economic Survey (HSES)
- SES was conducted every 2 years, and from 2006 onwards NSO has conducted the survey annually



#### Coverage

Covered all private, noninstitution households residing in all provinces

Both municipal and non-municipal areas

Excluding households of foreign diplomats and other temporary residents



## **Data Collection**

Collected by an interviewing method every month

The reference period is the month before the month in which the interview was conducted

For example, an interview was taken place in July, 2017; hence, the reference period referred to "1st to 30th June, 2017"



## **Survey Content**

General information of household members such as, number of household member, sex, age, education, marital status, employment, etc.



Household expenditure includes consumption expenditure and non-consumption expenditure



**\*** Expenditure on energy includes expenditure on petroleum products and other products



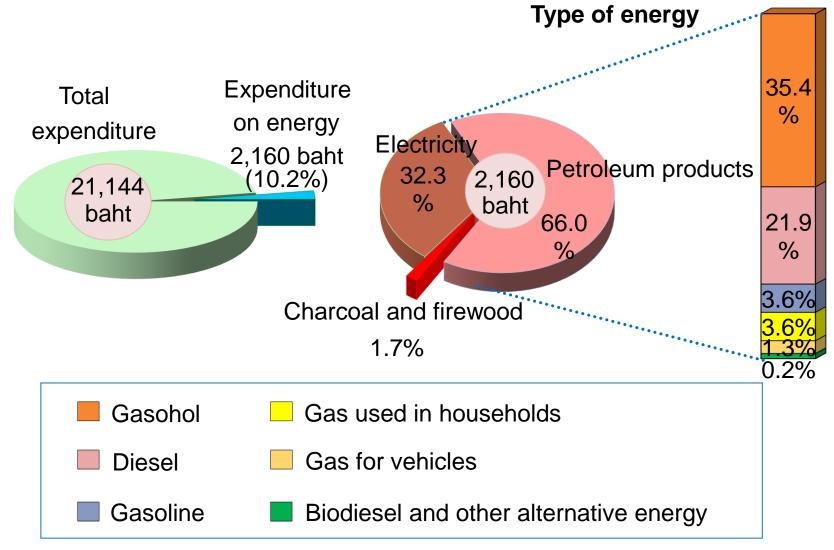


#### **Sample Design**

- Stratified Two-stage Sampling
  - Provinces were considered to be constituted strata, altogether 77 strata
  - Each stratum was divided into municipal areas and non-municipal areas
  - The primary sampling unit was enumeration area (EA)
  - Private households were the ultimate sampling unit (52,000 households)

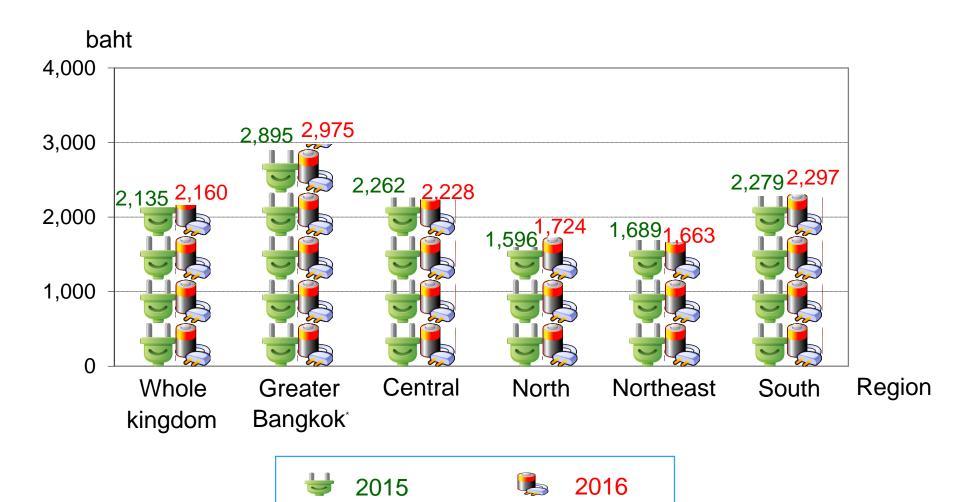
C

Average monthly household expenditure on energy by type of energy, 2016

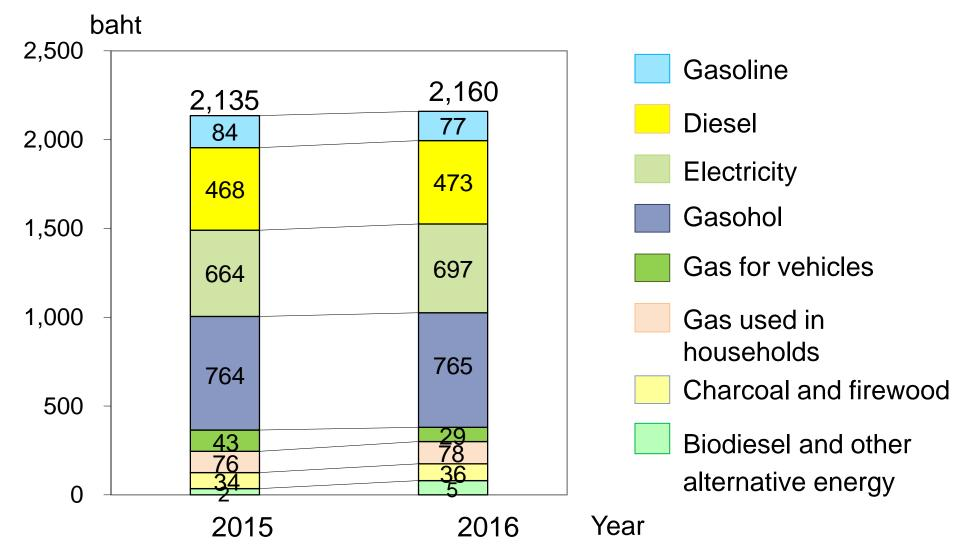


C

Comparing average monthly household expenditure on energy by region: 2015 - 2016



Comparing average monthly household expenditure on energy by type of energy: 2015 - 2016

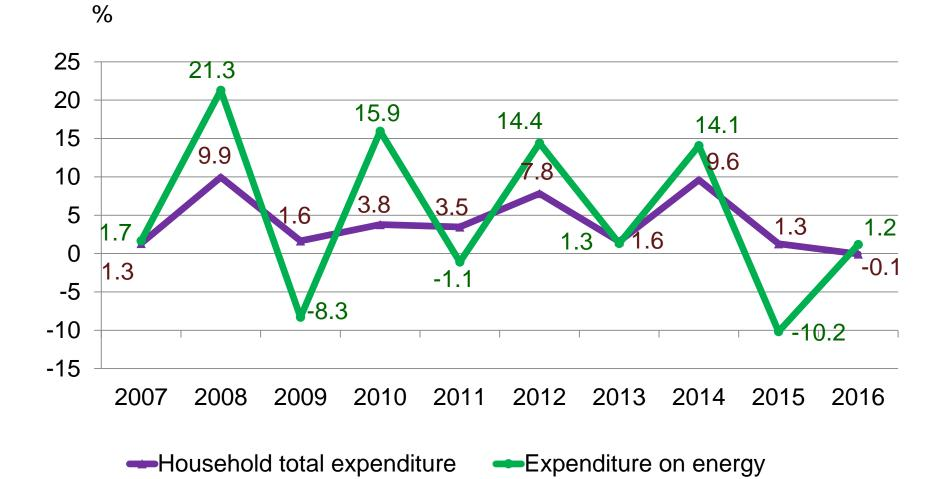


Share of monthly household expenditure on energy by type of energy and household expenditure quintile, 2016

ltem	Overall	Household expenditure quintile				
		1st gaup	2nd goup	3rd goup	4thgroup	5th group
Total expenditure on energy (baht)	2,160	601	1,112	1,616	2,473	4,997
Share of expenditure on energy	100.0	100.0	100.0	100.0	100.0	100.0
<b>Retroleumproducts</b>	660	<b>47<u>.</u>9</b>	59.9	646	<b>68.</b> 6	68.9
Geoline	36	42	4 <u>0</u>	36	<u>3</u> 6	34
Desel	21 <u>.</u> 9	4 <u>6</u>	1 <u>3</u> 6	21.1	272	235
Geschol	354	346	361	34.1	324	37.2
Gesfor vehides	1.3	00	0.4	0.6	1.1	22
Gesueed in households	36	4 <u>5</u>	57	51	41	23
Bodiesel and other	02	0.0	01	01	02	0.3
aterrative energy						
Other products	340	521	40.1	354	31.4	31.1
Heatricity	323	431	356	331	30.5	308
Charcoal and firewood	1.7	<u>9</u> 0	4 <u>5</u>	23	<u>0</u> 9	0.3

C

Percentage change of household total expenditure and expenditure on energy, 2007-2016



12

Comparing expenditure on gasoline and gasohol, 2006 - 2016

baht 2012 2013 2014 2015 2016





