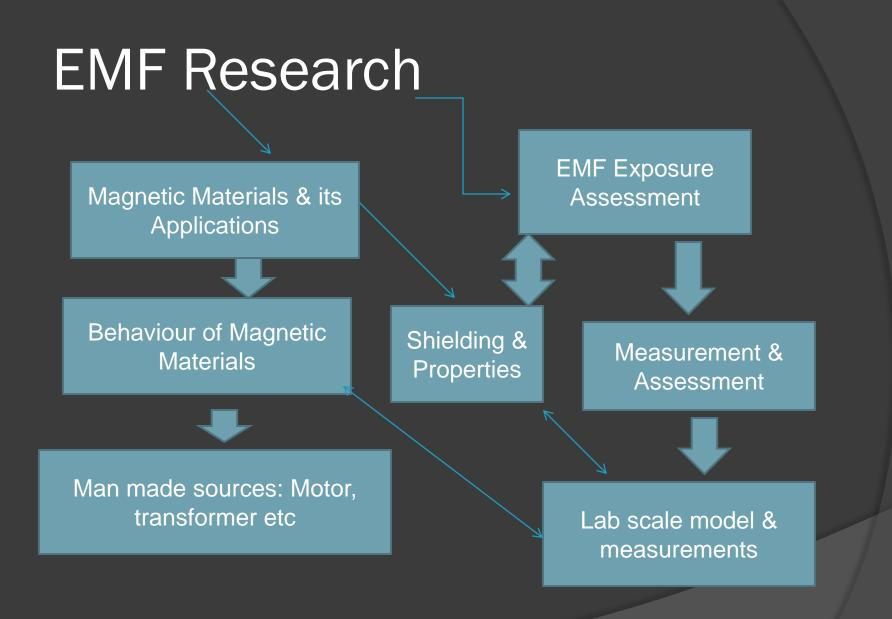


EMF RESEARCH AT THE UNIVERSITY OF MALAYA

(KAJIAN-KAJIAN SAINTIFIK BERKAITAN MEDAN ELEKTROMAGNET YANG TELAH DILAKUKAN)

> Dr Wan Nor Liza Mahadi Electromagnetic Radiation and Devices Research (EMRD) Team Faculty of Engineering University of Malaya



Exposure Assessment

Source Identification

Measurement Method

Assessment & Analysis

Validation between Simulated & Measured Values



<u>Magnetic field exposure at U.M service substations</u> <u>UMRG Long Term Grants (2009-2010)</u>

The objectives:

- To determine the safety levels of service substations which located at various faculties of UM.
- The criteria for the EMF measurements are: a.> stand alone substation b.> in-building substation c.> Transformer specifications





Sources of EMF in UM



a.) Stand Alone Distribution S/S





b.) In-building Distribution S/S

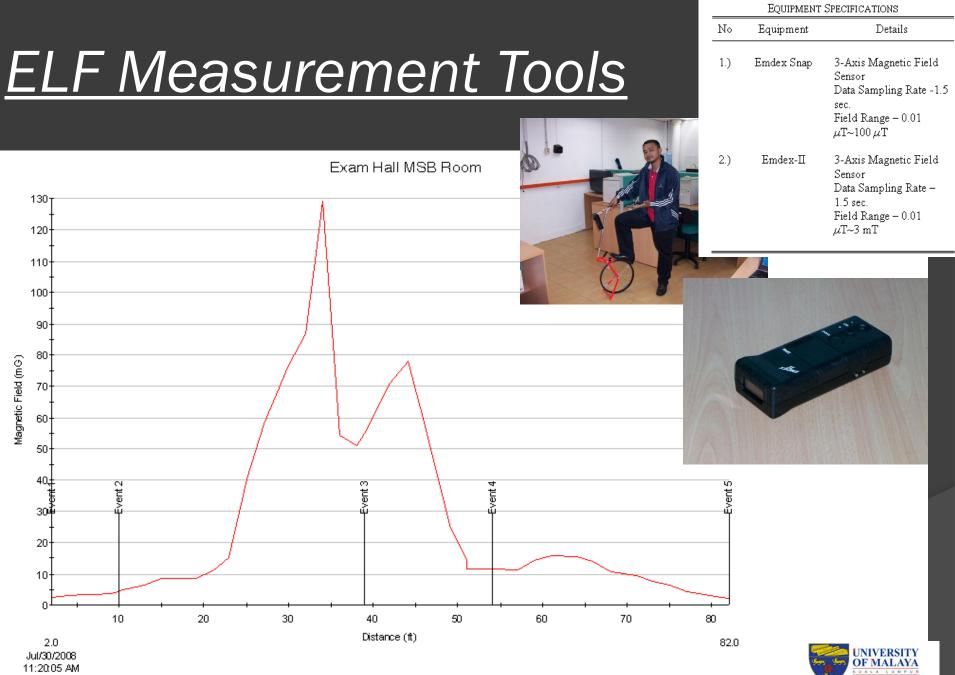
c.) Oil Insulation Type Transformer





ELF Exposure Measurements in UM

	Faculties and General Buildings	No. of	Days/Hours	Remarks
	_	Substations	_	
a.	Faculty of Engineering	5	half day (3 to 4	Start at 11:00 a.m to 3:00
			hours)	p.m
Ъ.	Faculty of Built Environment	1	halfday (3 to 4	Start at 11:00 a.m to 3:00
			hours)	p.m
C.	Faculty of Medicine &	5	halfday (3 to 4	Start at 11:00 a.m to 3:00
	Dentistry		hours)	p.m
đ.	Faculty of Science	б	halfday(3 to 4	Start at 11:00 a.m to 3:00
			hours)	p.m
e.	Faculty of Economics	3	halfday (3 to 4	Start at 11:00 a.m to 3:00
			hours)	p.m
f.	Faculty of Languages &	1	halfday(3 to 4	Start at 11:00 a.m to 3:00
	Linguistics		hours)	p.m
g.	Faculty of Art & Social Science	2	halfday(3 to 4	Start at 11:00 a.m to 3:00
			hours)	p.m
h.	Faculty of Education	1	halfday(3 to 4	Start at 11:00 a.m to 3:00
			hours)	p.m
i .	Faculty of Business &	1	1 (3 to 4	Start at 11:00 a.m to 3:00
	Accounting	I Total –	: 39 s/s (3 to 4	p.m
j.	Faculty of Computer Science &		000/0(3 to 4)	Start at 11:00 a.m to 3:00
	Information Technology	1	nours)	p.m
k.	Faculty of Law	1	half day (3 to 4	Start at 11:00 a.m to 3:00
			hours)	p.m
1.	Main Library	1	half day (3 to 4	Start at 11:00 a.m to 3:00
			hours)	p.m
m.	Academy of Malay Studies	1	halfday(3 to 4	Start at 11:00 a.m to 3:00
	(APM)		hours)	p.m
n.	Academy of Islamic Studies	1	half day (3 to 4	Start at 11:00 a.m to 3:00
	T 100 T 10		hours)	p.m
о.	Institute of Postgraduate	1	half day (3 to 4	Start at 11:00 a.m to 3:00
	Studies (IGS) JPPHB	1	hours) half day (3 to 4	p.m Start at 11:00 a.m to 3:00
p.	ЈРРПВ	1	hours)	
~	Centre for Foundation Studies	2	half day (3 to 4	p.m Start at 11:00 a.m to 3:00
q.	in Science			
-	Perdana Siswa Complex	1	hours) half day (3 to 4	p.m Start at 11:00 a.m to 3:00
r.	Ferdana Siswa Comprex		hours)	
	Great Hall of Chancellery	1	half day (3 to 4	p.m Start at 11:00 a.m to 3:00
S.	Great Hall of Chancellery		hours)	p.m
t.	Exam Hall	1	half day (3 to 4	Start at 11:00 a.m to 3:00
L.	сланн паш		hours)	
	Herbarium	1	halfday (3 to 4	p.m Start at 11:00 a.m to 3:00
u.	licioalium	'	hours)	
μ			Inours)	p.m



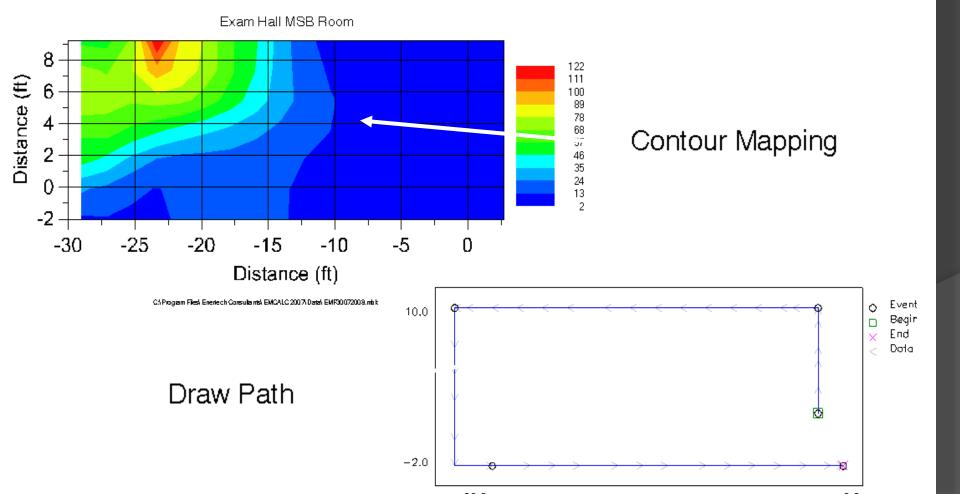
C:\Program Files\Enertech Consultants\EMCALC 2007\Data\EMF30072008.mbk

Producing Leaders Since 1905

TABLEI



<u>Results of magnetic exposure in high rise</u> <u>building</u>



Measurement Results of S/s in UM Faculties


Facu			Electrical room	Above 50 uT or 500 mG
Facu	Faculty of Engineering & Built Environment		Tx and switchgear room:	115 uT or 1150 mG
Envi			S/s Kej. Lama	
			MSB room:	80 uT or 800mG
			S/s Kej Lama	
			MSB room:	65 uT or 650mG
			S/sFak.Kej.Kimia	
Facu	Faculty of Medicine		Tx room A: S/s Medic 4	135 uT or 1350 mG
			Tx room B:	98 uT or 980 mG
			S/s Medic 4	98 GI GI 980 MC
		1	Tx room A:	90 uT or 900 mG
			S/s Medic 5 (Pharmacy)	
			Switchgear room	80 uT or 800 mG
			S/s Medic 4	
Facu	1 ty of Sciences		Switchgear room:	73 uT or 730 mG
	2		S/s N ew Geology	
anifin	optio/o requite will		MSB room:	70 uT or 700 mG
grinci	ant s/s results will _		S/s Biochemistry	
Junda	prache for Othr	. !	Tx A and Switchgear room:	105 uT or 1050 mG
e unae	ergone for 24hr		S/s Main Library	
neasurements			Tx room:	90 uT or 900 mG
			S/sFac. Of Education	
			MSB room B:	85 uT or 850 mG
			S/s Main Library	R
			Tx room:	75 uT or 750 mG
			S/sFac. Of Art & Social Science Tx room A: S/sExam Hall	200 uT or 2000 mG
Total of 16 S/s are above than			Tx room B: S/sExamHall	140 uT or 1400 mG
i olui oi	10 0/0 0/0 00000 01001		Tx room B: S/s KPS	130 uT or 1300 mG
IOUT or	100mG		Switchgear room B:	110 uT or 1100 mG
	Tuunia		S/s P.Asasi Sains	
			Switchgear room B:	90 uT or 900 mG
			S/sExam Hall	
			MSB room B: S/s KPS	80 uT or 800 mG
		1	Switchgear & Tx room B:	75 uT or 750 mG
			S/s Canseleri	
			Tx room A: S/s API	145 uT or 1450 mG
			Switchgear room: S/s API	87 uT or 870 mG
			Tx room B: S/s API	85 uT or 850 mG
			Tx_room:S/sFsktm	68 uT or 680 mG
			Tx room: S/s Language & Linguistics	58 uT or 580 mG
		- 🔸	Switchgear room: Faktm	55 uT or 550 mG

<u>(B.) Magnetic field exposure at high</u> <u>rise buildings</u>

- To determine the levels of magnetic exposure from built-in substations at 15th floors of office building.
- The criteria for EMF investigations are:
 - a.> Electromagnetic Interference
 - b.> Built-In substation
 - c.> Transformer specifications



<u>Cast Resin Transformer found in high rise</u> <u>building (Built-In substation)</u>



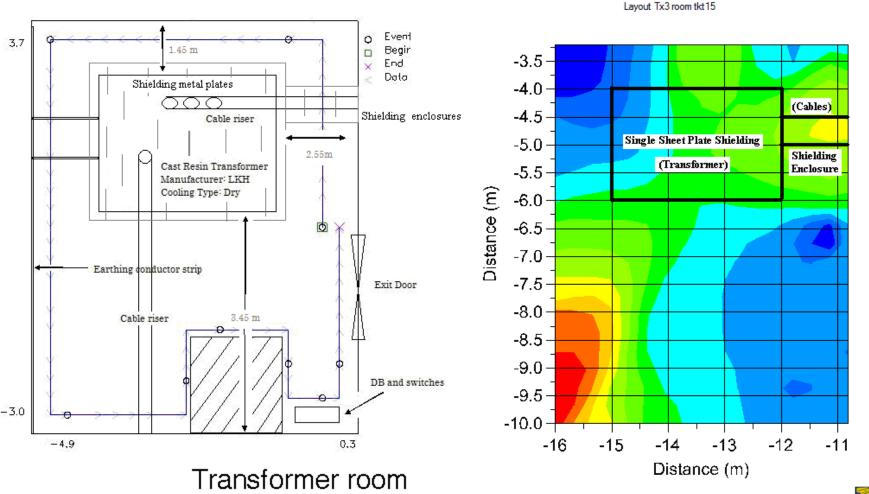




- It is Dry Insulation Type Tx
- Used as indoor building substations in modern high rise buildings and commercial complexes



<u>ELF Measurements in High Rise</u> <u>Buildings S/s (at 15th Floors)</u>

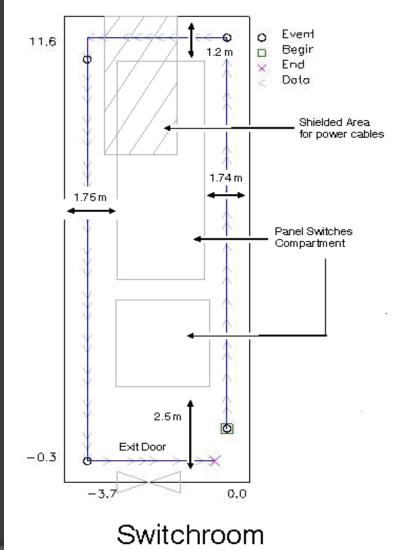


15.1 14.0 12.8 11.6 10.4 9.2 8.0 6.8 5.7 4.5

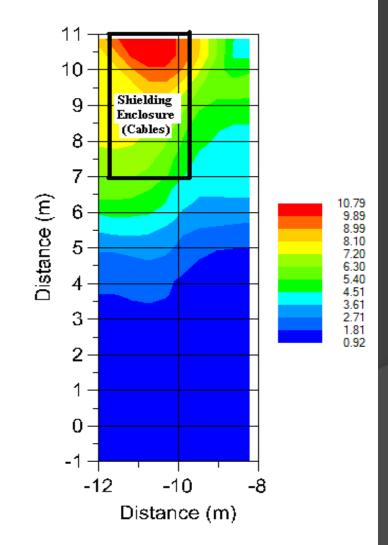
3.3

21

ELF Measurements in High Rise Building S/s (at 15th Floors)



Lavout LV switchroom tkt15



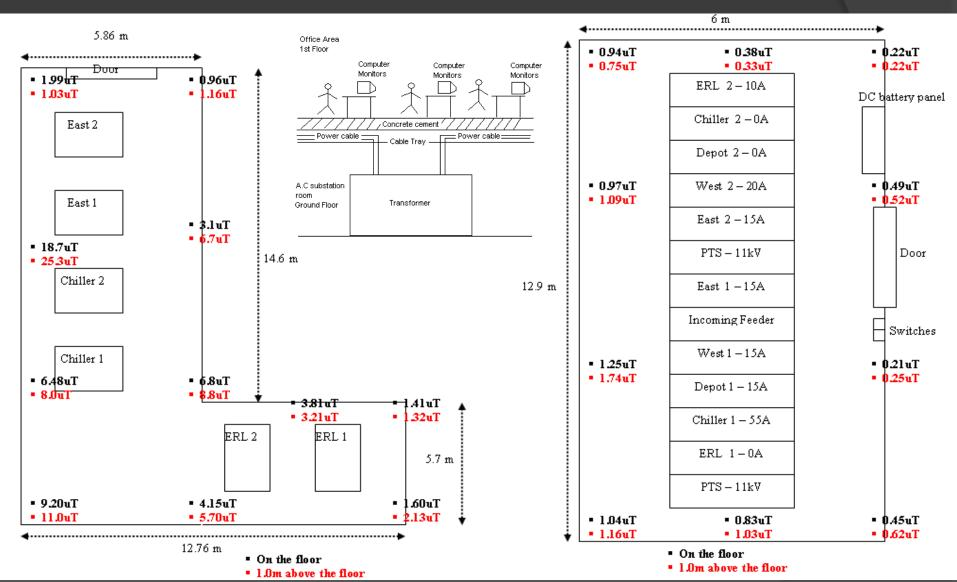
<u>(C.) Magnetic field exposure at</u> <u>Commercial Complex Buildings</u>

- To determine the levels of magnetic exposure from built-in substations at the operation counter of train office building.
- The criteria for EMF investigations are:
 - a.> Electromagnetic Interference
 - b.> Built-In substation
 - c.> Transformer specifications



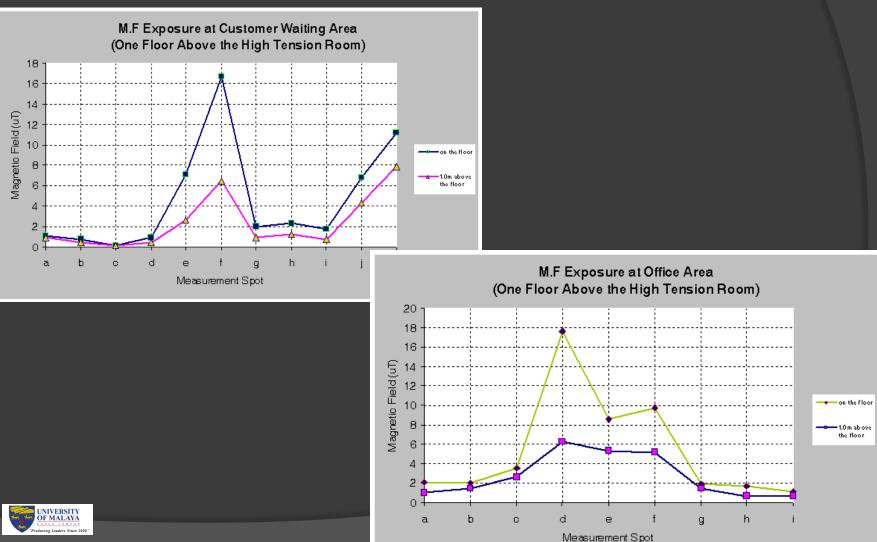
ELF Measurements in Commercial Complex Built-In

<u>Substn</u>



ELF Results in Commercial Complex

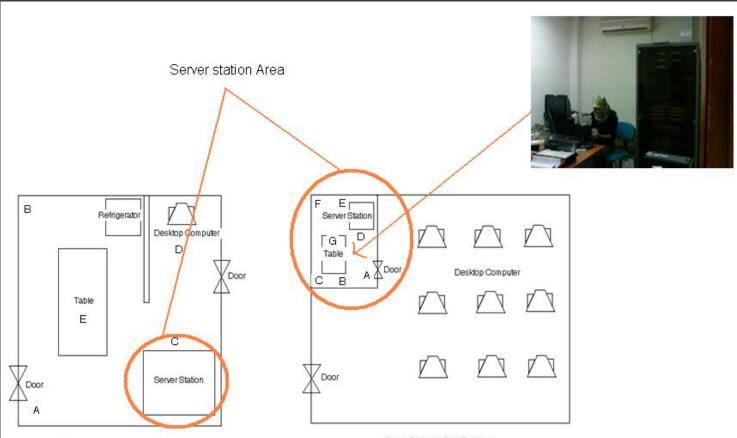
<u>S/s</u>



(D.) Magnetic Exposure from Computer Main-Server Station at Faculty of Dentistry, U.M

- To determine high emission EMF fields from the source of computer main server station which was allocated in the existing postgraduate study room level 2 of the Dental faculty Hospital Building and the computer laboratory at the Balai Ungku Aziz Building.
- The criteria of measurements are: a.> Safety level of magnetic field b.> Server devices specifications

Measurement Layouts

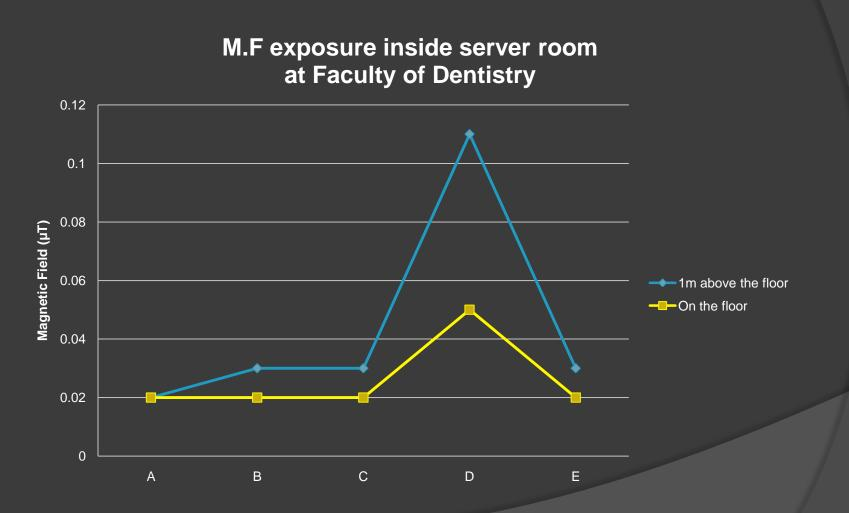


Server Station in Hospital Building

Server Station in BUA Building

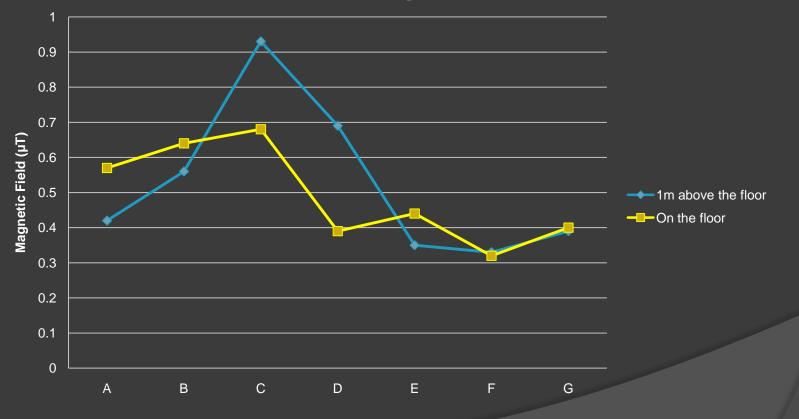


Magnetic Exposure Result Using Spot Measurements

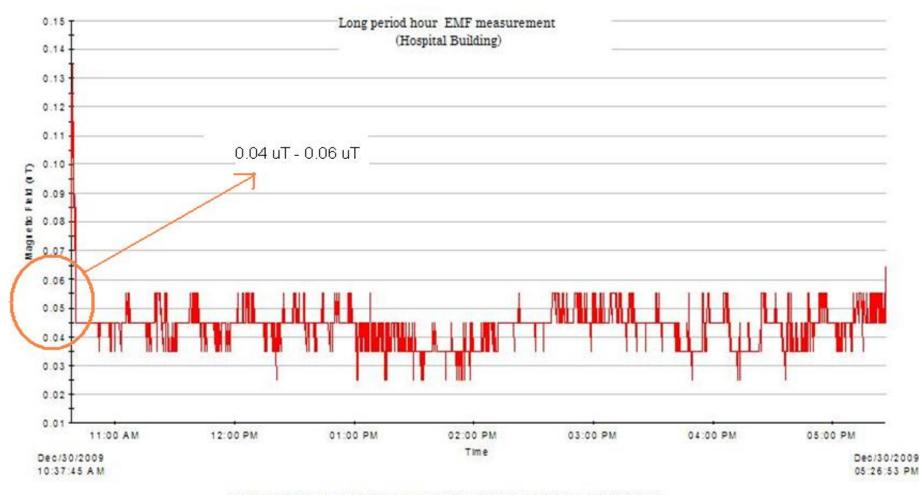


<u>Magnetic Exposure Result Using</u> <u>Spot Measurements</u>

M.F exposure inside server room at Balai Ungku Aziz

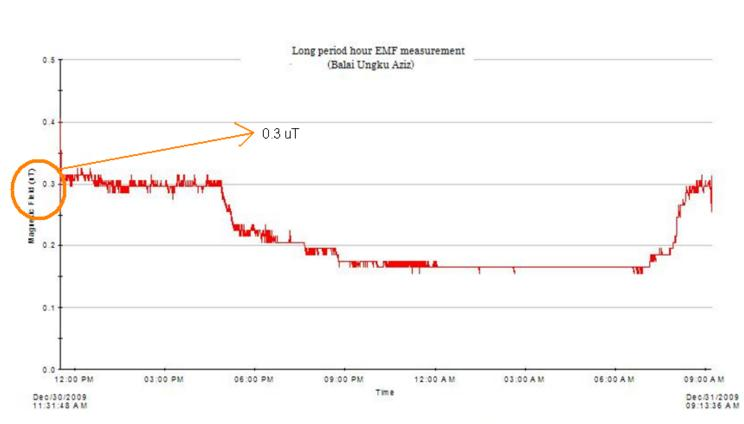


<u>Magnetic Exposure With 24 hour</u> <u>Measurement</u>



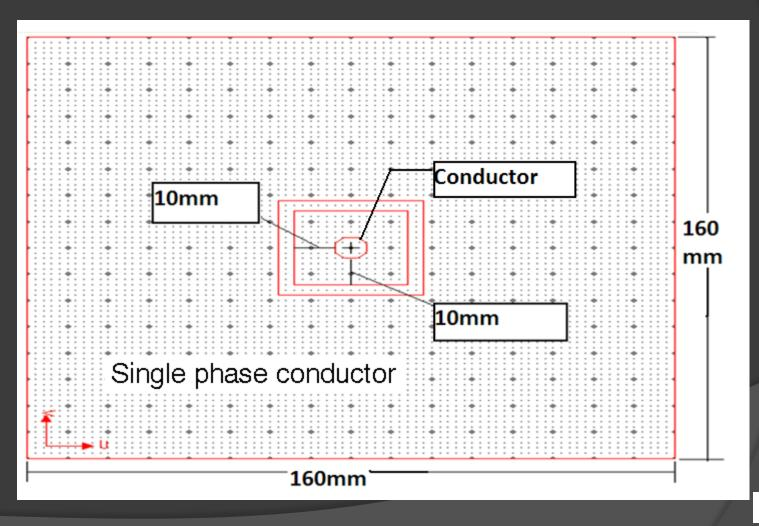
C:\Program Files\Enertech Consultants\EMCALC 2007\Data\fac dental-301209.mbk

<u>Magnetic Exposure With 24 hour</u> <u>Measurement</u>



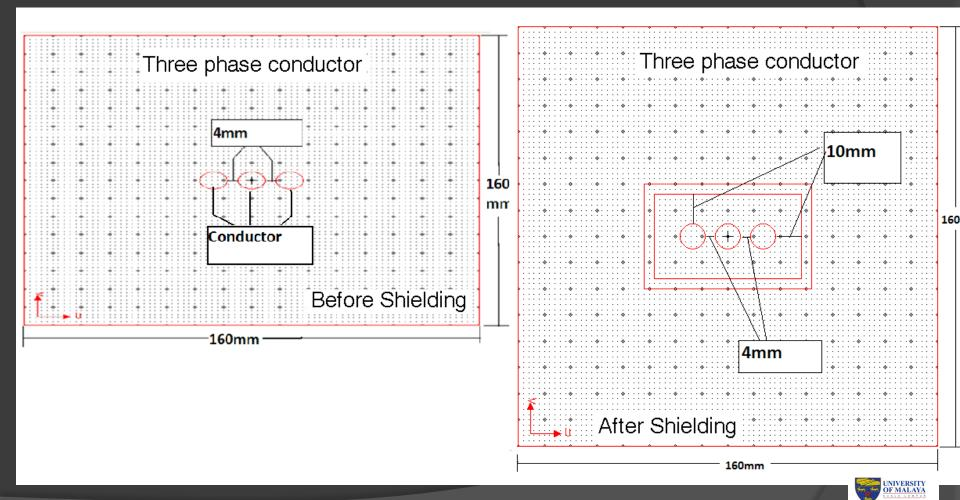
C:\Program Files\Enertech Consultants\EMCALC 2007\Data\B.ungku aziz311209.mbk

<u>Modeling & Simulation using</u> Finite Element Analysis Software



UNIVERSITY OF MALAYA Producing Leaders Since 1903

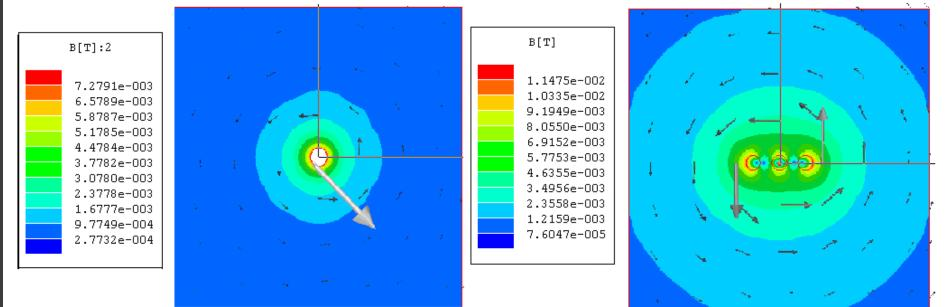
<u>Modeling & Simulation using</u> Finite Element Analysis Software



24



<u>Modeling & Simulation using Finite</u> Element Analvsis Software



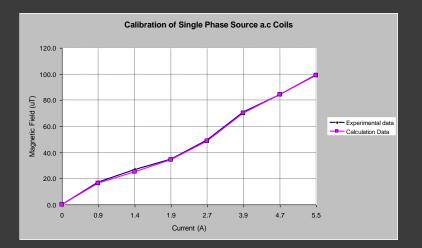
Single Phase Conductor B Flux Direction

Three Phase Conductor B Flux Direction





Design & development of lab. scale model



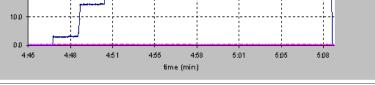




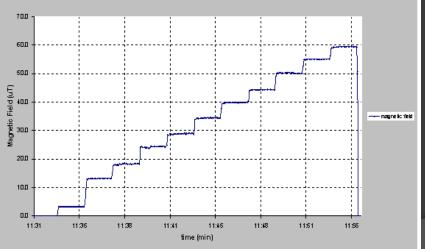
ja j

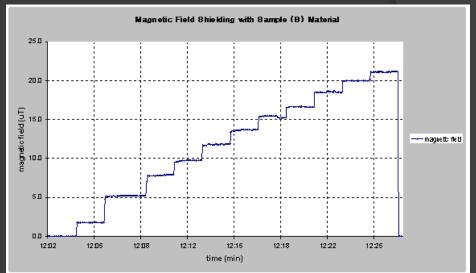
Preliminary of Shielding Experimental Results

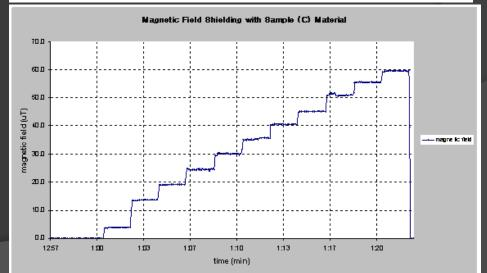
Background reading (Without Shielding Material) 70 D 60.0 50.0 ld (UT) 40.0 — magnetic field (IT) 30.0 20.0 10.0



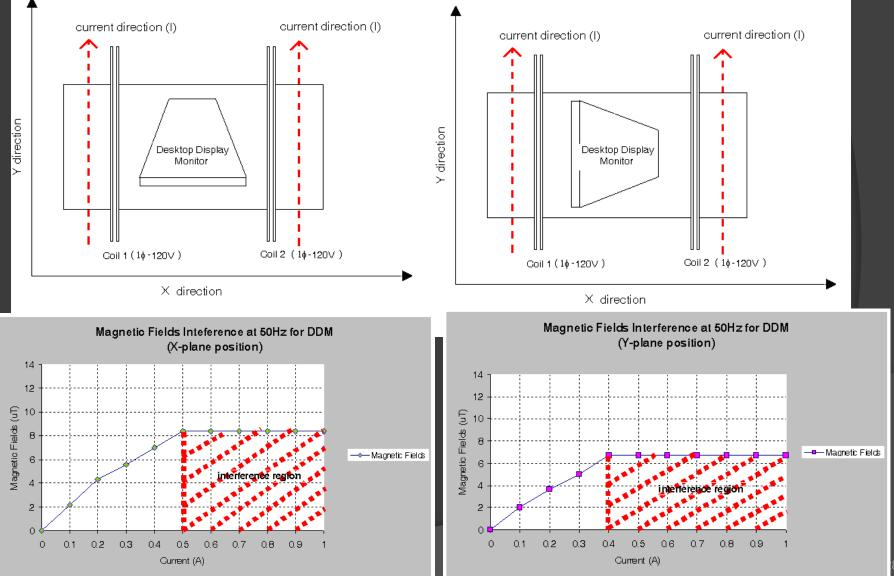
Magnetic Field Shielding with Sample (A) Material







Preliminary of Interference Experimental Results



STUDY OF ELECTROMAGNETIC FIELD (EMF) ON THE HUMAN MUSCLE ACTIVITY: A PRELIMINARY STUDY

During the 20th century, environmental exposure to man-made electromagnetic fields has been steadily increasing as growing electricity demand, ever-advancing technologies and changes in social behaviour have created more and more artificial sources. Everyone is exposed to a complex mix of weak electric and magnetic fields, both at home and at work, from the generation and transmission of electricity, domestic appliances and industrial equipment, to telecommunications and broadcasting. This study is focusing on computer simulation of electromagnetic fields in the human body. A new code was implemented allowing for the use of the HUGO model of the human body, a computer data set based on the Visible Human Data Set, produced by the National Library of Medicine, Maryland, in connection with the orientation data set for muscle fibers in the human body. Based on that simulation, the result obtained is compared to Electromyography (EMG) techniques.



Typical electric field strengths measured near household appliances (at a distance of 30 cm)

Electric appliance	Electric field strength (V/m)
Stereo receiver	180
Iron	120
Refrigerator	120
Mixer	100
Toaster	80
Hair dryer	80
Colour TV	60
Coffee machine	60
Vacuum cleaner	50
Electric oven	8
Light bulb	5
Guideline limit value	5000



Typical magnetic field strength of household appliances at various distances.

Electric appliance	3 cm distance (μT)	30 cm distance (µT)	1 m distance (μT)
Hair dryer	6 – 2000	0.01 – 7	0.01 – 0.03
Electric shaver	15 – 1500	0.08 – 9	0.01 – 0.03
Vacuum cleaner	200 – 800	2 – 20	0.13 – 2
Fluorescent light	40 - 400	0.5 – 2	0.02 – 0.25
Microwave oven	73 – 200	4 – 8	0.25 – 0.6
Portable radio	16 – 56	1	< 0.01
Electric oven	1 – 50	0.15 – 0.5	0.01 – 0.04
Washing machine	0.8 – 50	0.15 – 3	0.01 – 0.15
Iron	8 – 30	0.12 – 0.3	0.01 – 0.03
Dishwasher	3.5 – 20	0.6 – 3	0.07 – 0.3
Computer	0.5 – 30	< 0.01	
Refrigerator	0.5 – 1.7	0.01 – 0.25	<0.01
Colour TV	2.5 - 50	0.04 – 2	0.01 – 0.15

With most household appliances the magnetic field strength at a distance of 30 cm is well below the guideline limit for the general public of 100 μ T.

Measurement of Electromagnetic (EMF) Exposure in Engineering Teaching Laboratories in the University of Malaya, Malaysia

- Concerns exist over the possibility that exposure to electric and magnetic fields (EMF) of extremely low frequency (ELF) of electrical appliances in laboratories may present a health hazard to researcher and student in the higher learning institution.
- This research aims at evaluating the EMF produced by the electrical appliances particularly used in higher education engineering laboratories.

EMF in Teaching Lab

- Measurements were carried out in three different laboratories. The spot measurement was chosen as it offers a standardized protocol for measuring magnetic fields in laboratory over a short time period because it involves the measurement of actual levels and has an ability to capture exposure from sources such as appliances and home wiring.
- The measurement was taken around the source identified and 0.6m away from the source in order to analyze the spatial distributions of magnetic fields for different distances from the source.

EMF in Teaching Lab

- Assessment was also conducted at different time during the day. The time chosen based on the normal working hour in Malaysia. Typical measurements on various sources and at varying distances indicate that the intensity of EMF exposure depends on the distance from the source and the time of the day.
- Types and the layout of various sources, as well as the laboratory dimensions are factors that need to be considered in evaluating, monitoring and minimizing EMF exposure in laboratories.

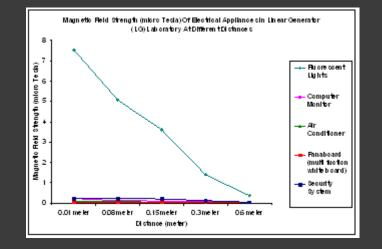


Typical field strength of laboratory equipments that available in EM laboratory.

Electrical	Spot Measurement (µT)					
Appliances	0.01m	0.30m	0.60m			
Fluorescent lights	7.74	1.37	0.49			
Computer Monitor	1.02	0.15	0.11			
Air Conditioner	0.61	0.12	0.05			
Function Generator	2.15	0.21	0.05			
DC Power Supply	4.81	0.17	0.03			
Teslameter	0.49	0.11	0.03			
Gunn Power Supply	0.22	0.03	0.02			
Digital Oscilloscope	5.13	0.22	0.06			
Process Control System(PCR)	25.70	1.83	1.21			
Digital Multimeter	14.90	8.00	3.75			
Frequency Counter	2.72	0.26	0.08			
Printer	0.15	0.02	0.01			



Variation of magnetic field strength with time in Linear Generator Laboratory



References



- N.A Rahman, W.N.L Mahadi, "Magnetic Field Exposure Assessment of Electric Power Substation in High Rise Building, Journal of Applied Science 2011, Article No. 23588-JAS-ANSI
- N.A Rahman, W.N.L Mahadi, N.Ali" Measurement and Evaluation on the extremely Low Frequency(ELF) Shielding Materials Using Recycle Local Steel Mill By-Product in Malaysia" Journal of Electrical and Electronics Engineering, (ISSN 1844-6035, Vol.3 No.1 2010, pp 7-12).
- N.A Rahman, W.N.L Mahadi, "Simulation Approach in Evaluating the Electromagnetic Fields from the New Lines of Extra High Voltage(EHV) Circuits Near Residential Area in Malaysia", European Journal of scientific Research, (ISSN: 1450216X, Vol.40 No.2 2010, pp.189-198).
- W.N.L Mahadi, N.M.Ali, Q.Pei wan, "Evaluation of RF-EMF Exposure Pattern on Selected Communication Towers in Malaysia", IEEE International conference on Semiconductor Electronics(IEEE-ICSE 2010), Melaka, Malaysia June 28-30, 2010.
- M.S.F Mansor, W.A.B. Wan Abas, W.N.L Wan Mahadi, "Study of Electromagnetic Field radiation on Human Muscle Activity", Brazilian Journal of Biomedical Engineering(ISSN 1517-3151), 2009
- N.A. Rahman, W.N.L Mahadi," Electromagnetic Fields Management on Ageing Electric Substation: A Study Case in University Malaya", International Engineering Convention 2009 (IntEC), 11-15 May, Damascus, Syria.
- R.Tukimin, W.N.L Mahadi, "Public Awareness on Electromagnetic Field(EMF) in Malaysia", International Engineering Convention 2009 (IntEC), 16-18 May, Madinah, Saudi Arabia.
- N.A.Rahman, <u>W.N.L Mahadi</u>, "Current Efforts and Approach on Mitigating the EMF Safety issues in Malaysia", 2nd international Power Engineering and Optimization Conference(PEOCO2008), Shah Alam, Malaysia, 4-5 June 2008.

References



- N.A.Rahman, <u>W.N.L Mahadi</u>, "Current Efforts and Approach on Mitigating the EMF Safety issues in Malaysia", 2nd international Power Engineering and Optimization Conference(PEOCO2008), Shah Alam, Malaysia, 4-5 June 2008.
- N.A.Rahman, <u>W.N.L Mahadi</u>, "Preliminary investigation on experimental Analysis to Determine Effective Shielding Materials for Extremely Low Frequency Applications", 2nd International Conference on Functional Materials and Devices 2008(ICFMD-2008), 16-19 June 2008, Kuala Lumpur, Malaysia.
- M.S.F.Mansor, W.A.B.Wan Abbas, <u>W.N.L.Wan Mahadi</u>, " Study of Electromagnetic Field(EMF) on the Human Muscle Activity: A Preliminary Study", 4th Kuala Lumpur International Conference on Biomedical Engineering(Biomed2008), 26-28 June 2008, Kuala Lumpur, Malaysia.
- W.N.L Mahadi, N.A Mohd Rashid, "Measurement of Electromagnetic (EMF) Exposure in Engineering Teaching Laboratories in the University of Malaya, Malaysia", *International EMF Conference 2007*, Kuala Lumpur, Malaysia, 4-6 June 2007.
- W.N.L Mahadi, N.A Rashid, N. Md Ali, N. Soin, S.Z. Md Dawal, "Evaluation of EMF Exposure in Engineering Teaching Laboratories: A Review", 3rd Kuala Lumpur International Conference on Biomedical Engineering", p.81-83, Malaysia 11-14 December 2006.
- S.R. Azzuhri, <u>W.N.L. Mahadi</u>, "Power transmission Line Magnetic Fields: A Survey on 120 kV Overhead Power Transmission Lines in Malaysia", IEEE TENCON 2004, p.421-424, Chiang Mai, Thailand, 21-24 November 2004.



THANK YOU